


Approved by AICTE, New Delhi Affiliated to Anna University
















# DEPARTMENT OF COMPUTER SCIENCE & ENGINEERING

REGULATIONS 2020

Academic Year 2020-21 onwards

**AUTONOMOUS** 

**CURRICULUM AND** 

**SYLLABUS SEMESTERS** 

#### SRI SAIRAM ENGINEERING COLLEGE



#### VISION

To emerge as a "Centre of excellence " offering Technical Education and Research opportunities of very high standards to students, develop the total personality of the individual and instil high levels of discipline and strive to set global standards, making our students technologically superior and ethically stronger, who in turn shall contribute to the advancement of society and humankind.



#### MISSION

We dedicate and commit ourselves to achieve, sustain and foster unmatched excellence in Technical Education. To this end, we will pursue continuous development of infra-structure and enhance state-of-the-art equipment to provide our students a technologically up-to date and intellectually inspiring environment of learning, research, creativity, innovation and professional activity and inculcate in them ethical and moral values.



#### **QUALITY POLICY**

We at Sri Sai Ram Engineering College are committed to build a better Nation through Quality Education with team spirit. Our students are enabled to excel in all values of Life and become Good Citizens. We continually improve the System, Infrastructure and Service to satisfy the Students, Parents, Industry and Society.

#### **DEPARTMENT OF COMPUTER SCIENCE & ENGINEERING**



#### **O** VISION

To excel in the field of Computer Science and contribute to the research, shaping Technical professionals to outshine as entrepreneurs and enable the students to serve as a valuable resource for industry and society.



#### **MISSION**

Department of Computer Science & Engineering, Sri Sairam Engineering College is committed to

- M1 To provide good infrastructure and teaching learning ambience
- M2 To instil in the students to pursue careers in industry, academic, research through lifelong learning and encourage entrepreneurship skills among students.
- M3 To facilitate the development of academia-industry collaboration programs to meet the changing needs of society.
- M4 To provide mentoring to the students in order to excel in their chosen field.

# AUTONOMOUS CURRICULA AND SYLLABI Regulations 2020

# **SEMESTER I**

S.	COURSE	COURSE TITLE	WEE	к нос	JRS	TOTAL	CREDITS
NO	CODE	COURSE TITLE	L	T	Р	HOURS	ORLEGITO
		THEORY					
1	20BSMA101	Engineering Mathematics-I	3	1	0	4	4
2	20HSEN101	Technical English-I	3	0	0	3	3
3	20BSPH101	Engineering Physics	3	0	0	3	3
4	20BSCY101	Engineering Chemistry	3	0	0	3	3
5	20ESCS101	Problem Solving and Programming in C	3	0	0	3	3
6	20ESGE101	Engineering Graphics	1	2	0	3	3
		PRACTICALS					
7	20BSPL101	Physics and Chemistry Laboratory	0	0	3	3	1.5
8	20ESPL101	Programming in C Laboratory	0	0	3	3	1.5
		VALUE ADDITIONS - I					
9	20TPHS101	Skill Enhancement	0	0	2	2	1
10	20HSMG101	Personal Values	2	0	0	2	0
		29	23				

# **SEMESTER II**

S.	COURSE	COURSE TITLE	WEE	к нос	JRS	TOTAL CONTACT	CREDITS
NO	CODE	COURSE TITLE	L	Т	Р	HOURS	CKLDIIS
		THEORY					
1	20BSMA204	Discrete Structures	3	1	0	4	4
2	20HSEN201	Technical English – II	3	0	0	3	3
3	20BSPH203	Physics for Information Science	3	0	0	3	3
4	20BSCY201	Environmental Science and Engineering	3	0	0	3	3
5	20ESIT202	Python Programming	3	0	0	3	3
6	20ESIT203	Digital Principles and System Design	2	1	0	3	3
		PRACTICALS					
7	20ESPL201	Python Programming Laboratory	0	0	3	3	1.5
8	20ESPL202	Digital Laboratory	0	0	3	3	1.5
9	20ESGE201	Engineering Practices Laboratory	0	0	3	3	1.5
		VALUE ADDITIONS - II					
10	20TPHS201	Skill Enhancement	0	0	2	2	1
11	11 20HSMG201 Interpersonal Values 2					2	0
		33	24.5				

# SEMESTER III

S.	COURSE	COURSE TITLE	WEE	к нос	JRS	TOTAL CONTACT	CREDITS
NO	CODE	COURSE TITLE	L	T	Р	HOURS	OKEDITO
		THEORY					
1	20BSMA304	Statistics and Linear Algebra	3	1	0	4	4
2	20CSPC301	Object Oriented Programming	2	1	0	3	3
3	20ESEC301	Communication Engineering	3	0	0	3	3
4	20ITPC301	Data Structures	3	0	0	3	3
5	20ITPC303	Computer Organization and Architecture	3	0	0	3	3
		PRACTICALS					
6	20ITPL301	Data Structures Laboratory	0	0	3	3	1.5
7	20CSPL301	Object Oriented Programming Laboratory	0	0	3	3	1.5
8	20CSTE301	Live-in-Lab - I	0	0	2	2	1
		VALUE ADDITIONS - III					
9	20CSTP301	Skill Enhancement	0	0	2	2	1
10	20MGMC301	Constitution of India	2	0	0	2	0
		TOTAL	28	21			

# **SEMESTER IV**

S.	COURSE	COURSE TITLE	WEE	к нос	JRS	TOTAL	CREDITS				
NO	CODE	COURSE TITLE	L	T	Р	HOURS	OKEDITO				
		THEORY									
1	20BSMA402	Probability and Queuing Theory	3	1	0	4	4				
2	20CSPW401	Computer Networks (With Laboratory)	3	0	2	5	4				
3	20CSPC401	Operating Systems	3	0	0	3	3				
4	20CSPC402	Database Management Systems	3	0	0	3	3				
5	20CSPC403	Object Oriented Software Engineering	3	0	0	3	3				
6	20ITPC401	Design and Analysis of Algorithms	2	1	0	3	3				
		PRACTICALS									
7	20CSPL401	Operating Systems Laboratory	0	0	3	3	1.5				
8	20CSPL402	Database Management Systems Laboratory	0	0	3	3	1.5				
9	20CSTE401	Live-in-Lab - II	0	0	2	2	1				
	VALUE ADDITIONS - IV										
10	20CSTP401	Skill Enhancement	0	0	2	2	1				
		31	25								

# **SEMESTER V**

S.	COURSE	COURSE TITLE	WEE	к нос	JRS	TOTAL	CREDITS
NO	CODE	COURSE TITLE	L	Т	Р	HOURS	CKEDITS
		THEORY					
1	20CSPC501	Internet Programming	3	0	0	3	3
2	20CSPC502	Theory of Computation	2	1	0	3	3
3	20ESEC502	Microprocessors and Microcontrollers	3	0	0	3	3
4	20CSPC503	Mobile Computing	3	0	0	3	3
5	20XXELXXX	Professional Elective – I	3	0	0	3	3
6	20XXOEXXX	Open Elective - I	3	0	0	3	3
		PRACTICALS					
7	20CSPL501	Internet Programming Laboratory	0	0	4	4	2
8	20ESPL501	Microprocessors & Microcontrollers Laboratory	0	0	3	3	1.5
9	20CSTE501	Live in Lab - III	0	0	4	4	2
		VALUE ADDITIONS - V			•		
10	20CSTP501	Skill Enhancement	0	0	2	2	1
		TOTAL				31	24.5

# **SEMESTER VI**

S.	COURSE	COURSE TITLE	WEE	EK HOURS		TOTAL CONTACT	CREDITS				
NO	CODE	COURSE TITLE	L	T	Р	HOURS	OKEDITO				
		THEORY									
1	20CSPC601	Artificial Intelligence	3	0	0	3	3				
2	20CSPC602	Compiler Design	3	0	0	3	3				
3	20CSPC603	Cloud Computing	3	0	0	3	3				
4	20XXELXXX	Professional Elective – II	3	0	0	3	3				
5	20HSMG601	Principles of Engineering Management	3	0	0	3	3				
		PRACTICALS									
6	20CSPL601	Artificial Intelligence Laboratory	0	0	3	3	1.5				
7	20CSPL602	Cloud Computing Laboratory	0	0	3	3	1.5				
8	20HSPL501	Communication and Soft Skills Laboratory	0	0	2	2	1				
9	20CSPJ601	Innovative Design Project	0	0	2	2	1				
	VALUE ADDITIONS - VI										
10	20CSTP601	Skill Enhancement	0	0	2	2	1				
		27	21								

# **SEMESTER VII**

S.	COURSE	COURSE TITLE	WEE	к нос	JRS	TOTAL	CREDITS			
NO	CODE	COURSE TITLE	L	T	Р	HOURS	OKEDITO			
		THEORY								
1	20CSPC701	Big Data Analytics	3	0	0	3	3			
2	20CSPC702	Machine Learning Techniques	3	0	0	3	3			
3	20ITPC701	Cryptography and Network Security	3	0	0	3	3			
4	20XXELXXX	Professional Elective -III	3	0	0	3	3			
5	20XXOEXXX	Open Elective – II	3	0	0	3	3			
		PRACTICALS								
6	20CSPL701	Big Data Analytics Laboratory	0	0	3	3	1.5			
7	20ITPL701	Cryptography & Network Security Laboratory	0	0	3	3	1.5			
8	20CSPJ701	Project Phase - I	0	0	4	4	2			
	VALUE ADDITIONS - VII									
10	10         20CSTP701         Skill Enhancement         0         0         2						1			
	TOTAL						21			

# **SEMESTER VIII**

S.	COURSE	COURSE TITLE	WEEK HOURS	IRS	TOTAL	CREDITS				
NO	CODE	COOKE THEE		T	Р	HOURS				
	THEORY									
1	20XXELXXX	Professional Elective - IV	0	3	3					
		PRACTICAL								
2	20CSPJ801	Project Phase - II	0	0	8	8	4			
		11	7							

# **CREDIT DISTRIBUTION**

Category	BS	ES	HS	EL	PC+PL	PW	OE	TE	PJ	TP	IS	МС	TOTAL
Credit	29.5	25.5	10	12	62	04	06	04	7	7	3	Υ	170
Percentage	17.4	15.0	5.9	7.1	36.5	2.4	3.5	2.4	4.1	4.1	1.8	-	

\*IS-Internship

# PROFESSIONAL ELECTIVES - I

S.	COURSE	COURSE TITLE	WEE	к нос	JRS	TOTAL CONTACT	anenit.	
NO	CODE	COURSE TITLE	L	Т	Р	HOURS	CREDIT	STREAM
1.	20CSEL501	Data Warehousing and Data Mining	3	0	0	3	3	Artificial Intelligence
2.	20CSEL502	Cyber Forensics	3	0	0	3	3	Cloud Computing & Security
3.	20CSEL503	Distributed Systems	3	0	0	3	3	Cloud Computing & Security
4.	20CSEL504	Foundation of Data Science	3	0	0	3	3	Data Science
5.	20CSEL505	NoSQL Database	3	0	0	3	3	Data Science
6.	20ITEL601	Software Testing	3	0	0	3	3	Software Engg. & Computing
7.	20ITEL706	Computer Graphics and Multimedia	3	0	0	3	3	Software Engg. & Computing
8.	20ITEL702	Wireless Ad Hoc and Sensor Networks	3	0	0	3	3	Internet of Things
9.	20ITEL804	Digital Image Processing	3	0	0	3	3	Artificial Intelligence
10.	20ITEL709	Internet of Things	3	0	0	3	3	Internet of Things
11.	20MGEL501	Intellectual Property Rights	3	0	0	3	3	Management

# **PROFESSIONAL ELECTIVES - II**

S.	COURSE	COURSE TITLE	WEE	K HOL	IRS	TOTAL	CREDIT	STREAM
NO	CODE	COURSETTILE	L	Т	Р	HOURS	CREDIT	STREAM
1	20CSEL601	Software Project Management	3	0	0	3	3	Software Engg. & Computing
2	20CSEL602	Digital Forensics	3	0	0	3	3	Cloud Computing & Security
3	20CSEL603	Virtualization Technologies	3	0	0	3	3	Cloud Computing & Security
4	20CSEL604	Bio Informatics	3	0	0	3	3	Data Science
5	20CSEL605	Predictive Modeling	3	0	0	3	3	Data Science
6	20CSEL606	IoT Architecture, Network & Security	3	0	0	3	3	Internet of Things
7	20CSEL607	Agile Methodologies	3	0	0	3	3	Software Engg. & Computing
8	20ITEL607	Embedded Systems	3	0	0	3	3	Internet of Things
9	20CSEL608	Soft Computing	3	0	0	3	3	Artificial Intelligence
10	20ITEL806	Pattern Recognition Techniques	3	0	0	3	3	Artificial Intelligence
11.	20MGEL601	Total Quality Management	3	0	0	3	3	Management

# **PROFESSIONAL ELECTIVES - III**

S.	COURSE	COURSE TITLE	WEE	к нос	JRS	TOTAL CONTACT	CDEDIT	OTDEAN.
NO	CODE	COURSE TITLE	L	Т	Р	HOURS	CREDIT	STREAM
1.	20CSEL701	Social Network Analysis	3	0	0	3	3	Data Science
2.	20CSEL702	Software Defined Networks	3	0	0	3	3	Cloud Computing & Security
3.	20CSEL703	Information Retrieval Techniques	3	0	0	3	3	Artificial Intelligence
4.	20CSEL704	Natural Language Processing	3	0	0	3	3	Artificial Intelligence
5.	20CSEL705	Ethical Hacking	3	0	0	3	3	Cloud Computing & Security
6.	20CSEL706	Multi-core Architectures and Programming	3	0	0	3	3	Internet of Things
7.	20CSEL707	Web Analytics	3	0	0	3	3	Data Science
8.	20CSEL708	IT Security Compliance and Forensics	3	0	0	3	3	Software Engg. & Computing
9.	20MEPC702	Robotics and Applications	3	0	0	3	3	Internet of Things
10.	20ITEL803	Intrusion Detection Systems	3	0	0	3	3	Software Engg. & Computing
11.	20MGEL701	Foundation Skills in Integrated Product Development	3	0	0	3	3	Management

# **PROFESSIONAL ELECTIVES - IV**

S.	COURSE	COURSE TITLE	WEE	к нос	IRS	TOTAL CONTACT	CDEDIT	OTDEAM
NO	CODE	COURSE TITLE	L	Т	Р	HOURS	CREDIT	STREAM
1	20CSEL801	Green Computing	3	0	0	3	3	Cloud Computing & Security
2	20CSEL802	Deep Learning Principles & Practices	3	0	0	3	3	Data Science
3	20CSEL803	Block Chain and Crypto Currency Technologies	3	0	0	3	3	Cloud Computing & Security
4	20CSEL804	Software Quality Assurance	3	0	0	3	3	Software Engg. & Computing
5	20CSEL805	Speech Processing	3	0	0	3	3	Artificial Intelligence
6	20CSEL806	Cognitive Science	3	0	0	3	3	Software Engg. & Computing
7	20CSEL807	Computer Vision	3	0	0	3	3	Artificial Intelligence
8	20CSEL808	Scientific Visualization Techniques	3	0	0	3	3	Data Science
9	20CSEL809	Game Programming	3	0	0	3	3	Internet of Things
10	20ITEL802	Virtual & Augmented Reality	3	0	0	3	3	Internet of Things
11.	20HSMG801	Professional Ethics and Values	3	0	0	3	3	Management

## PROGRAM EDUCATIONAL OBJECTIVES (PEOs)

- **PEO1** To enable graduates to have sound knowledge in the core competency areas of Mathematics, Scientific and Engineering concepts to analyse and solve problems in the field of Computer Science and Engineering.
- **PEO 2** To empower graduates to excel in collaborative learning and the spirit of teamwork through multidisciplinary projects with current tools and technologies to meet Industrial and Societal needs.
- **PEO 3** To facilitate graduates to have the ability and attitude to acquire new skills and adapt to emerging technological changes.
- **PEO 4** To ensure graduates can pursue Higher Education, Research, as Entrepreneurs or have a successful career in Industry.

## **PROGRAM SPECIFIC OUTCOMES (PSOs)**

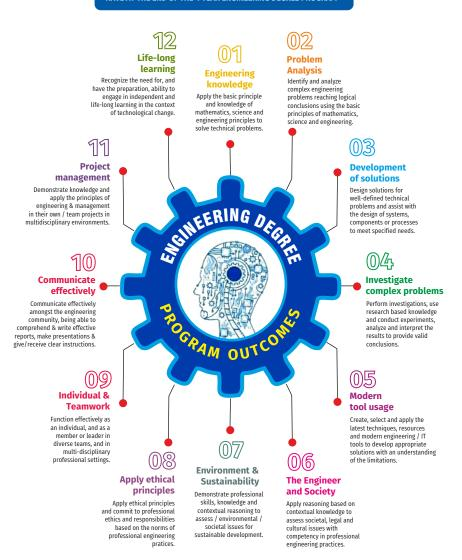
- **PSO1** The Computer Science and Engineering graduates are able to analyze, design, develop, test and apply management principles, mathematical foundations in the development of computational solutions, make them to expert in designing the computer software and hardware.
- **PSO 2** Develop their skills to solve problems in the broad area of programming concepts and appraise environmental and social issues with ethics and manage different projects in inter-disciplinary field.

# **COMPONENTS OF THE CURRICULUM (COC)**

Course Component	Curriculum Content (% of total number of credits of the program)	Total number of contact hours	Total Number of credits
Basic Sciences(BS)	17.4	31	29.5
Engineering Sciences(ES)	15.0	33	25.5
Humanities and Social Sciences (HS)	5.9	12	10
Professional Electives(EL)	7.1	12	12
Program Core+Program Lab (PC+PL)	36.5	76	62
Program theory with Lab (PW)	2.4	05	04
Open Electives (OE)	3.5	06	06
Talent Enhancement (TE)	2.4	08	04
Project (PJ)	4.1	14	07
Training & Placement (TP)	4.1	14	07
Internships/Seminars (IS)	1.8	-	03
Mandatory Courses (MC)	NA	06	NA
Total number of Credits		217	170

# PROGRAMME OUTCOMES(POs)

PROGRAM OUTCOME REPRESENTS THE KNOWLEDGE, SKILLS
AND ATTITUDES THAT THE STUDENTS WOULD BE EXPECTED TO
HAVE AT THE END OF THE 4 YEAR ENGINEERING DEGREE PROGRAM



# **SEMESTER - I**

20BSMA101	ENGINEERING MATHEMATICS-I	L	Т	Р	С
SDG NO. 4	ENGINEERING MATHEMATICS-I	3	1	0	4

#### **OBJECTIVES:**

The intent of the course is

- To understand and gain the knowledge of matrix algebra.
- To introduce the concepts of limits, continuity, derivatives and maxima and Minima
- To acquaint the concept of improper integrals and the properties of definite integrals.
- To provide understanding of double integration, triple integration and their application.
- To introduce the concept of sequence and series and impart the knowledge of Fourier series.

#### UNIT I MATRICES

12

Symmetric, skew symmetric and orthogonal matrices; Eigenvalues and Eigenvectors of a real matrix – Characteristic equation – Properties of Eigenvalues and Eigenvectors – Cayley-Hamilton theorem (excluding proof) – Diagonalization of a Quadratic form using orthogonal transformation - Nature of Quadratic forms.

#### UNIT II DIFFERENTIAL CALCULUS

12

Limits, continuity, Differentiation rules - Maxima and Minima of functions of one variable, partial derivatives (first and second order - basic problems), Taylor's series for functions of two variables, Jacobian, Maxima & Minima of functions of several variables, saddle points; Method of Lagrange multipliers.

#### UNIT III INTEGRAL CALCULUS

12

Evaluation of definite integrals - Techniques of Integration-Substitution rule - Integration by parts, Integration of rational functions by partial fraction, Integration of irrational functions. Applications of definite integrals to evaluate surface area of revolution and volume of revolution. Evaluation of improper integrals.

#### UNITIV MULTIPLE INTEGRALS

12

Double integrals – Change of order of integration – Double integrals in polar coordinates – Area enclosed by plane curves – Triple integrals – Volume of solids – Change of variables in double and triple integrals.

#### UNIT V SEQUENCES AND SERIES

12

Introduction to sequences and series – power series – Taylor's series – series for exponential, trigonometric, logarithmic, hyperbolic functions – Fourier series – Halfrange Sine and Cosine series – Parseval's theorem.

**TOTAL: 60 PERIODS** 

#### **TEXTBOOKS:**

- 1. James Stewart, "Calculus: Early Transcendentals", Cengage Learning, 7<sup>th</sup> Edition, New Delhi, 2015.
- 2. B. V. Ramana, "Higher Engineering Mathematics", Tata McGraw-Hill, New Delhi, 11<sup>th</sup> Reprint, 2010.

#### REFERENCES:

- 1. G.B. Thomas and R.L. Finney, "Calculus and Analytic Geometry", 9<sup>th</sup> Edition, Pearson, Reprint, 2002.
- 2. Erwin Kreyszig, "Advanced Engineering Mathematics", 9<sup>th</sup> Edition, John Wiley & Sons, 2006.
- 3. T. Veerarajan, "Engineering Mathematics for first year", Tata McGraw-Hill, New Delhi, 2008.
- 4. N.P. Bali and Manish Goyal, "A text-book of Engineering Mathematics", Laxmi Publications, Reprint, 2008.
- 5. B. S. Grewal, "Higher Engineering Mathematics", Khanna Publishers, New Delhi, 40<sup>th</sup> Edition, 2014.

#### WEB REFERENCES:

- 1. https://math.mit.edu/~gs/linearalgebra/ila0601.pdf
- 2. http://ocw.mit.edu/ans7870/18/18.013a/textbook/HTML/chapter30/
- 3. https://ocw.mit.edu/courses/mathematics/18-02sc-multivariable-calculus-fall-2010/2.-partial-derivatives/
- 4. http://ocw.mit.edu/ans7870/18/18.013a/textbook/HTML/chapter31/

#### ONLINE RESOURCES:

- 1. https://www.khanacademy.org/math/linear-algebra/alternate-bases/eigen-everything/v/linear-algebra-introduction-to-eigenvalues-and-eigenvectors
- 2. https://www.khanacademy.org/math/differential-calculus

#### **OUTCOMES:**

#### Upon completion of the course, the student should be able to

- 1. Diagonalize the matrix using orthogonal transformation and apply Cayley Hamilton Theorem to find the inverse and integral powers of a square matrix. (K3)
- 2. Evaluate the limit, examine the continuity and use derivatives to find extreme values of a function. (K3)
- 3. Evaluate definite and improper integrals using techniques of integration. (K3)
- 4. Apply double and triple integrals to find the area of a region and the volume of a surface. (K3)
- 5. Compute infinite series expansion of a function. (K3)

#### **CO - PO MAPPING:**

	PO1	PO2	PO3	PO4	PO5	PO6	P07	PO8	PO9	PO10	PO11	PO12
CO1	3	3	2	1	1	-	-	-			-	1
CO2	3	3	2	1	1	-	-	-	-	-	-	1
CO3	3	3	2	1	1	-	-	-	-	-	-	1
CO4	3	3	2	1	1	-	-	-	-	-	-	1
CO5	3	3	2	1	1	-	-	-	1	-	-	1

# **SEMESTER - I**

20HSEN101	TECHNICAL ENGLISH - I	L	Т	Р	С	
SDG NO. 4	TECHNICAL ENGLISH - I	3	0	0	3	]

#### **OBJECTIVES:**

- To develop the basic LSRW skills of the students
- To encourage the learners to adapt to listening techniques
- To help learners develop their communication skills and converse fluently in real contexts
- To help learners develop general and technical vocabulary through reading and writing tasks
- To improve the language proficiency for better understanding of core subjects

#### UNIT I INTRODUCTION

9

**Listening** – short texts – formal and informal conversations - **Speaking** – basics in speaking – speaking on given topics & situations – recording speeches and strategies to improve - **Reading** – critical reading – finding key information in a given text – shifting facts from opinions - **Writing** – free writing on any given topic – autobiographical writing - **Language Development** – tenses – voices- word formation: prefixes and suffixes – parts of speech – developing hints

#### UNIT II READING AND LANGUAGE DEVELOPMENT

9

**Listening** - long texts - TED talks - extensive speech on current affairs and discussions -Speaking – describing a simple process – asking and answering questions - **Reading** comprehension – skimming / scanning / predicting & analytical reading – question & answers – objective and descriptive answers – identifying synonyms and antonyms - process description - **Writing** instructions – **Language Development** – writing definitions – compound words.

#### UNIT III SPEAKING AND INTERPRETATION SKILLS

9

**Listening** - dialogues & conversations - **Speaking** - role plays - asking about routine actions and expressing opinions - **Reading** longer texts & making a critical analysis of the given text - **Writing** - types of paragraph and writing essays - rearrangement of jumbled sentences - writing recommendations - **Language Development** - use of sequence words - cause & effect expressions - sentences expressing purpose - picture based and newspaper based activities - single word substitutes

#### UNIT IV VOCABULARY BUILDING AND WRITING SKILLS

9

**Listening -** debates and discussions – practicing multiple tasks – self introduction – **Speaking** about friends/places/hobbies - **Reading** -Making inference from the reading passage – Predicting the content of the reading passage - **Writing** – informal letters/e-mails - **Language Development** - synonyms & antonyms - conditionals – if, unless, in case, when and others – framing questions.

#### UNIT V LANGUAGE DEVELOPMENT AND TECHNICAL WRITING 9

**Listening** - popular speeches and presentations - **Speaking** - impromptu speeches & debates - **Reading** - articles - magazines/newspapers **Writing** - essay writing on technical topics - channel conversion - bar diagram/ graph - picture interpretation - process description - **Language Development** - modal verbs - fixed / semi-fixed expressions - collocations

TOTAL: 45 PERIODS

#### TEXT BOOKS:

- 1. Board of Editors. Using English: A Coursebook for Undergraduate Engineers and Technologists. Orient Blackswan Limited, Hyderabad: 2015.
- 2. Dhanavel, S.P. English and Communication Skills for Students of Science and Engineering. Orient Blackswan, Chennai, 2011.

#### REFERENCES:

- 1. Anderson, Paul V. Technical Communication: A Reader Centered Approach. Cengage, New Delhi, 2008.
- 2. Smith-Worthington, Darlene & Sue Jefferson. Technical Writing for Success. Cengage, Mason, USA, 2007.
- 3. Grussendorf, Marion, English for Presentations, Oxford University Press, Oxford, 2007.
- 4. Chauhan, Gajendra Singh and et.al.Technical Communication (Latest Revised Edition). Cengage Learning India Pvt. Limited, 2018.

#### WEB REFERENCES:

- 1. https://swayam.gov.in/nd1\_noc19\_hs31/preview
- 2. http://engineeringvideolectures.com/course/696

#### **ONLINE RESOURCES:**

- 1. https://www.pearson.com/english/catalogue/business-english/technical-english.html
- 2. https://www.cambridgeenglish.org/learning-english/free-resources/

#### OUTCOMES:

# Upon completion of the course, the student should be able to

- 1. Express and explain short texts on different topics with key information applying suitable vocabulary (K2)
- 2 Interpret and dramatize fluently in informal and formal contexts (K2)
- 3 Choose and apply the right syntax in comprehending diversified general and technical articles (K3)
- 4 Analyze and write technical concepts in simple and lucid style (K3)
- 5 Construct informal letters and e-mails thoughtfully (K2)
- 6 Demonstrate technical concepts and summaries in correct grammar and vocabulary (K2)

#### CO - PO MAPPING:

	PO1	PO2	PO3	PO4	PO5	PO6	PO7	PO8	PO9	PO10	PO11	PO12
CO1	-	-	-	-	-	-	1	-	2	3	1	1
CO2	-	-	-	-	-	-	-	1	2	3	2	1
CO3	-	-	-	-	-	-	-	-	1	3	3	2
CO4	-	2	1	1	1	1	•	1	2	3	1	1
CO5	-	1	1	1	1	•	1	2	1	3	2	1
CO6	-	-	-	-	-	-	3			3	2	1

# **SEMESTER - I**

20BSPH101	ENGINEERING PHYSICS	L	Т	Р	С
SDG NO. 4	ENGINEERING PH 13ICS	3	0	0	3

#### **OBJECTIVES:**

 To educate and enhance the fundamental knowledge in Physics and its applications relevant to various streams of Engineering and Technology

#### UNIT I CRYSTAL PHYSICS

9

Single crystalline, Polycrystalline and Amorphous materials - single crystals: unit cell, crystal systems, Bravais lattices, directions and planes in a crystal - Miller indices - Interplanar distance - Powder diffraction method - Debye Scherer formula - Calculation of number of atoms per unit cell - Atomic radius - Coordination number - packing factor for SC, BCC, FCC and HCP structures - Polymorphism and allotropy - Diamond and Graphite structure (qualitative) - Growth of single crystals: Solution and Melt growth Techniques.

#### UNIT II PROPERTIES OF MATTER

9

Elasticity - Stress - strain diagram and its uses - Poisson's ratio - Relationship between three moduli of elasticity (qualitative) - Factors affecting elastic modulus and tensile strength - Twisting couple - shaft - Torsion pendulum: theory and experiment - bending of beams - bending moment - cantilever: theory and experiment - uniform and non-uniform bending: theory and experiment - I-shaped girders - stress due to bending in beams.

#### UNIT III QUANTUM PHYSICS

9

Black body radiation - Planck's theory (derivation) - Compton effect: theory -

wave particle duality - electron diffraction - progressive waves - wave equation - concept of wave function and its physical significance - Schrödinger's wave equation - Time independent and Time dependent equations - particle in a box (one dimensional motion) - Tunneling (qualitative) - scanning tunneling microscope.

#### UNIT IV LASERS AND FIBER OPTICS

9

**Lasers:** population of energy levels, Einstein's A and B coefficients derivation pumping methods - resonant cavity, optical amplification (qualitative) - three level and four level laser -  ${\rm CO_2}$  laser - Semiconductor lasers: Homojunction and Heterojunction.

**Fiber optics:** Principle, Numerical aperture and Acceptance angle - Types of optical fibers (material, refractive index, mode) - Losses associated with optical fibers - Fiber Optical Communication system (Block diagram) - Fiber optic sensors: pressure and displacement.

#### **UNIT V THERMAL PHYSICS**

9

Transfer of heat energy - thermal expansion of solids and liquids - bimetallic strips - thermal conduction, convection and radiation - heat conduction in solids (qualitative) - thermal conductivity - Forbe's and Lee's disc method: theory and experiment - conduction through compound media (series and parallel) - thermal insulation - applications: heat exchangers, refrigerators and solar water heaters.

#### **TOTAL: 45 PERIODS**

#### **TEXT BOOKS:**

- 1. D.K. Bhattachary & T.Poonam, "Engineering Physics". Oxford University Press, 2015.
- 2. R.K. Gaur& S.L. Gupta, "Engineering Physics". Dhanpat Rai Publishers, 2012.
- 3. B.K. Pandey & S.Chaturvedi, "Engineering Physics", Cengage Learning India, 2017.
- 4. V. Rajendran, "Engineering Physics", Mc Graw Hill Publications Ltd. New Delhi, 2014.
- 5. M.N. Avadhanulu& P.G. Kshirshagar, "A textbook of Engineering Physics", S. Chand & Co Ltd. 2016.

#### **REFERENCES:**

- 1. D. Halliday, . Resnick & J. Walker, "Principles of Physics", Wiley, 2015.
- 2. R.A. Serway, & J.W. Jewett, "Physics for Scientists and Engineers", Cengage Learning, 2010.
- 3. N.K. Verma," Physics for Engineers", PHI Learning Private Limited, 2014.

- 4. P.A. Tipler & G. Mosca "Physics for Scientists and Engineers", W.H.Freeman, 2020.
- 5. Brijlal and Subramanyam, "Properties of Matter", S. Chand Publishing, 2018.
- Shatendra Sharma & Jyotsna Sharma, "Engineering Physics", Pearson, 2018.

#### **OUTCOMES:**

# $Upon\,completion\,of\,the\,course, the\,student\,should\,be\,able\,to$

- 1. To understand the crystal systems and elastic properties of Materials (K2)
- 2. To distinguish different crystal structures and heat conduction in conductor and insulators (K4)
- 3. To explain powder diffractionmethod-deformation of materials in response to action load, quantum mechanics to understand wave particle dualism (K2)
- 4. To apply quantum theory to set up one dimensional Schrodinger's wave equation and applications to a matter wave system and principle of laser action (K3)
- 5. To analyze bending of beams,types of optical fiber and modes of heat transfer (K4)
- 6. To discuss light propagation in optical fibers and transfer of heat energy in different measures and its applications (K2)

#### CO - PO MAPPING:

	PO1	PO2	PO3	PO4	PO5	PO6	P07	PO8	PO9	PO10	PO11	PO12
CO1	3	2	3	3	-	-	-	-		1		1
CO2	3	2	3	3	-	-	2	-	-	1	-	3
CO3	3	3	3	2	-	-	3	-	-	-	-	2
CO4	3	3	3	3	-	-	-	-	-	-	-	3
CO5	3	3	3	3	1	•	3	-	1	•	-	3
CO6	3	3	3	3	-	-	3	-	-	-	-	3

# **SEMESTER - I**

20BSCY101	ENGINEERING CHEMISTRY	L	Т	Р	С
SDG NO. 4,6&7	ENGINEERING CHEMISTRY	3	0	0	3

#### **OBJECTIVES:**

- To make the students conversant with boiler feed water requirements, related problems and water treatment techniques
- To illustrate the principles of electrochemical reactions, redox reactions in corrosion of materials and methods for corrosion prevention and protection of materials
- To categorize types of fuels, calorific value calculations, manufacture of solid, liquid and gaseous fuels
- To demonstrate the principles and generation of energy in batteries, nuclear reactors, solar cells, windmills and fuel cells
- To recognize the applications of polymers, composites and nano-materials in various fields

#### UNIT I WATER TECHNOLOGY AND SURFACE CHEMISTRY 9

**Water Technology :** Introduction – Hard water and Soft water. Hardness of water – types – expression of hardness (numerical problems). Boiler troubles – scale and sludge, priming and foaming, caustic embrittlement and boiler corrosion. Treatment of boiler feed water – Internal treatment (carbonate, phosphate, calgon, colloidal and sodium aluminate conditioning). External treatment – Ion exchange process, Zeolite process –Domestic water treatment (break point chlorination) –Desalination of brackish water – Reverse Osmosis.

**Surface Chemistry:** Adsorption – types – adsorption of gases on solids – adsorption of solutes from solution – applications of adsorption –role of adsorbents in catalysis and pollution abatement.

#### UNIT II ELECTROCHEMISTRY AND CORROSION 9

**Electrochemistry:** Cells – types (electrochemical and electrolytic cell) Redox reaction – single electrode potential (oxidation potential and reduction potential) – measurement and applications –Nernst equation (derivation and problems) – electrochemical series and its significance.

**Corrosion:** Causes, factors and types – chemical and electrochemical corrosion (galvanic, differential aeration). Corrosion control – material selection and design aspects, cathodic protection methods (sacrificial anodic and impressed current cathodic method) and corrosion inhibitors. Paints: Constituents and its functions. Electroplating of Copper and electroless plating of Nickel.

9

#### UNIT III FUELS AND COMBUSTION

**Fuels:** Introduction – classification of fuels – Coal – analysis of coal (proximate and ultimate). Carbonization – manufacture of metallurgical coke (Otto Hoffmann method) – Petroleum – manufacture of synthetic petrol (Bergius process). Knocking – octane number and cetane number – Gaseous fuels – Compressed natural gas (CNG), Liquefied petroleum gases (LPG). Biofuels – Gobar gas and Biodiesel.

**Combustion of Fuels:** Introduction – calorific value – higher and lower calorific values- theoretical calculation of calorific value – flue gas analysis (ORSAT Method).

#### UNIT IV ENERGY SOURCES AND STORAGE DEVICES

9

**Energy sources:** Nuclear fission – nuclear fusion – differences between nuclear fission and fusion – nuclear chain reactions – nuclear energy – light water nuclear power plant – breeder reactor – solar energy conversion – solar cells – wind energy.

**Storage devices:** Batteries – types of batteries – primary battery (dry cell) secondary battery (lead acid battery, lithium–ion–battery), fuel cells –  $H_2$ - $O_2$  fuel cell and super capacitors.

#### UNIT V POLYMERS AND NANOMATERIALS

9

**Polymers:** Classification – types of polymerization – mechanism (Free radical polymerization) –Engineering polymers: Nylon–6, Nylon–6,6, Teflon, Kevlar and PEEK – preparation, properties and uses – Plastic and its types – Conducting polymers – types and applications. Composites – definition, types, polymer matrix composites – FRP.

**Nanomaterials:** Introduction – Nanoparticles, Nanoclusters, Nanorods, Nanotubes (CNT: SWNT and MWNT) and Nanowires – Properties (surface to volume ratio, melting point, optical and electrical), Synthesis (precipitation, thermolysis, hydrothermal, electrodeposition, chemical vapour deposition, laser ablation, sol-gel process) and Applications.

**TOTAL: 45 PERIODS** 

#### **TEXT BOOKS:**

- 1. S. S. Dara and S. S. Umare, "A Textbook of Engineering Chemistry", S. Chand & Company LTD, New Delhi, 2015.
- 2. P. C. Jain and Monika Jain, "Engineering Chemistry" DhanpatRai Publishing Company (P) LTD, New Delhi, 2015.
- 3. S. Vairam, P. Kalyani and Suba Ramesh, "Engineering Chemistry", Wiley India PVT, LTD, New Delhi, 2013.
- 4. Ravikrishnan A, 'Engineering Chemistry', Sri Krishna Hitech Publishing Company Pvt. Ltd, New Edition 2021.

#### REFERENCES:

- Friedrich Emich, "Engineering Chemistry", Scientific International PVT, LTD, New Delhi, 2014.
- 2. Prasanta Rath, "Engineering Chemistry", Cengage Learning India PVT, LTD, Delhi, 2015.
- 3. Shikha Agarwal, "Engineering Chemistry-Fundamentals and Applications", Cambridge University Press, Delhi, 2015.

#### OUTCOMES

#### Upon completion of the course, the student should be able to

- Identify the origin of water resources and develop innovative methods to produce soft water for industrial use and potable water at cheaper cost and recognize the basic design of adsorption systems and its industrial applications. (K2)
- 2. Recognize the basic concepts of electrochemistry and apply the principles of electrochemistry to corrosion process and the applications of protective coatings to overcome the corrosion. (K2)
- 3. Disseminating the importance of chemistry of fuels and combustion to enhance the fuel efficiency. (K2)
- 4. Acquire the basics of non-conventional sources of energy and illustrate the principles and the reaction mechanism of batteries and fuel cells. (K2)
- 5. Explain the synthesis and applications of polymers, composites and nanomaterials. (K2)

#### CO-PO MAPPING:

	PO1	PO2	PO3	PO4	PO5	PO6	P07	PO8	PO9	PO10	PO11	PO12
CO1	3	2	2	-	-	1	2	1	-	-	-	1
CO2	3	2	3	2	2	1	2	1	-	-	-	3
CO3	3	2	3	2	-	1	2		-	-	-	1
CO4	3	2	3	2	-	1	2	-	-	-	1	3
CO5	3	2	3	1	2	1	1	1	-	-	1	3

# **SEMESTER - I**

20ESCS101	PROBLEM SOLVING AND	L	Т	Р	С
SDG NO. 4&9	PROGRAMMING IN C	3	0	0	3

#### **OBJECTIVES:**

- To understand about the programming language
- To develop C Programs using basic Programming Constructs, Loops Arrays and Strings
- To develop applications in C using Functions, Pointers and Structures
- To perform I/O operations and File Handling in C

# UNIT I INTRODUCTION TO PROGRAMMING AND ALGORITHMS FOR PROBLEM SOLVING 10

The Basic Model of Computation, Programming Paradigms- Program Development Life Cycle - Algorithm -Pseudo Code - Flow Chart - Programming Languages - Compilation - Linking and Loading - Testing and Debugging - Documentation - Control Structures - Algorithmic Problem Solving- Problems Based on Sequential, Decision Making - Branching and Iteration.

#### UNIT II BASICS OF C PROGRAMMING

8

Structure of C program - C programming: Data Types - Storage Classes - Constants - Enumeration Constants - Keywords - Operators: Precedence and Associativity - Expressions - Input / Output Statements - Assignment Statements - Decision making Statements - Switch Statement - Looping Statements - Pre-Processor Directives - Compilation Process

#### **UNIT III ARRAYS AND STRINGS**

q

Introduction to Arrays: Declaration, Initialization – One Dimensional Array – Example Program: Computing Mean, Median and Mode - Two Dimensional Arrays – Example Program: Matrix Operations (Addition, Scaling, Determinant and Transpose) - String Operations: Length, Compare, Concatenate - Copy – Selection Sort - Linear and Binary Search.

#### UNIT IV FUNCTIONS AND POINTERS

9

Introduction to Functions: Function Prototype, Function Definition, Function Call, Built-in Functions (String Functions, Math Functions) – Recursion – Example Program: Computation of Sine Series - Scientific Calculator using Built-in Functions - Binary Search using Recursive Functions – Pointers – Pointer Operators – Pointer Arithmetic – Arrays and Pointers –



Array of Pointers – Example Program: Sorting of Names – Parameter Passing: Pass by Value - Pass by Reference – Example Program: Swapping of Two Numbers using Pass by Reference.

#### UNITY STRUCTURES and FILE PROCESSING

9

Structure - Nested Structures - Pointer and Structures - Array of Structures - Example Program using Structures and Pointers - Self Referential Structures - Dynamic Memory Allocation - Singly Linked List - Typedef.

**Files - Types of File Processing:** Sequential Access, Random Access - Sequential Access File - Example Program: Finding Average of Numbers stored in Sequential Access File - Random Access File - Example Program: Transaction Processing Using Random Access Files - Command Line Arguments.

**TOTAL: 45 PERIODS** 

#### **TEXT BOOKS:**

- 1. Reema Thareja, "Programming in C", Oxford University Press, Second Edition, 2016.
- 2. Kernighan, B.W and Ritchie, D.M, "The C Programming language", Second Edition, Pearson Education, 2012.

#### **REFERENCES:**

- 1. Paul Deitel and Harvey Deitel, "C How to Program", Seventh edition, Pearson Publication, 2015.
- 2. Jeri R. Hanly & Elliot B. Koffman, "Problem Solving and Program Design in C", Pearson Education, 2013.
- 3. Pradip Dey, Manas Ghosh, "Fundamentals of Computing and Programming in C", First Edition, Oxford University Press, 2009.
- 4. Anita Goel and Ajay Mittal, "Computer Fundamentals and Programming in C", Dorling Kindersley (India) Pvt. Ltd., Pearson Education in South Asia, 2011.
- 5. Byron S. Gottfried, "Schaum's Outline of Theory and Problems of Programming with C", McGraw-Hill Education, 1996.
- 6. Kanetkar Y, "Let us C", BPB Publications, 2007.
- 7. Hanly J R & Koffman E.B, "Problem Solving and Programme design in C", Pearson Education, 2009.

#### WEB REFERENCES:

- 1. https://www.learn-c.org/
- 2. https://codeforwin.org/
- 3. https://www.cprogramming.com/

#### **ONLINE RESOURCES:**

- https://www.linuxtopia.org/online\_books/programming\_books/ gnu\_c\_programming\_tutorial
- 2. https://nptel.ac.in/courses/106105171
- 3. https://swayam.gov.in/nd1\_noc19\_cs42/preview

#### **OUTCOMES:**

#### Upon completion of the course, the student should be able to

- 1. Understand the concepts of algorithms for solving a problem. (K2)
- 2. Illustrate the various constructs in C to develop simple applications. (K3)
- 3. Understand the concepts of Array & Strings. (K2)
- 4. Demonstrate the usage of Functions and Pointers. (K3)
- 5. Explain the Structure and union concepts. (K2)
- 6. Describe the file manipulation and its organisation. (K2)

#### CO-PO, PSO MAPPING:

	P01	P02	PO3	P04	P05	P06	P07	P08	PO9	PO10	P011	PO12	PSO1	PSO2
CO1	3	3	3	3	2	1	1	-	2	2	-	3	2	3
CO2	3	3	3	3	2	-	1	1	2	2	3	3	2	3
CO3	3	3	3	3	2	1	1	1	2	-	3	-	3	2
CO4	3	3	3	3	2	1	-	1	2	2	3	3	1	2
CO5	3	3	3	3	2	1	1	1	2	2	3	3	2	1
C06	3	3	3	3	2	1	1	1	2	2	3	3	3	2

# **SEMESTER - I**

20ESGE101	ENGINEERING GRAPHICS	L	T	P	C	
SDG NO. 4,6,7, 9, 12,14 &15	ENGINEERING GRAPHICS	1	2	0	3	]

#### **OBJECTIVES:**

- To develop in students, graphic skills for communication of concepts, ideas and design of engineering products
- To visualize the job in three dimensions
- To have a clear conception and appreciation of the shape, size, proportion and design
- To expose the student community to existing national standards related to technical drawings

#### **CONCEPTS AND CONVENTIONS (Not for Examination)**

3

Importance of graphics in engineering applications – Use of drafting instruments – BIS conventions and specifications – Size, layout and folding of drawing sheets – Lettering and dimensioning- Projection of Points

#### UNIT I PLANE CURVES AND FREEHAND SKETCHING

6+9

Basic Geometrical constructions, Curves used in engineering practices: Conics – Construction of ellipse, parabola and hyperbola by eccentricity method – Construction of cycloid on Horizontal Surfaces – construction of involutes of circle for one complete revolution – Drawing of tangents and normal to the above curves.

Visualization concepts and Free Hand sketching: Visualization principles –Representation of Three Dimensional objects – Layout of views- Freehand sketching of multiple views from pictorial views of objects.

#### UNIT II PROJECTION OF LINES AND PLANE SURFACE 6+9

Orthographic projection- principles-Principal planes- Projection of straight lines (only First angle projections) inclined to both the principal planes - Determination of true lengths and true inclinations by rotating line method-Projection of planes (polygonal and circular surfaces) inclined to both the principal planes by rotating object method.

#### UNIT III PROJECTION OF SOLIDS

6+9

Projection of simple solids like prisms, pyramids, cylinder and cone when the axis is inclined to one of the principal planes by rotating object method.

# UNIT IV PROJECTION OF SECTIONED SOLIDS AND DEVELOPMENT OF SURFACES

6+9

6+9

Sectioning of prisms, pyramids, cylinder and cone in simple vertical position when the cutting plane is inclined to one of the principal planes and perpendicular to the other – obtaining true shape of section. Development of lateral surfaces of simple and truncated solids in vertical position – Prisms, pyramids cylinder and cone.

#### UNIT V ISOMETRIC AND PERSPECTIVE PROJECTIONS

Principles of isometric projection – isometric scale –Isometric projections of simple solids and truncated solids - Prisms, pyramids, cylinder, cone-Perspective projection of simple solids-Prisms, pyramids and cylinder by visual ray method.

**TOTAL: 78 PERIODS** 

#### TEXT BOOKS:

- 1. Venugopal K. and Prabhu Raja V., "Engineering Graphics", New Age International (P) Limited, 2008.
- 2. T. Jeyapoovan, "Engineering Graphics using AUTOCAD", Vikas Publishing House Pvt Ltd, 7th Edition.

#### REFERENCES:

- 1. Bhatt N.D. and Panchal V.M., "Engineering Drawing", Charotar Publishing House, 50th Edition, 2010.
- 2. Natrajan K.V., "A text book of Engineering Graphics", Dhanalakshmi Publishers, Chennai, 2009.
- 3. Basant Agarwal and Agarwal C.M., "Engineering Drawing", Tata McGraw Hill Publishing Company Limited, New Delhi, 2008.
- 4. Gopalakrishna K.R., "Engineering Drawing" (Vol. I&II combined), Subhas Stores, Bangalore, 2007.
- Luzzader, Warren.J. and Duff, John M., "Fundamentals of Engineering Drawing with an introduction to Interactive Computer Graphics for Design and Production, Eastern Economy Edition, Prentice Hall of India Pvt. Ltd, New Delhi, 2005.
- 6. N S Parthasarathy and Vela Murali, "Engineering Graphics", Oxford University, Press, New Delhi, 2015.
- 7. Shah M.B., and Rana B.C., "Engineering Drawing", Pearson, 2nd Edition, 2009.

#### **WEB REFERENCES:**

1. https://nptel.ac.in/courses/112/103/112103019/

#### **ONLINE RESOURCES:**

1. https://nptel.ac.in/courses/105/104/105104148/

#### **PUBLICATION OF BUREAU OF INDIAN STANDARDS:**

- 1. IS10711 2001: Technical products Documentation Size and lay out of drawing sheets.
- 2. IS9609 (Parts 0 & 1) 2001: Technical products Documentation Lettering.
- 3. IS10714 (Part 20) 2001 & SP 46 2003: Lines for technical drawings.
- 4. IS11669 1986 & SP 46 2003: Dimensioning of Technical Drawings.
- 5. IS15021 (Parts 1 to 4) 2001: Technical drawings Projection Methods

	/
Syllabus	/ CSE

#### **OUTCOMES:**

#### Upon completion of the course, the student should be able to

- 1. Relate thoughts and ideas graphically in a neat fashion and ability to perform sketching of engineering curves used in engineering practices, multiple views of objects. (K1)
- 2. Understand the concepts of orthographic projections for basic geometrical constructions. (K2)
- 3. Acquire the knowledge of orthographic projection in three dimensional object. (K2)
- 4. Develop knowledge about Sectioning and apply interior shapes of solids. (K3)
- 5. Analyze the concepts of design in developing various 3 dimensional projections. (K4)
- 6. Build a strong foundation to analyze the design in various dimensions. (K4)

#### CO-PO, PSO MAPPING:

	P01	P02	P03	P04	P05	P06	P07	P08	P09	PO10	PO11	PO12	PSO1	PSO2
CO1	3	2	2	-	-	-	-	-	2	2	-	2	2	2
CO2	3	2	2	-	-	-	-	-	2	2	-	2	2	2
CO3	3	2	2	-	-	-	-	-	2	2	-	2	2	2
CO4	3	2	2	-	-	-	-	-	2	2	-	2	2	2
CO5	3	2	2	-	-	-	-	-	2	2	1	2	2	2
CO6	3	2	2	-	-	-	-	-	2	2	-	2	2	2

# **SEMESTER - I**

20BSPL101	PHYSICS AND CHEMISTRY	L	Т	Р	С	
SDG NO. 4	LABORATORY	0	0	3	1.5	

#### PHYSICS LABORATORY

#### **OBJECTIVES:**

- To acquaint the students with practical knowledge of physics principles in various fields such as optics, thermal physics and properties of matter for developing basic experimental skills
- To make the student to acquire practical skills in the determination of water quality parameters through volumetric and instrumental analysis

- 6 sets

## LIST OF EXPERIMENTS (Any 5 Experiments)

- 1. Determination of Young's modulus by non-uniform bending method.
- 2. Determination of rigidity modulus Torsion pendulum.
- 3. Determination of velocity of sound and compressibility of liquid Ultrasonic Interferometer.
- $4. \hspace{0.5cm} \hbox{(a) Determination of wavelength and particle size using Laser.} \\$ 
  - (b) Determination of acceptance angle in an optical fiber.
- 5. Determination of thermal conductivity of a bad conductor Lee's Disc method.
- 6. Determination of specific resistance of a given coil of wire Carey Foster's bridge.
- 7. Determination of wavelength of mercury spectrum spectrometer grating.
- 8. Determination of band gap of a semiconductor.
- 9. Determination of Hall coefficient by Hall Effect experiment.
- 10. Determination of solar cell characteristics.

Hall Effect Experiment

# LAB REQUIREMENTS FOR A BATCH OF 30 STUDENTS / 6 (max.) STUDENTS PER EXPERIMENT

1.	Young's modulus by non-uniform bending method- experimental set-up	– 12 sets
2.	Rigidity modulus - Torsion pendulum experimental set-up	- 12 sets
3.	Ultrasonic Interferometer to determine velocity of sound and compressibility of liquid	- 6 sets
4.	(a) Experimental set-up to find the wavelength of light, and to find particle size using Laser	- 6 sets
	(b) Experimental set-up to find acceptance angle in an optical fiber	- 6 sets
5.	Lee's disc method- experimental set up to find thermal conductivity of a bad conductor	- 6 sets
6.	Experimental set-up to find specific resistance of a coil of wire-Carey Foster's Bridge	- 6 sets
7.	Experimental set-up to find the wavelength of mercury spectrum-spectrometer grating	- 6 sets
8.	Experimental set-up to find the band gap of a semiconduc	tor – 12 sets
9.	Experimental set-up to find the Hall coefficient by	



10. Experimental set-up to study characteristics of solar cells — 6 sets

#### **TEXTBOOKS:**

- 1. J.D. Wilson& C.A. Hernandez Hall "Physics Laboratory Experiments" Houghton Mifflin Company, New York, 2010.
- 2. M.N. Srinivasan, S. Balasubramanian &R. Ranganathan, "Practical Physics", S. Chand & Sons educational publications, New Delhi, 2011.
- 3. R. Sasikumar, "Practical Physics", PHI Learning Pvt. Ltd., New Delhi, 2011.

#### **CHEMISTRY LABORATORY**

(Any five experiments to be conducted)

#### **OBJECTIVES:**

- To acquaint the students with practical knowledge of the basic concepts of chemistry, the student faces during the course of their study in the industry and engineering field
- To make the student to acquire practical skills in the determination of water quality parameters through volumetric and instrumental analysis
- To understand and develop experimental skills for building technical competence

# LIST OF EXPERIMENTS (Any five experiments to be conducted)

- 1. Estimation of HCl using Na<sub>2</sub>CO<sub>3</sub> as primary standard and Determination of alkalinity in water samples.
- 2. Determination of total, temporary & permanent hardness of water by EDTA method.
- 3. Determination of DO content of water sample by Winkler's method.
- 4. Determination of chloride content of water sample by argentometric method.
- $5. \quad \, Determination\, of\, strength\, of\, given\, hydrochloric\, acid\, using\, pH\, meter.$
- $6. \quad \ \ Conductometric \ titration \ of \ strong \ acid \ vs \ strong \ base.$
- 7. Estimation of iron content of the given solution using potentiometer.
- 8. Estimation of iron content of the water sample using spectrophotometer (1, 10- Phenanthroline / thiocyanate method).
- 9. Estimation of sodium and potassium present in water using flame photometers.
- Determination of molecular weights of polymers using Ostwald's Viscometer.

# LAB REQUIREMENTS FOR A BATCH OF 30 STUDENTS / 6 (MAX.) STUDENTS PER EXPERIMENT.

- 6 sets
- 6 sets
- 6sets
- 6 sets
- 2 sets
- 2 sets
- 6 sets

#### **TOTAL: 30 PERIODS**

#### **TEXT BOOKS:**

1. Vogel's Textbook of Quantitative Chemical Analysis (8th edition, 2014).

#### **OUTCOMES:**

# Upon completion of the course, the student should be able to

- 1. Apply the principles of thermal physics and properties of matter to evaluate the properties of materials and to determine the physical properties of liquid using ultrasonic interferometer. (K1)
- 2. Understand measurement technique and usage of new instruments in optics for real time application in engineering. (K2)
- 3. Apply the knowledge of semiconductor materials to evaluate the band gap and Hall coefficient of materials and to study the characteristics of solar cell for engineering solutions. (K3)
- 4. Interpret quantitative chemical analysis to generate experimental skills in building technical competence. (K3)

- 5. Analyze the quality of water for domestic and industrial purpose. (K3)
- 6. Standardize the solutions using volumetric titrations, conductivity, pH, redox potential and optical density measurements. (K3)

#### CO-PO MAPPING:

	PO1	PO2	PO3	PO4	PO5	PO6	PO7	PO8	PO9	PO10	PO11	PO12
CO1	3	3	3	2	1	3	3	2	2	1	1	3
CO2	3	3	3	3	3	3	3	2	2	2	2	3
CO3	3	3	3	3	3	3	3	2	1	1	2	3
CO4	3	2	3	3	1	1	2	2	2	2	3	2
CO5	3	2	3	3	1	1	2	2	2	2	3	2
CO6	3	2	3	3	1	1	2	2	2	2	3	2

# **SEMESTER - I**

20ESPL101	PROGRAMMING IN C LABORATORY	L	Т	Р	С	
SDG NO. 4&9	PROGRAMMING IN C LABORATORY	0	0	3	1.5	1

#### **OBJECTIVES:**

- $\bullet \ \ To \ develop \ programs \ in \ C \ using \ basic \ Programming \ Constructs$
- To develop applications in C using Arrays and Strings
- To design and implement applications in C using Functions, Structures
- To develop applications in C using Files

#### LIST OF EXPERIMENTS

- 1. Write a program using I/O statements and expressions.
- 2. Write programs using decision-making constructs.
- 3. Write a program to find whether the given year is leap year or not? (Hint: not every centurion year is a leap. For example 1700, 1800 and 1900 is not a leap year)
- 4. Write a program to perform the Calculator operations, namely, addition, subtraction, multiplication, division and square of a number.
- 5. Write a program to check whether a given number is Armstrong number or not?

- 6. Write a program tocheck whether a given number is odd or even?
- 7. Write a program to find the factorial of a given number.
- 8. Write a program to find out the average of 4 integers.
- 9. Write a program to display array elements using two dimensional arrays.
- 10. Write a program to perform swapping using function.
- 11. Write a program to display all prime numbers between two intervals using functions.
- 12. Write a program to reverse a sentence using recursion.
- 13. Write a program to get the largest element of an array using the function.
- 14. Write a program to concatenate two string.
- 15. Write a program to find the length of String.
- 16. Write a program to find the frequency of a character in a string.
- 17. Write a program to store Student Information in Structure and Display it.
- 18. The annual examination is conducted for 10 students for five subjects. Write a program to read the data and determine the following:
  - (a) Total marks obtained by each student.
  - (b) The highest marks in each subject and the marks of the student who secured it.
  - (c) The student who obtained the highest total marks.
- 19. Insert, update, delete and append telephone details of an individual or a company into a telephone directory using random access file.
- 20. Count the number of account holders whose balance is less than the minimum balance using sequential access file.

**TOTAL: 45 PERIODS** 

#### LIST OF EQUIPMENT FOR A BATCH OF 30 STUDENTS:

Standalone desktops with C compiler

30 Nos.

(or)

Server with C compiler supporting 30 terminals or more.

#### **OUTCOMES:**

## Upon completion of the course, the student should be able to

- 1. Solve some simple problems leading to specific applications. (K3)
- 2. Demonstrate C programming development environment, compiling, debugging, linking and executing a program. (K3)
- 3. Illustrate C programs for simple applications making use of basic constructs, arrays and strings. (K3)
- 4. Construct C programs involving functions and recursion. (K3)

- 5. Demonstrate C programs involving pointers, and structures. (K3)
- 6. Interpret applications using sequential and random access file. (K3)

#### CO- PO, PSO MAPPING:

	P01	PO2	PO3	P04	PO5	P06	P07	P08	PO9	PO10	P011	PO12	PSO1	PSO2
CO1	3	3	3	3	2	1	1	-	2	2	-	3	2	3
CO2	3	3	3	3	2	-	1	1	2	2	3	3	2	3
CO3	3	3	3	3	2	1	1	1	2	-	3	-	3	2
CO4	3	3	3	3	2	1	-	1	2	2	3	3	1	2
CO5	3	3	3	3	2	1	1	1	2	2	3	3	2	1
CO6	3	3	3	3	2	1	1	1	2	2	3	3	3	2

# **SEMESTER - I**

20TPHS101	SKILL ENHANCEMENT	L	T	Р	С	
SDG NO. 4&5	SKILL ENHANCEMENT	0	0	2	1	

#### **OBJECTIVES:**

- To enrich social network ethics.
- To develop and enhance browsing culture
- To understand the concepts of networking
- To promote self professionalism
- To acquire knowledge about various digital identification procedures

#### UNIT I SOCIAL NETWORK ETIQUETTES

6

Introduction to social network – Social Networking Etiquettes - Pros and Cons - Usage of Facebook, Instagram, WhatsApp, Telegram, Youtube, Evolution of Android and IOS, Introduction to Linkedin & Benefits. (Practicals – Official Mail id- Linkedin Id Creation, Linkedin Profile Bulilding, Facebook Id and Creation and Modifying the existing FB ID)

#### **UNIT II BROWSING CULTURE**

6

Introduction to browsing – Search Engines-Google - Bing -Yahoo!-AOL -MSN –DuckDuckGo ,browsers, phishing – Cookies – URL – https:// extensions , browsing history, Incognito mode- VPN – Pros and Cons – Book mark.

#### UNIT III NETWORKING

6

Basics of networking - LAN, MAN, WAN, Introduction to network topologies, Protocols, IP Commands (Command line prompt), Define online complier and editor (Practicals – Find Your System IP,Ping Command, Firewall Fortinet, Basic DOS Commands)

#### UNIT IV PROFESSIONALISM

6

Dress Code, Body Language, Appropriate Attire ,Communication Skills, Interview preparation – Introducing yourself - How to greet Superiors, Importance of Eye Contact During conversation.

#### UNIT V DIGITAL IDENTIFICATION

6

Introduction to NAD - Importance of Aadhar, PAN Card, Passport, Bank Account, Bar Code, QR scan, Payment Gateway (Gpay, Phone Pe, UPI, BHIM, Paytm), Mobile Banking (Practicals - NAD registration Step by Step, Linking bank account with netbanking, Register for payment gateway).

**TOTAL: 30 PERIODS** 

#### WEB REFERENCES:

#### **Unit I: Social Network Etiquettes:**

- 1. https://sproutsocial.com/glossary/social-media-etiquette/
- 2. https://www.shrm.org/resourcesandtools/tools-and-samples/hr-qa/pages/socialnetworkingsitespolicy.aspx
- 3. https://www.frontiersin.org/articles/10.3389/fpsyg.2019.02711/full
- 4. https://medium.com/@sirajea/11-reasons-why-you-should-use-telegram-instead-of-whatsapp-ab0f80fbfa79
- 5. https://buffer.com/library/how-to-use-instagram/
- 6. https://www.webwise.ie/parents/what-is-youtube/
- 7. https://www.androidauthority.com/history-android-os-name-789433/
- 8. https://www.mindtools.com/pages/article/linkedin.htm

# $Unit II: Browsing \, Culture:$

- https://sites.google.com/site/bethanycollegeofteacheredn/unit--ictconnecting-with-world/national-policy-on-information-andcommunication-technology-ict/accessing-the-web-introduction-to-thebrowser-browsing-web
- 2. https://www.wordstream.com/articles/internet-search-engines-history
- 3. https://www.malwarebytes.com/phishing/
- 4. https://www.adpushup.com/blog/types-of-cookies/

- 5. https://www.eff.org/https-everywhere
- 6. https://www.sciencedirect.com/topics/computer-science/browsinghistory\
- 7. https://www.vpnmentor.com/blog/pros-cons-vpn/
- 8. https://www.tech-wonders.com/2016/10/use-hush-private-bookmarking-extension-chrome.html

#### **Unit III:Networking**

- 1. https://www.guru99.com/types-of-computer-network.html
- https://www.studytonight.com/computer-networks/networktopology-types
- 3. https://www.cloudflare.com/learning/network-layer/what-is-a-protocol/
- 4. https://www.howtogeek.com/168896/10-useful-windows-commands-you-should-know/
- 5. https://paiza.io/en

#### Unit IV: Professionalism

- 1. https://career.vt.edu/develop/professionalism.html
- 2. https://englishlabs.in/importance-dress-code/
- 3. https://www.proschoolonline.com/blog/importance-of-body-language-in-day-to-day-life
- 4. https://www.thespruce.com/etiquette-of-proper-attire-1216800
- 5. https://shirleytaylor.com/why-are-communication-skills-important/
- 6. https://www.triad-eng.com/interview-tips-for-engineers/
- https://www.indeed.co.in/career-advice/interviewing/interviewquestion-tell-me-about-yourself
- 8. https://toggl.com/track/business-etiquette-rules/

# Unit V: Digital Identification

- 1. https://nad.ndml.in/nad-presentation.html
- 2. https://www.turtlemint.com/aadhaar-card-benefits/
- 3. https://www.bankbazaar.com/pan-card/uses-of-pan-card.html
- 4. https://www.passportindex.org/passport.php
- https://consumer.westchestergov.com/financial-education/moneymanagement/benefits-of-a-bank-account
- 6. https://en.wikipedia.org/wiki/QR\_code

- 7. https://www.investopedia.com/terms/p/payment-gateway.asp
- 8. https://www.paisabazaar.com/banking/mobile-banking/

#### **OUTCOMES:**

## Upon completion of the course, the student should be able to

- 1. Learn and apply social network ethics. (K3)
- 2. Understand the browsing culture. (K2)
- 3. Analyze the networking concepts. (K4)
- 4. Develop self professionalism. (K3)
- 5. Gain hands-on experience in various digital identification procedures. (K2)
- 6. Analyse and apply the different digital payment gateway methods. (K4)

#### **CO-PO MAPPING:**

	PO1	PO2	PO3	PO4	PO5	PO6	PO7	PO8	PO9	PO10	PO11	PO12
CO1	-	-	-	-	3	2	-	3	2	3	-	2
CO2	-	,	-	-	3	2	-	3	2	3	-	2
CO3	-	-	-	-	3	2	-	-	1	3	-	2
CO4	1	,	-	-	3	2	-	3	3	3	-	2
CO5	-	1	1	-	3	2	-	1	2	3	1	2
CO6	-	-	-	-	3	2	-	-	2	3	-	2

# **SEMESTER - I**

20HSMG101	PERSONAL VALUES	L	Т	Р	C
SDG NO. 4&5	PERSONAL VALUES	2	0	0	0

#### **OBJECTIVES:**

• Values through Practical activities

#### UNIT I SELF CONCEPT

6

 $\label{lem:concept-lemma} \begin{tabular}{ll} Understanding self Concept-Identify Yourself-Who am I- an individual, engineer, citizen-Attitude-Measuring Behaviour-Change of Behaviour-Personality-Characteristics in personal, professional life. \\ \end{tabular}$ 

#### UNIT II INDIVIDUAL VALUES

6

Personal Values – Attributes – Courage – Creativity, Honesty, Perfection, Simplicity, Responsibility – Measuring personal values

### **UNIT III MORAL VALUES**

6

Moral – Understanding right and wrong – Positive thoughts – Respect to others – Doing good to society.

### UNIT IV PHYSICAL AND MENTAL WELL-BEING

6

Health – Physical fitness –Mental vigour – Diet management – Yoga – Meditation – Peaceful life – Happiness in life

### UNIT V DECISION MAKING

6

 $Goal \, Setting - Decision \, making \, skill - Overcome \, of \, Barriers - Success - Mental \, strength \, and \, weakness$ 

### **TOTAL: 30 PERIODS**

### Note:

Each topic in all the above units will be supplemented by practice exercises and classroom activities and projects.

#### REFERENCE BOOKS:

- 1. Barun K. Mitra, "Personality Development and Soft Skills", Oxford University Press, 2016.
- 2. B.N.Ghosh, "Managing Soft Skills for Personality Development" McGraw Hill India, 2012.

#### OUTCOMES:

# Upon completion of the course, the student should be able to

- $1. \quad Become \, an \, individual \, in \, knowing \, the \, self. \, (K4)$
- 2. Acquire and express Personal Values, Spiritual values and fitness. (K4)
- 3. Practice simple physical exercise and breathing techniques. (K2)
- 4. Practice Yoga asana which will enhance the quality of life. (K1)
- 5. Practice Meditation and get benefitted. (K1)
- 6. Understanding moral values and need of physical fitness. (K2)

## CO-POMAPPING:

	PO1	PO2	PO3	PO4	PO5	PO6	P07	PO8	PO9	PO10	PO11	PO12
CO1	-	-	-	-	-	2	2	3	3	1	1	1
CO2	-	-	-	-	-	2	2	3	3	1	1	1
CO3	-	-	-	-	-	2	2	3	3	1	1	1
CO4	-	-	-	-	-	2	2	3	3	1	1	1
CO5	-	1	1	1	1	2	2	3	3	1	1	1
CO6	-	-	-	-	-	2	2	3	3	1	1	1

# **SEMESTER - II**

20BSMA204	DISCRETE STRUCTURES	L	Т	Р	С
SDG NO. 4	DISCRETE STRUCTURES	3	1	0	4

### **OBJECTIVES:**

- To learn the basic concepts of Relations and Functions
- To learn the concepts of Mathematical induction, Permutation and Combination
- To understand the concepts of Logic, Rules of inference and Quantifiers
- To impart the knowledge on Groups, Normal subgroups, Rings and Fields
- To develop Graph Algorithms by using the concepts of Graphs and Trees

#### UNIT I RELATION AND FUNCTION

12

Binary Relation, Partial Ordering Relation, Equivalence Relation – Sum and Product of functions – Bijective functions – Inverse and composite functions.

### UNIT II COMBINATORICS

12

The Principles of Mathematical Induction-The Well-Ordering Principle – Recursive definition – Basic counting techniques – Inclusion and exclusion , Pigeonhole principle – Permutation – Combination.

#### **UNIT III LOGICS AND PROOFS**

12

Basic Connectives – Truth Tables – Logical Equivalence: The Laws of Logic, Logical Implication – Rules of Inference – The use of Quantifiers – Proof Techniques: Some Terminology – Proof Methods and Strategies – Forward Proof – Proof by Contradiction – Proof by Contraposition.

### UNITIV ALGEBRAIC STRUCTURES

12

Algebraic Structures with One Binary Operation – Semi Groups, Monoids, Groups, Permutation Groups – Subgroups – Normal subgroups – Algebraic Structures with two Binary Operations - Definition and Examples of Rings and Fields – Boolean Algebra – Identities of Boolean Algebra.

#### UNITY GRAPHS AND TREES

12

Graphs and their properties – Degree, Connectivity, Path, Cycle – Sub Graph – Isomorphism – Eulerian and Hamiltonian Walks –Rooted Trees, Trees and Sorting.

TOTAL: 60 PERIODS

#### **TEXT BOOKS:**

- 1. Kenneth H. Rosen, "Discrete Mathematics and its Applications: with Combinatorics and Graph Theory", 7th Edition, Tata McGraw -Hill Education Pvt. Ltd., 2015.
- 2. J.P. Tremblay and R. Manohar, "Discrete Mathematical Structure with Applications to Computer Science", Tata Mc Graw Hill Education (India) Edition 1997.
- 3. Narsingh Deo, "Graph theory with applications to Engineering and Computer Science", Prentice Hall Inc., Englewood Cliffs, N.J., 1974.

### REFERENCES:

- 1. Susanna S. Epp, "Discrete Mathematics with Applications", 4th edition, Brooks/Cole, Cengage Learning, 2010.
- 2. Norman L. Biggs, "Discrete Mathematics", 2nd Edition, Oxford University Press, 2002.
- 3. Seymour Lipschutz, MarcLipson, "Discrete Mathematics, Schaum's Outlines Series", 3rd edition, McGraw-Hill Education, 2009.
- 4. C. L. Liu and D. P. Mohapatra, "Elements of Discrete Mathematics: A Computer Oriented Approach", 4th Edition, Tata McGraw-Hill Education Pvt. Ltd, 2012.

#### **WEB REFERENCES:**

- 1. https://web.stanford.edu/class/cs103x/cs103x-notes.pdf
- 2. https://www.cs.cornell.edu/~rafael/discmath.pdf
- 3. http://home.iitk.ac.in/~arlal/book/mth202.pdf

#### ONLINE RESOURCES:

- 1 https://www.youtube.com/watch?v=h\_9WjWENWV8&list=PL3o9D 4Dl2FJ9q0\_gtFXPh\_H4POI5dK0yG
- 2 https://www.youtube.com/watch?v=xlUFkMKSB3Y&list=PL0862 D1A947252D203.
- 3 https://www.youtube.com/watch?v=4LlTmsfDS4Y&list=PLEAYk Sg4uSQ2Wfc\_l4QEZUSRdx2ZcFziO&index=13
- 4 https://www.youtube.com/watch?v=jBsEKyx6Rj0&list=PLwdnzl V3ogoVxVxCTlI45pDVM1aoYoMHf
- 5. https://www.youtube.com/watch?v=rdXw7Ps9vxc&list=PLHXZ90 OGMgxersk8fUxiUMSIx0DBgsKZS

#### **OUTCOMES:**

## Upon completion of the course, the student should be able to

- 1. Classify the relations and functions defined on a set. (K2)
- 2. Apply counting principle and mathematical induction to solve combinatorial problems. (K3)
- 3. Construct mathematical arguments using logical connectives, quantifiers and verify the correctness of an argument using symbolic logic, truth tables and proof strategies. (K3)
- 4. Explain the fundamental concepts of algebraic structures such as groups, rings, fields and Boolean algebra. (K3)
- 5. Illustrate the concepts of graphs and sorting in trees. (K3)

#### CO-PO MAPPING

	PO1	PO2	PO3	PO4	PO5	PO6	P07	PO8	PO9	PO10	PO11	PO12
CO1	3	3	1	2	-	-	-	-		-		1
CO2	3	3	1	2	-	-	-	-	-	-	-	1
CO3	3	3	1	2	-	-	-	-	-	-	-	1
CO4	3	3	1	2	-	-	-	-	-	-	-	1
CO5	3	3	1	2	1	-	-	-	1	-	1	1

# **SEMESTER - II**

20HSEN201	TECHNICAL ENGLISH - II	L	Т	Р	С	
SDG NO. 4	I ECHNICAL ENGLISH - II	3	0	0	3	]

### **OBJECTIVES:**

- To strengthen the listening skills for comprehending and critically analyzing passages
- To enhance students' ability with multiple strategies and skills for making technical presentations
- To participate in group discussions for developing group attitude
- To develop skills for preparing effective job application
- To write effective technical reports

#### UNIT I LANGUAGE DEVELOPMENT

**Listening** – Listening conversations involving two participants – multiple participants – **Speaking** – conversation methods in real life occurrences using expressions of different emotions and imperative usages – **Reading** passages and short stories - **Writing** – preparation of checklist – extended definition – **Language Development** – tenses - subject - verb agreement

### UNIT II VOCABULARY BUILDING

9

9

**Listening** – listening formal and informal conversation and participative exercises – **Speaking** - creating greetings/wishes/excuses and thanks – **Reading** – articles/novels-**Writing** summary of articles and concise writing identifying new words – homonyms, homophones, homographs – one-word substitutions – easily confused words - creating SMS and using emoticons - sharing information in social media. **Language Development** - reported speeches – regular and irregular verbs - idioms & phrases

#### UNIT III WRITING TECHNICAL REPORTS

9

**Listening** – listening conversation – effective use of words and their sound aspects, stress, intonation & pronunciation – **Speaking** - practicing telephonic conversations – observing and responding. **Reading** – regular columns of newspapers/magazines - **Writing** – reports – feasibility, accident, survey and progress - preparation of agenda and minutes – **Language Development** - using connectives – discourse markers

### UNIT IV TECHNICAL WRITING

9

**Listening** – Model debates & documentaries - **Speaking** – expressing agreement/disagreement, assertiveness in expressing opinions – **Reading** biographies/autobiographies – **Writing** – note-making – formal letters – inviting guests – acceptance/declining letters - **Language Development** – degrees of comparison - numerical adjectives – embedded sentences

### UNITY GROUP DISCUSSION AND JOB APPLICATION

9

**Listening** – Listening - classroom lectures – recommending suggestions & solutions – **Speaking** – participating in group discussion – learning GD strategies – **Reading** – journal articles - Writing – Job application – cover letter - résumé preparation – **Language Development** – purpose statement – editing – verbal analogies.

**TOTAL: 45 PERIODS** 

### **TEXT BOOKS:**

1. Board of editors. Fluency in English: A Course book for Engineering and Technology. Orient Blackswan, Hyderabad 2016.

 Ashraf Rizvi. M, Effective Technical Communication. 2nd ed. McGraw Hill, New Delhi, 2018.

### **REFERENCES**

- 1. Bailey, Stephen. Academic Writing: A Practical Guide for Students. Routledge, New York, 2011.
- 2. Raman, Meenakshi and Sharma, Sangeetha. Technical Communication Principles and Practice. Oxford University Press, New Delhi, 2014.
- Muralikrishnan& Mishra Sunitha, Communication skills for Engineers 2nd ed. Pearson, Tamilnadu, India 2011. P. Kiranmai and Rajeevan, Geetha. Basic Communication Skills, Foundation Books, New Delhi, 2013.
- 4. Suresh Kumar, E. Engineering English. Orient Blackswan, Hyderabad, 2015
- 5. Richards, Jack C. Interchange Students' Book 2. Cambridge University Press, New Delhi, 2015.

#### WEB REFERENCES:

- 1. https://swayam.gov.in/nd1\_noc20\_hs21/preview
- 2. https://nptel.ac.in/content/storage2/nptel\_data3/html/mhrd/ict/text/109106122/lec1.pdf
- 3. https://freevideolectures.com/course/3250/introduction-to-film-studies/10

#### ONLINE RESOURCES

- 1. https://www.ef.com/wwen/english-resources/
- 2. https://www.smilesforlearning.org/gclid=EAIaIQobChMI49DF9 bnd6AIVSY6PCh1d\_gV9EAAYASAAEgIBPvD\_BwE.

### **OUTCOMES:**

# Upon completion of the course, the student should be able to

- 1. Define technical terms with the correct use of grammar (K1)
- 2 Identify new words, phrases, idioms and summarize articles/ write ups effectively (K2)
- 3 Pronounce words correctly, speak fluently and share opinions and suggestions effectively in conversations, debates and discussions (K3)
- 4 Construct reports convincingly and write official letters emphatically (K3)
- 5 Communicate confidently while speaking and writing by employing language strategies (K2)

6 Adapt group behavior, execute their role as a contributing team member and prepare winning job applications (K3)

### CO - PO MAPPING:

	PO1	PO2	PO3	PO4	PO5	PO6	P07	PO8	PO9	PO10	PO11	PO12
CO1	-	-	-	-	-	-	-	-	2	3	1	2
CO2	-	2	-	-	-	-	-	-	2	3	1	1
CO3	-	-	-	1	-	-	-	2	2	3	1	1
CO4	1	1		1	1	2	1	3	2	3	2	2
CO5	1	1		1	1	1	•	1	2	3	2	2
CO6	•	-	-	-	-		-	2	2	3	1	2

# **SEMESTER - II**

20BSPH203	PHYSICS FOR INFORMATION SCIENCE	L	Т	Р	С	
SDG NO. 4	PHISICS FOR INFORMATION SCIENCE	3	0	0	3	

### **OBIECTIVES:**

- To understand the essential principles of physics of conducting materials, superconducting and optical properties of materials
- To educate the basic principles of semiconductor device and electron transport properties
- To become proficient in magnetic materials
- To acquire the basic working of nanoelectronic devices

#### UNIT I CONDUCTING MATERIALS

9

Classical free electron theory - Expression for electrical conductivity - Thermal conductivity expression - Wiedemann-Franz law - Success and failures - Electrons in metals - Motion of a particle in a three dimensional box (Quantum Mechanical Approach) - degenerate states - Fermi- Dirac statistics - Density of energy states - Electron in periodic potential - Energy bands in solids - Tight binding approximation - Electron effective mass - Concept of hole.

### **UNIT II SEMICONDUCTOR MATERIALS**

9

Intrinsic Semiconductors - Direct and indirect band gap semiconductors - Carrier concentration in intrinsic semiconductors - extrinsic semiconductors -

Carrier concentration in N-type & P-type semiconductors - Variation of carrier concentration with temperature - Variation of Fermi level with temperature and impurity concentration - Carrier transport in Semiconductor: random motion, drift, mobility and diffusion - Hall effect and devices - Ohmic contacts - Schottky diode.

#### UNIT III MAGNETIC PROPERTIES OF MATERIALS

9

Magnetic dipole moment - atomic magnetic moments - magnetic permeability and susceptibility - Magnetic material classification: diamagnetism - paramagnetism - ferromagnetism - antiferromagnetism - ferrimagnetism - Ferromagnetism: origin and exchange interaction - Domain Theory - M versus H behaviour - Hard and soft magnetic materials - applications - Magnetic principle in computer data storage - Magnetic hard disc - GMR sensor.

## UNIT IV SUPERCONDUCTING & OPTICAL PROPERTIES OF MATERIALS 9

Super conductivity - Type-I and Type-II superconductors - Properties and applications - Classification of optical materials - Carrier generation and recombination processes - Photo current in a P-N diode - Solar cell - LED - Organic LED - Optical data storage techniques and devices.

#### **UNIT V NANO DEVICES**

9

Introduction - Size dependence of Fermi energy - Quantum confinement - Quantum structures - Density of states in quantum well, quantum wire and quantum dot structure - Band gap of nanomaterials - Tunneling: single electron phenomena and single electron transistor - Quantum dot laser - Carbon nanotubes: Properties and applications.

**TOTAL: 45 PERIODS** 

### **TEXT BOOKS:**

- 1. Jasprit Singh, "Semiconductor Devices: Basic Principles", Wiley 2012.
- 2. Kasap, S.O., "Principles of Electronic Materials and Devices", McGraw-HillEducation, 2017.
- 3. Kittel, C., "Introduction to Solid State Physics", Wiley, 2018.
- 4. S.O.Pillai, "Solid State Physics, New Academic Science", 2017.
- 5. D.K.Bhattacharya & PoonamTandon., "Physics for Information Science and Electronics Engineering", Oxford Higher Education", 2017.

#### **REFERENCES:**

- 1. Garcia, N. & Damask, A., "Physics for Computer Science Students", Springer-Verlag, 2012.
- 2. Hanson, G.W., "Fundamentals of Nanoelectronics", Pearson Education, 2009.  $\mid$  35  $\mid$

3. Rogers, B., Adams, J. &Pennathur, S., "Nanotechnology: Understanding Small Systems", CRC Press, 2014.

#### **OUTCOMES:**

### At the end of the course, the students should able to

- 1. Understand the basic concepts of free electron theory of solids and apply it to determine the conducting properties, carrier concentration and effective mass of an electron in conductors (K2)
- 2. Illustrate the various types of semiconductors based on band gap energy and doping, expression for carrier concentration, Fermi energy and their variations (K2)
- 3. Apply the suitable semiconducting materials for Hall device, Schottky and tunnel diode fabrication and acquire the basic knowledge of magnetic materials and its classification (K3)
- 4. Gain the knowledge on the types of superconducting and optical materials, properties of superconductors, mechanism of carrier generation and recombination in optical data storage devices (K2)
- 5. Apply the semiconducting, ferrimagnetic and superconducting materials in optical devices, data storage devices and magnetic levitation (K3)
- 6. Understand the basics of 1D, 2D, 3D quantum structures, single electron transport, carbon nanotubes and its applications (K3)

### CO-PO MAPPING:

	PO1	PO2	PO3	PO4	PO5	PO6	P07	PO8	PO9	PO10	PO11	PO12
CO1	3	3	-	-	3	-	-	1	-	,	-	1
CO2	3	3	-	-	3	-	2		-	1	-	3
CO3	3	3	-	2	3	-	3	-	-	-	-	2
CO4	3	3	3	2	3	1	3	1	1	1	1	3
CO5	3	3	3	3	3	1	3	1	1	1	-	3
CO6	3	3	3	2	3	1	1	1	1	1	1	1

# **SEMESTER - II**

20BSCY201	ENVIRONMENTAL SCIENCE	L	Т	Р	С
SDG NO. 4,17	AND ENGINEERING	3	0	0	3

### **OBJECTIVES:**

- To study the nature and facts about environment
- To find and implement scientific, technological, economic and political solutions to environmental problems
- To study the interrelationship between living organism and environment
- To provide the importance of environment by assessing its impact on the human world; envision the surrounding environment, its functions and its value
- To study the integrated themes and biodiversity, natural resources, pollution control and waste management.

### UNIT I ENVIRONMENT, ECOSYSTEMS AND BIODIVERSITY 9

Definition, scope and importance of environment – need for public awareness – Ecosystem: concept of an ecosystem – structure and functions of an ecosystem – Biotic and abiotic components – Biogeochemical cycle (C, N & P) – energy flow in the ecosystem – food chains, food webs and ecological pyramids – ecological succession - keystone species. Introduction to biodiversity definition: genetic, species and ecosystem diversity – values of biodiversity – IUCN Red list species classification - endemic, endangered, rare, vulnerable, extinct and exotic species – Biodiversity at global, national and local levels – India as a mega-diversity nation – hot-spots of biodiversity – threats to biodiversity – man-wildlife conflicts. Conservation of biodiversity: In-situ and ex-situ conservation of biodiversity. Field study of Terrestrial (Forest, Grassland, Desert) and Aquatic ecosystem (Pond, Lake, River, Estuary and Marine)

### UNIT II ENVIRONMENTAL POLLUTION

9

Definition – causes, effects and control measures of: Air pollution, Water pollution, Soil pollution Marine pollution, Noise pollution, Thermal pollution and Nuclear pollution – solid waste management: causes, effects and control measures of municipal solid wastes (MSW) – role of an individual in prevention of pollution – Case studies related to environmental pollution.

Disaster management: floods, earthquake, cyclone and landslides – nuclear holocaust – Case studies.

9

#### UNIT III NATURAL RESOURCES

Forest resources: Use and over – exploitation, deforestation – Land resources: land degradation, man induced landslides, soil erosion and desertification – Water resources: Use and over-utilization of surface and groundwater – damsbenefits and problems, conflicts over water – Mineral resources: Environmental effects of extracting and using mineral resources – Food resources: World food problems, changes caused by agriculture and overgrazing, effects of modern agriculture – fertilizer – pesticide problems, water logging and salinity. Energy resources: Renewable energy (Solar energy, Wind energy, Tidal energy, Geothermal energy, OTE, Biomass energy) and non renewable energy (Coal, Petroleum, Nuclear energy) sources. – role of an individual in conservation of natural resources. Case studies – timber extraction, mining, dams and their effects on forests and tribal people.

### UNIT IV SOCIAL ISSUES AND THE ENVIRONMENT

10

Atmospheric Chemistry - Composition and structure of atmosphere. Climate change - greenhouse effect- role of greenhouse gases on global warming. Chemical and photochemical reactions in the atmosphere - Formation of smog, PAN, acid rain (causes, effect and control measures). Oxygen and ozone chemistry - Ozone layer depletion (causes, effect and control measures). environmental ethics: Issues and possible solutions - Green chemistry - 12 principles of green chemistry.

Urbanisation - Urban problems related to energy - Water conservation: rain water harvesting, watershed management – resettlement and rehabilitation of people; its problems and concerns - case studies. Environment Legislations and Laws: Environment (protection) act – 1986. Air (Prevention and Control of Pollution) act – Water (Prevention and control of Pollution) act – Wildlife protection act – Forest conservation act. Biomedical Waste(Management and Handling rules):1998 and amendments- scheme of labelling of environmentally friendly products (Ecomark) - Issues involved in enforcement of environmental legislation - central and state pollution control boards, role of non-governmental organization – Public awareness - Environmental Impact Assessment (EIA).

### UNIT V HUMAN POPULATION AND THE ENVIRONMENT

8

Population growth, variation among nations – population explosion – family welfare programme – women and child welfare environment and human health – HIV / AIDS – Role of Information Technology in environment and Human health – Case studies – human rights – value education – Sustainable Development – Need for sustainable development – concept – 17 SDG goals – 8 Millennium Development Goals(MDG).

**TOTAL: 45 PERIODS** 

#### **TEXTBOOKS:**

- 1. Benny Joseph, 'Environmental Science and Engineering', Tata McGraw-Hill, New Delhi, 2006.
- 2. Gilbert M.Masters, 'Introduction to Environmental Engineering and Science', 2nd edition, Pearson Education, 2004.
- 3. Ravikrishnan A, 'Environmental Science and Engineering', Sri Krishna Hitech Publishing Company Pvt. Ltd, Revised Edition 2020.

#### REFERENCES:

- Dharmendra S. Sengar, "Environmental law", Prentice hall of India Pvt Ltd, New Delhi, 2007.
- 2. Erach Bharucha, "Textbook of Environmental Studies", Universities Press(I) Pvt Ltd., Hydrabad, 2015.
- 3. G. Tyler Miller and Scott E. Spoolman, "Environmental Science", Cengage Learning India Pvt. Ltd., Delhi, 2014.
- 4. Rajagopalan. R, "Environmental Studies-From Crisis to Cure", Oxford University Press, 2005.

### **OUTCOMES:**

### Upon successful completion of this course, student should be able to

- 1. Explain the different components of environment, structure and function of an ecosystem, importance of biodiversity and its conservation. (K1)
- 2. Aware about problems of environmental pollution, its impact on human and ecosystem, control measures and basic concepts in Disaster Management. (K2)
- 3. Disseminate the need for the natural resources and its application to meet the modern requirements and the necessity of its conservation. (K2)
- 4. Illustrate the various aspects of atmospheric chemistry with a focus on climate change and recognize the principles of green chemistry. Describe suitable scientific, technological solutions and Protection Acts to eradicate social and environmental issues. (K2)
- Recognize the need for population control measures and the environmental based value education concepts to achieve the Sustainable Development Goals. (K2)

#### CO-POMAPPING:

	PO1	PO2	PO3	PO4	PO5	PO6	PO7	PO8	PO9	PO10	PO11	PO12
CO1	1	1	-	-	-	1	2	-	1	1	-	2
CO2	2	2	2	-	2	2	3	1	2	2	-	2
CO3	1	1	1	1	-	1	1	-	1	2	-	1
CO4	2	2	2	1	2	1	1	-	1	1	1	1
CO5	1	1	1	1	1	1	1	1	1	1	1	1

## **SEMESTER - II**

20ESIT202	PYTHON PROGRAMMING	L	Т	Р	С
SDG NO. 4&9	PTIHON PROGRAMMING	3	0	0	3

### **OBJECTIVES:**

- To develop simple Python programs with conditionals and loops
- To define Python functions and to implement lists, tuples, dictionaries and sets
- To perform file operations and understand 00 concepts in Python
- To understand NumPy, Pandas and Matplotlib

#### UNIT I BASICS OF PYTHON PROGRAMMING

9

Introduction to Python – Literals – Variables and Identifiers – Data Types – Input Operation – Comments – Reserved words – Indentation – Operators and Expressions - Conditionals: Boolean values and operators - conditional if - alternative if - chained conditional - Iteration - Illustrative programs: Evaluation of expressions - String Operations - Circulate the values of n variables - Square root (Newton's method) - GCD - Sum an Array of Numbers.

#### UNIT II STRING, LISTS, TUPLES, DICTIONARIES, SETS

9

**Strings:** String slices - Immutability - String functions and methods - String module - Lists: List operations - List slices - List methods - List loop - Mutability - Aliasing - Cloning lists - List parameters - Tuples: Tuple assignment - Tuple as return value.

**Dictionaries:** Operations and Methods - Advanced list processing - List comprehension - Sets: Creating Sets - Operations and methods - Set comprehension - Illustrative programs: Linear search - Binary search - Selection sort - Insertion sort - Merge sort.

### UNIT III FUNCTIONS, MODULES, PACKAGES

Functions - definition and use - Flow of execution - Parameters and arguments - Fruitful functions: Return values - Parameters - Local and global scope - Function composition - Recursion - Modules - from import statement - Name of Module - Making your own modules - Packages - Packages in Python - Standard Library Modules - Globals(), Locals() and Reload(); Illustrative programs: Fibonacci series using functions - Arithmetic operations using module - Area of different shapes using packages.

### UNIT IV FILES, EXCEPTIONS, CLASSES AND OBJECTS

9

Files and exception: Text files - Reading and writing files - Format operator - Command line arguments - Errors and exceptions - Handling exceptions - Classes and Objects: Defining classes - Creating Objects - Data abstraction - Class constructor - Class variables and Object variables - Public and Private data members - Private Methods; Illustrative programs: Word count - Copy file - Creating user defined exception - Creating student class and object.

### UNIT V NUMPY, PANDAS, MATPLOTLIB

9

Introduction - Basics of NumPy - N-dimensional Array in NumPy - Methods and Properties - Basics of SciPy - Broadcasting in NumPy Array Operations - Array Indexing in NumPy, Pandas - Introduction - Series - DataFrame - Matplotlib - Basics - Figures and Axes - Method subplot() - Axis container Illustrative Programs: Multiplying a Matrix by a Vector, Solving Linear System of Equations - Using Pandas to Open CSV files - Creating a Single plot.

**TOTAL: 45 PERIODS** 

#### **TEXT BOOKS:**

- 1. Reema Thareja, "Python Programming Using Problem Solving Approach", Oxford University Press 2018.
- 2. Anurag Gupta, G.P. Biswas, "Python Programming: Problem Solving, Packages and Libraries", McGrawHill, 2020.

#### REFERENCES:

- Allen B. Downey, "Think Python: How to Think Like a Computer Scientist", Second edition, Updated for Python 3, Shroff/O'Reilly Publishers, 2016
- 2. Guido van Rossum and Fred L. Drake Jr, "An Introduction to Python Revised and updated for Python 3.2", Network Theory Ltd., 2011.
- 3. John V Guttag, "Introduction to Computation and Programming Using Python", Revised and expanded Edition, MIT Press, 2013
- 4. Robert Sedgewick, Kevin Wayne, Robert Dondero, "Introduction to Programming in Python: An Inter-disciplinary Approach", Pearson India Education Services Pvt. Ltd., 2016.

- 5. Timothy A. Budd, "Exploring Python", Mc-Graw Hill Education (India) Private Ltd., 2015.
- 6. Kenneth A. Lambert, "Fundamentals of Python: First Programs", CENGAGE Learning, 2012.
- 7. Charles Dierbach, "Introduction to Computer Science using Python: A Computational Problem-Solving Focus", Wiley India Edition, 2013.
- 8. Paul Gries, Jennifer Campbell and Jason Montojo, "Practical Programming: An Introduction to Computer Science using Python 3", Second edition, Pragmatic Programmers, LLC, 2013.

#### **WEB REFERENCES:**

- 1. http://greenteapress.com/wp/think-python/
- 2. www.docs.python.org
- 3. https://nptel.ac.in/courses/106/106/106106182/

#### **OUTCOMES:**

### Upon completion of the course, the student should be able to

- 1. Understand the syntax and semantics, string operations of python programming language (K2)
- 2. Develop python programs using control flow statements.(K3)
- 3. Construct various Data structures to develop python programs. (K3)
- 4. Illustrate the concepts of Functions, Modules and Packages in Python.(K3)
- 5. Understand the concepts of Object Oriented Programming, files and Exception handling. (K2)
- 6. Examine various problem solving concepts in python to develop real time applications.(K4)

### CO-PO, PSO MAPPING:

	P01	PO2	PO3	P04	PO5	P06	P07	PO8	PO9	PO10	PO11	PO12	PSO1	PSO2
CO1	3	3	3	3	3	1	1	0	0	1	0	1	2	2
CO2	3	3	3	3	3	1	0	0	0	0	0	1	2	2
CO3	3	3	3	3	3	2	1	0	0	0	0	1	2	2
CO4	3	3	3	3	3	2	1	0	0	0	0	1	2	2
CO5	3	3	3	3	3	2	2	1	0	2	0	2	3	3
C06	3	3	3	3	3	3	3	2	3	2	3	2	3	3

# **SEMESTER - II**

20ESIT203	DIGITAL PRINCIPLES AND	L	Т	Р	С
SDG NO. 4 & 9	SYSTEM DESIGN	2	1	0	3

### **OBJECTIVES:**

- To analyze and design combinational circuits
- To analyze and design synchronous and asynchronous sequential circuits
- To understand Programmable Logic Devices
- To write HDL code for combinational and sequential circuits

#### UNIT I BOOLEAN ALGEBRA AND LOGIC GATES

9

Number Systems – Arithmetic Operations – Binary Codes- Boolean Algebra and Logic Gates – Theorems and Properties of Boolean Algebra – Boolean Functions – Canonical and Standard Forms – Simplification of Boolean Functions using Karnaugh Map – Logic Gates – NAND and NOR Implementations.

### UNIT II COMBINATIONAL LOGIC

9

Combinational Circuits – Analysis and Design Procedures – Binary Adder-Subtractor – Decimal Adder – Binary Multiplier – Magnitude Comparator – Decoders – Encoders – Multiplexers – Introduction to HDL – HDL Models of Combinational circuits.

### UNIT III SYNCHRONOUS SEQUENTIAL LOGIC

q

Sequential Circuits – Storage Elements: Latches , Flip-Flops – Analysis of Clocked Sequential Circuits – State Reduction and Assignment – Design Procedure – Registers and Counters – HDL Models of Sequential Circuits.

### UNIT IV ASYNCHRONOUS SEQUENTIAL LOGIC

9

Analysis and Design of Asynchronous Sequential Circuits – Reduction of State and Flow Tables – Race-free State Assignment – Hazards.

#### UNIT V MEMORY AND PROGRAMMABLE LOGIC

9

RAM – Memory Decoding – Error Detection and Correction – ROM – Programmable Logic Array – Programmable Array Logic – Sequential Programmable Devices.

**TOTAL: 45 PERIODS** 

#### **TEXT BOOKS:**

1. M. Morris R. Mano, Michael D. Ciletti, "Digital Design: With an Introduction to the Verilog HDL, VHDL, and SystemVerilog", 6th Edition, Pearson Education, 2017.

#### REFERENCES:

- 1. G. K. Kharate, "Digital Electronics", Oxford University Press, 2010
- 2. John F. Wakerly, "Digital Design Principles and Practices", Fifth Edition, Pearson Education, 2017.
- 3. Charles H. Roth Jr, Larry L. Kinney, "Fundamentals of Logic Design", Sixth Edition, CENGAGE Learning, 2013
- 4. Donald D. Givone, "Digital Principles and Design", Tata Mc Graw Hill, 2003.

#### **ONLINE RESOURCES:**

- https://ocw.mit.edu/courses/online-textbooks/
- 2. https://nptel.ac.in/courses/117105080/

### **OUTCOMES:**

## Upon completion of the course, the student should be able to

- 1. Understanding Boolean algebra, number systems and simplify Boolean functions using Kmap. (K2)
- 2. Understand the Combinational and sequential Circuits. (K2)
- Demonstrate the use of Combinational Circuits and Sequential circuits (K3)
- 4. Interpret the designs using Programmable Logic Devices. (K3)
- 5. Apply HDL code for combinational and Sequential Circuits. (K3)
- $6. \ \ Interpret and trouble shoot logic circuits. (K3)$

### CO - PO, PSO MAPPING:

	P01	P02	PO3	P04	P05	P06	P07	P08	PO9	PO10	PO11	PO12	PSO1	PSO2
CO1	3	-	-	-	-	-	-	-	-	-	-	3	-	-
CO2	-	2	-	-	-	-	-	-	-	-	3	1	-	-
CO3	-	2	3	-	-	-	-	-	-	-	3	1	-	-
CO4	-	-	-	-	-	-	-	-	-	-	3	-	-	-
CO5	-	-	-	-	1	-	-	-	-	-	-	2	-	-
C06	-	-	-	-	-	-	-	-	-	-	3	-	-	-

# **SEMESTER - II**

20ESPL201	PYTHON PROGRAMMING	L	Т	Р	С
SDG NO. 4	LABORATORY	0	0	3	1.5

### **OBJECTIVES:**

- Develop Python programs with conditionals, loops and functions
- Represent compound data using Python lists, tuples, dictionaries
- Read and write data from/to files in Python
- Implement NumPy, Pandas, Matplotlib libraries

### LIST OF EXPERIMENTS:

- 1 Compute the GCD of two numbers
- 2 Find the maximum and minimum of a list of numbers
- 3 Linear search and Binary search
- 4 Selection sort, Insertion sort
- 5 Merge sort, Quick Sort
- 6 First n prime numbers
- 7 Multiply matrices
- 8 Programs that take command line arguments (word count)
- 9 Find the most frequent words in a text read from a file
- 10 Exception Handling License Process
- 11 Classes and Objects Student class
- 12 Solving Linear System of Equations
- 13 Using Pandas to Open csv files
- 14 Creating a Single plot
- 15 Creating Scatter plot, Histogram

**TOTAL: 45 PERIODS** 

## LAB REQUIREMENTS

Python 3

### **OUTCOMES**

# On completion of the laboratory course, the student should be able to

- 1. Illustrate simple programs for describing the syntax, semantics and control flow statements. [K3]
- 2. Describe the core data structures like String, lists, dictionaries, tuples and sets in Python to store, process and sort the data. [K2]
- 3. Interpret the concepts of functions, modules and packages in Python. [K3]
- 4. Illustrate the applications of python libraries. [K3]

- 5. Describe the file manipulation and its operations. [K2]
- 6. Demonstrate exceptions and classes and objects for any real time applications. [K3]

### **CO-PO, PSO MAPPING:**

	P01	PO2	PO3	PO4	PO5	PO6	P07	PO8	PO9	PO10	P011	PO12	PSO1	PSO2
CO1	-	1	2	1	2	-	-	-	1	-	3	3	-	1
CO2	1	2	3	3	3	2	1	1	1	1	1	3	1	2
CO3	-	1	3	3	2	1	-	-	-	-	1	3	-	1
CO4	1	2	3	3	2	-	-	-	-	-	1	3	1	2
CO5	-	-	3	3	2	-	1	1	1	1	2	3	1	-
C06	-	-	3	3	2	-	-	1	-	-	2	3	-	-

# **SEMESTER - II**

20ESPL202	DIGITAL LABORATORY	L	Т	Р	С
SDG NO. 4 & 9	DIGITAL LABORATORY	0	0	3	1.5

### **OBJECTIVES:**

- To design and implement the various combinational circuits
- To design and implement combinational circuits using MSI devices
- To design and implement sequential circuits
- $\bullet \ \ To \, understand \, and \, code \, with \, HDL \, programming$

#### LIST OF EXPERIMENTS

- 1. Verification of Boolean Theorems using basic gates
- 2. Design and implementation of combinational circuits using basic gates for arbitrary functions, code converters
- 3. Design and implement Half/Full Adder and Subtractor
- 4. Design and implement combinational circuits using MSI devices:
  - a) 4 bit binary adder/subractor
  - b) Parity generator/checker
  - c) Magnitude comparator
- 5. Application using multiplexers

- 6. Design and implement shift-registers
- 7. Design and implement synchronous counters
- 8. Design and implement asynchronous counter
- 9. Coding combinational circuits using HDL
- 10. Coding sequential circuits using HDL
- 11. Design and implementation of a simple digital system (Mini Project)

### LAB REQUIREMENTS:

### **HARDWARE:**

DIGITAL TRAINER KITS

DIGITAL IC's required for the experiments in sufficient numbers

### **SOFTWARE:**

HDL, Verilog simulator

# **TOTAL: 45 PERIODS**

#### **OUTCOMES**

### On completion of the laboratory course, the student should be able to

- 1. Implement simplified combinational circuits using basic logic gates. (K6)
- 2. Implement combinational circuits using MSI devices. (K6)
- 3. Implement sequential circuits like registers and counters.(K6)
- 4. Simulate combinational and sequential circuits using HDL.(K4)
- 5. Implement designs using Programmable Logic Devices. (K6)
- 6. Design and implementation of a simple digital system.(K6)

### CO-PO, PSO MAPPING:

	P01	PO2	PO3	PO4	PO5	P06	P07	P08	PO9	PO10	P011	PO12	PSO1	PSO2
CO1	2	3	3	2	2	1	1	-	2	2		2	1	1
CO2	3	3	3	2	3	2	1	1	2	2	2	3	1	1
CO3	2	3	3	3	3	2	2	1	2	2	2	3	1	1
CO4	3	3	3	3	3	2	2	1	3	3	3	3	1	1
CO5	2	3	3	2	2	-	-	2	- 1	2	2	2	1	1
C06	2	3	3	2	2	1	-	-	2	2	3	2	1	1

Syllabus	/ CSE
----------	-------

# **SEMESTER - II**

20ESGE201	ENGINEERING PRACTICES	L	Т	Р	С
SDG NO. 4,9,12	LABORATORY	0	0	3	1.5

### **OBJECTIVES:**

 To provide exposure to the students with hands on experience on various basic engineering practices in Electrical and Electronics Engineering, Civil and Mechanical Engineering

#### ELECTRICAL ENGINEERING PRACTICE

- 1. Residential house wiring using switches, fuse, indicator, lamp and energy meter.
- 2. Fluorescent lamp wiring.
- 3. Stair case wiring.
- Measurement of electrical quantities voltage, current, power & power factor in RLC circuit.
- 5. Measurement of energy using single phase energy meter.
- 6. Measurement of resistance to earth of electrical equipment.

#### **ELECTRONICS ENGINEERING PRACTICE**

- 1. Study of Electronic components and equipments Resistor, colour coding measurement of AC signal parameter (peak-peak, rms period, frequency) using CRO.
- 2. Study of logic gates AND, OR, EX-OR and NOT.
- 3. Generation of Clock Signal.
- 4. Soldering practice Components, Devices and Circuits Using general purpose PCB.
- 5. Measurement of ripple factor of HWR and FWR.

### CIVIL ENGINEERING PRACTICE

### **Buildings:**

Study of plumbing and carpentry components of residential and industrial buildings, safety aspects.

# **Plumbing Works:**

1. Study of pipeline joints, its location and functions: valves, taps, couplings, unions, reducers, elbows in household fittings.

- 2. Study of pipe connections requirements for pumps and turbines.
- 3. Preparation of plumbing line sketches for water supply and sewage works.
- 4. Hands-on-exercise: Basic pipe connections Mixed pipe material connection Pipe connections with different joining components.
- 5. Demonstration of plumbing requirements of high-rise buildings.

## Carpentry using Power Tools only:

- 1. Study of the joints in roofs, doors, windows and furniture.
- 2. Hands-on-exercise: Wood work, joints by sawing, planing and cutting.

### MECHANICAL ENGINEERING PRACTICE

### Welding:

- 1. Preparation of butt joints, lap joints and T- joints by Shielded metal arc welding.
- 2. Gas welding practice.

### **Basic Machining:**

- 1. Simple Turning and Taper turning.
- Drilling Practice.

### Sheet Metal Work:

- 1. Forming & Bending.
- 2. Model making Trays and funnels.
- 3. Different type of joints.

# Machine assembly practice:

- 1. Study of centrifugal pump.
- 2. Study of air conditioner.

#### **Demonstration on:**

- 1. Smithy operations, upsetting, swaging, setting down and bending. Example Exercise Production of hexagonal headed bolt.
- 2. Foundry operations like mould preparation for gear and step cone pulley.
- $3. \ \ Fitting-Exercises-Preparation of square fitting and V-fitting models.$

**Total: 45 PERIODS** 

Syllabus / CSE

# LIST OF EQUIPMENT FOR A BATCH OF 30 STUDENTS

1 1	Electrical	J
	Electrical	450.
1	Assorted electrical components for house wiring	15 Sets
2	Electrical measuring instruments	10 Sets
3	Study purpose items:	
	Iron box, fan and regulator, emergency lamp	1 Each
4	Megger (250V/500V)	1 No
5	Power Tools:	
	Range Finder	2 Nos
	Digital Live-wire detector	2 Nos
2.1	Electronics	
1	Soldering guns	10 Nos
2	Assorted electronic components for making circuits	50 Nos
3	Small PCBs	10 Nos
4	Multimeters	10 Nos
Т	Multimeters	10 1103
3.	Civil	
1	Assorted components for plumbing consisting of metallic	
	pipes, plastic pipes, flexible pipes, couplings, unions, elbows,	
	plugs and other fittings.	15 Sets
2	Carpentry vice (fitted to work bench)	15 Nos
3	Standard woodworking tools	15 Sets
4	Models of industrial trusses, door joints, furniture joints	5 each
5	Power Tools:	
	Rotary Hammer	2 Nos
	Demolition Hammer	2 Nos
	Circular Saw	2 Nos
	Planer	2 Nos
	Hand Drilling Machine	2 Nos
	Jigsaw	2 Nos
4. 1	Mechanical	
1	Arc welding transformer with cables and holders	5 Nos
2	Welding booth with exhaust facility	5 Nos
3	Welding accessories like welding shield, chipping hammer,	5 1103
J	wire brush, etc	5 Sets
4	Oxygen and acetylene gas cylinders, blow pipe and other	5 5005
r	welding outfit.	2 Nos
5	Centre lathe	2 Nos
J	Contro munic	4 1103

		Syllabus / CSE
6	Hearth furnace, anvil and smithy tools	2 Sets
7	Moulding table, foundry tools	2 Sets
8	Power Tool: Angle Grinder	2 Nos
9	Study-purpose items: centrifugal pump, air-conditione	r 1 each

#### **OUTCOMES:**

## Upon completion of the course, the students should be able to

- 1. Elaborate on the components, gates, soldering practices. Calculate electrical parameters such as voltage, current, resistance and power. (K1)
- 2. Design and implement Rectifier and Timer circuits (K2)
- 3. Measure the electrical energy by single phase and three phase energy meters. (K2)
- 4. Prepare the carpentry and plumbing joints. (K2)
- 5. Perform different types of welding joints and sheet metal works (K2)
- 6. Perform different machining operations in lathe and drilling. (K2)

### **CO - PO MAPPING:**

	PO1	PO2	PO3	PO4	PO5	PO6	P07	PO8	PO9	PO10	PO11	PO12
CO1	3	2	1	1	2	1	-	-	1	1	1	1
CO2	3	2	1	1	2	1	-	-	1	1	1	1
CO3	2	2	1	1	1	1	-	-	1	1	1	1
CO4	1	1	1	-	-	2	-	-	1	1	1	2
CO5	2	1	1	1	1	1	1	1	1	1	1	2
CO6	2	1	1	-	-	1	-	1	1	1	1	2

# **SEMESTER - II**

20TPHS201	SKILL ENHANCEMENT	L	Т	Р	С
SDG NO. 4&5	SKILL ENHANCEMENT	0	0	2	1

### **OBJECTIVES:**

- To understand the nuances in resume building
- To explore various virtual meeting tools
- To gain knowledge about online certification courses
- To develop knowledge in Google Suite products
- To enhance presentation skills

### UNIT I RESUME BUILDING

6

Your Strength, Projects, Internship, Paper Presentation, uploading your coding in github, Introduction to HackerRank, HackerEarth virtual online assessment (Auto Proctored) (Practicals - Construct a resume, Register for a online Mock Assessment / Contest)

### UNIT II VIRTUAL MEETINGS

6

Basic Etiquette of virtual meeting – Introduction to Skype - Zoom - Webex - Google Meet - Gotowebinar - Jio meet – Screen Share - Jamboard - Feedback polling - Chatbox

(Practicals - Accept and Register for a mock class to attend - How to host a meeting).

#### UNIT III ONLINE LEARNING

6

Online Certification - Coursera - Udemy - Edx - Cisco - Online Practice Platforms - SkillRack - Myslate - FACEprep - BYTS - aptimithra - Contest Registrations - TCS Campus Commune - HackwithInfy, InfyTQ - Virtusa NurualHack - Mindtree Osmosis - Online assessment - AMCAT-PGPA.

(Practicals - Campus Commune Registration, Coursera registration - Mock Registration (KAAR Technologies as sample).

#### UNITIV GOOGLESUITE

8

Define google suite - Benefits of google suite - Google Search - Sheet - Docs - Forms - Calender - Drive - Slide - Translate - Duo - Earch - Maps - Hangouts-Sites - Books - Blogger

(Practicals – Create google sheets and share - Create google Forms and share, Create Google Slide and share, Google drive creation and share (Knowledge of Rights), Create poll and share.

#### UNITY PRESENTATION SKILLS

4

Email Writing – Group Discussion - Power Point Presentation (Practicals - Create a self SWOT Analysis report. A PowerPoint Slide Preparation)

**TOTAL: 30 PERIODS** 

#### **WEB REFERENCES:**

### **Unit I: Resume Building:**

- https://zety.com/blog/resume-tips
- 2. https://resumegenius.com/blog/resume-help/how-to-write-a-resume
- 3. https://www.hackerearth.com/recruit/
- 4. https://www.hackerrank.com/about-us

### Unit-II:Virtual Meetings

- 1. https://www.claphamschool.org/our-community/blog/online-learning-etiquette-guide-14-principles-to-guide-students
- 2. https://online.hbs.edu/blog/post/virtual-interview-tips?c1=GAW\_SE\_NW&source=IN\_GEN\_DSA&cr2=search\_--\_nw\_--in\_--dsa\_--\_general&kw=dsa\_--\_general& cr5=459341920955&cr7=c&gclid=Cj0KCQjw8fr7BRDSARIsAK0Qqr4dRRbboL3kltrwDsr7hm8oIHtN5dfjD3NIFZULuzNwEXxhjpNFQ2caApn5EALw\_wcB
- 3. https://hygger.io/blog/top-10-best-group-meeting-apps-business/
- 4. https://www.zdnet.com/article/best-video-conferencing-software-and-services-for-business/

## Unit-III:Online Learning

- 1. https://www.coursera.org/browse
- 2. https://support.udemy.com/hc/en-us/articles/229603868-Certificate-of-Completion
- 3. https://www.edx.org/course/how-to-learn-online
- https://www.cisco.com/c/en/us/training-events/trainingcertifications/certifications.html
- 5. https://campuscommune.tcs.com/en-in/intro
- 6. https://www.freshersnow.com/tcs-campus-commune-registration/
- 7. https://www.infosys.com/careers/hackwithinfy.html
- $8. \quad https://www.mindtree.com/blog/osmosis-2013-my-experiences$
- 9. https://www.myamcat.com/knowing-amcat
- 10. https://www.admitkard.com/blog/2020/02/06/amcat/

### **Unit IV: Google Suite**

- https://www.inmotionhosting.com/blog/what-is-g-suite-and-why-should-i-consider-using-it/
- 2. https://en.wikipedia.org/wiki/G\_Suite
- 3. https://blog.hubspot.com/marketing/google-suite
- 4. https://kinsta.com/blog/g-suite/

### Unit V: Presentation Skills

- 1. https://www.mindtools.com/CommSkll/EmailCommunication.htm
- 2. https://www.grammarly.com/blog/email-writing-tips/
- https://business.tutsplus.com/articles/how-to-write-a-formal-emailcms-29793
- 4. https://www.softwaretestinghelp.com/how-to-crack-the-gd/
- 5. https://www.mbauniverse.com/group-discussion/tips
- 6. https://slidemodel.com/23-powerpoint-presentation-tips-creating-engaging-interactive-presentations/
- https://business.tutsplus.com/articles/37-effective-powerpointpresentation-tips--cms-25421
- 8 https://blog.prezi.com/9-tips-on-how-to-make-a-presentation-a-success/
- 9. http://www.garrreynolds.com/preso-tips/design/

#### **OUTCOMES:**

## On completion of this course, the student should be able to

- 1. Construct a suitable resume and registration procedure for online mock assessments. (K1)
- 2. Handle various virtual meeting tools. (K3)
- 3. Acquire exposure about online certification courses. (K4)
- 4. Get involved and work in a collaborative manner. (K2)
- 5. Gain knowledge in various presentation methodologies. (K1)
- $6. \ \ Apply knowledge to practice Google suite features and SWOT analysis. (K3)$

#### CO - PO MAPPING

	PO1	PO2	PO3	PO4	PO5	PO6	P07	PO8	PO9	PO10	PO11	PO12
CO1	-	-	-	-	3	2	-	3	2	3	-	2
CO2	-	1	-	-	3	2	-	3	2	3	-	2
CO3	-	-	-	-	3	2	-	-	1	3	-	2
CO4	ı	ı	1	1	3	2	-	3	3	3	1	2
CO5	1	1	1	1	3	2	-	-	2	3	1	2
CO6	1	-	-	1	3	2	-	-	2	3	-	2

# **SEMESTER - II**

20HSMG201	INTERPERSONAL VALUES	L	Т	Р	C	
SDG NO. 4 & 5		2	0	0	0	

### **OBJECTIVES:**

Values through Practical activities

#### UNIT I INTERPERSONAL VALUES

6

 $Interpersonal\ Relationships\ and\ Values-Importance\ and\ Barriers-Building\ and\ maintain\ relationships-Mutual\ understanding-Respect\ to\ others.$ 

### UNIT II EFFECTIVE COMMUNICATION

6

Communication skills –Importance and Barriers - Impressive formation and management – Public speaking

### **UNIT III GROUP DYNAMICS**

6

Group formation –Teamwork – Identify others attitude and behaviour – Formation of relationship – Personal and professional.

### UNIT IV MUTUAL RELATIONSHIP

6

Building mutual understanding and cooperation – Enhancing decision making skills – Problem solving skills – Comparative Appraisal – Interpersonal needs.

### **UNIT V POSITIVE ATTITUDE**

6

Fostering trust and cooperation – Developing and maintain positive attitude – Improving socialization – Development of security and comfort.

**TOTAL: 30 PERIODS** 

*Note:* Each topic in all the above units will be supplemented by practice exercises and classroom activities and projects.

### REFERENCE BOOKS:

- 1. Barun K. Mitra, "Personality Development and Soft Skills", Oxford University Press, 2016.
- 2. B.N.Ghosh, "Managing Soft Skills for Personality Development", McGraw Hill India, 2012.

#### **OUTCOMES:**

### Upon completion of the course, the student should be able to

- 1. Develop a healthy relationship & harmony with others. (K1)
- 2. Practice respecting every human being. (K3)
- 3. Practice to eradicate negative temperaments. (K3)
- 4. Acquire Respect, Honesty, Empathy, Forgiveness and Equality. (K4)
- 5. Manage the cognitive abilities of an Individual. (K5)
- 6. Understanding the importance of public speaking and teamwork. (K2)

#### CO-POMAPPING:

	P01	PO2	PO3	PO4	PO5	PO6	P07	PO8	PO9	PO10	PO11	PO12
CO1	-	-	-	-	-	2	2	3	3	1	1	1
CO2	-	-	-	-	-	2	2	3	3	1	1	1
CO3	-	-	-	-	-	2	2	3	3	1	1	1
CO4	-	-	-	-	-	2	2	3	3	1	1	1
CO5	-	1	1	-	1	2	2	3	3	1	1	1
CO6	-	-	-	-	-	2	2	3	3	1	1	1

# **SEMESTER - III**

20BSMA304 SDG NO. 4

# STATISTICS AND LINEAR ALGEBRA

L T P C 3 1 0 4

### **OBJECTIVES:**

The main objective of this course is to provide students with the foundations
of statistics and linear algebra mostly used in varied applications in
engineering.

#### UNIT I BASIC STATISTICS

12

Measures of Central tendency: Moments, Skewness and Kurtosis - Probability distributions - Binomial, Poisson and Normal - evaluation of statistical parameters for these three distributions, Correlation and regression – Rank correlation

### UNIT II TESTING OF HYPOTHESIS

**12** 

Sampling distributions - Estimation of parameters - Statistical hypothesis - Test of significance: Large sample test for single proportion, difference of proportions, single mean, difference of means - Tests based on t, Chi-square and F distributions for mean, variance and proportion - Contingency table (test for independence) - Goodness of fit.

#### UNIT III VECTOR SPACES

12

Vector spaces – Subspaces – Linear combinations – Linear independence and linear dependence – Bases and dimensions.

### UNIT IV LINEAR TRANSFORMATION AND DIAGONALIZATION 12

Linear transformation - Null spaces and ranges - Dimension theorem - Matrix of a linear transformation - Eigenvalues and eigenvectors - Diagonalizability.

#### UNITY INNER PRODUCT SPACES

**12** 

Inner product, norms - Gram Schmidt orthogonalization process - Adjoint of linear operations - Least square approximation.

**TOTAL: 60 PERIODS** 

#### **TEXT BOOKS:**

- 1. Michael Baron,"Probability and Statistics for Computer Scientists" second edition, CRC press, USA (Unit-I&II)
- 2. Howard Anton, Chris Rorres, "Elementary Linear Algebra", Wiley Publications, 11th edition, 2014 (Unit-III, IV&V)

#### REFERENCES:

- 1. Spiegel. M.R., Schiller. J. and Srinivasan. R.A., "Schaum's Outlines on Probability and Statistics", Tata McGraw Hill Edition, 2004.
- 2. Walpole. R.E., Myers. R.H., Myers. S.L. and Ye. K., "Probability and Statistics for Engineers and Scientists", 8thEdition, Pearson Education, Asia, 2007.
- 3. Kapur J. N., Saxena H.C., "Mathematical Statistics", 18th Edition, S. Chand & Company Ltd., 1997.
- 4. Friedberg A.H.,Insel A.J. and Spence L., "Linear Algebra", Prentice Hall of India, New Delhi,2014.
- 5. Strang G., "Linear Algebra and its applications", Thomson (Brooks/Cole), New Delhi, 2005.
- 6. Kumaresan S., —"Linear Algebra A Geometric Approach", Prentice Hall of India, New Delhi, Reprint, 2010.
- 7. E. Kreyszig, "Advanced Engineering Mathematics", 8th Edition, John Wiley,1999.

### WEB REFERENCES:

- 1. https://people.richland.edu/james/lecture/m113/
- 2. https://nptel.ac.in/courses/111105041/
- 3 https://www.imsc.res.in/~svis/Algebra/Sunder-LinearAlg-notes.pdf

#### **ONLINE RESOURCES:**

- https://ocw.mit.edu/courses/mathematics/18-06-linear-algebraspring-2010/video-lectures/
- 2. https://www.khanacademy.org/math/statistics-probability/significance-tests-one-sample/more-significance-testing-videos/v/hypothesis-testing-and-p-values

#### **OUTCOMES:**

# $Upon\,completion\,of\,the\,course, the\,student\,should\,be\,able\,to$

- 1. Evaluate the statistical parameters of some standard discrete and continuous distributions in solving real life problems and the relationship between variables. (K3)
- 2. Apply the concepts of testing of hypotheses for large and small samples in testing the real life problems. (K3)
- 3. Compute the basis and dimension of a vector space. (K3)
- 4. Compute the matrix of a Linear transformation and examine the diagonalizability of a Linear transformation. (K3)
- 5. Determine an orthonormal basis of a linear transformation using Gram Schimdt orthogonalization process and fitting of curve by Least square approximations. (K3)

### CO - PO MAPPING:

	PO1	PO2	PO3	PO4	PO5	PO6	P07	PO8	PO9	PO10	PO11	PO12
CO1	3	3	2	1	-	-	-	-	-	1	-	1
CO2	3	3	2	1	-	-	-	-	-	1	-	1
CO3	3	3	2	1	-	-	-	-	-	-	-	1
CO4	3	3	2	1	-	-	-	-	-	-	-	1
CO5	3	3	2	1	-	-	-	-	-	-	-	1

# **SEMESTER - III**

20CSPC301	OBJECT ORIENTED PROGRAMMING	L	Т	Р	С	
SDG NO. 4 & 9	ODJECT ONILITED PROGRAMMING	2	1	0	3	

### **OBJECTIVES:**

- To understand Object Oriented Programming concepts and principles of Packages, Inheritance and Interfaces
- To define Exceptions and use I/O streams
- To develop a Java application with threads and generic classes
- To design and build simple Graphical User Interfaces

## UNIT I INTRODUCTION TO OOP AND JAVA FUNDAMENTALS

10

Object Oriented Programming – Abstraction – Objects and Classes – Encapsulation–Inheritance – Polymorphism– OOP in Java – Characteristics of Java – The Java Environment – Java Source File – Compilation - Fundamental Programming Structures in Java – Defining Classes in Java – Constructors - Methods - Access Specifiers – Static Members - Comments - Data Types-Variables - Operators- Control Flow- Arrays- Packages – Javadoc Comments.

### UNIT II INHERITANCE AND INTERFACES

9

Inheritance – Super Classes – Sub Classes – Protected Members – Constructors in Sub Classes – The Object Class – Abstract Classes and Methods – Final Methods and Classes – Interfaces – Defining an Interface - Implementing Interface - Differences between Classes and Interfaces and Extending Interfaces – Object Cloning - Inner Classes - Array Lists - Strings.

### UNIT III EXCEPTION HANDLING AND I/O

9

Exceptions - Exception Hierarchy - Throwing and Catching Exceptions - Built-



in Exceptions-Creating own Exceptions - Stack Trace Elements - Input / Output Basics - Streams - Byte Streams and Character Streams - Reading and Writing Console - Reading and Writing Files.

### UNIT IV MULTI-THREADING AND GENERIC PROGRAMMING 8

Differences between Multi-Threading and Multitasking - Thread Life Cycle - Creating Threads - Synchronizing Threads - Inter-Thread Communication - Daemon Threads - Thread Groups - Java Concurrency Packages - Generic Programming - Generic Classes - Generic Methods - Bounded Types - Restrictions and Limitations.

### UNIT V LAMBDAS STREAMS AND REACTIVE PROGRAMMING 9

Lambda Expressions – Library Enhancements to Support Lambdas – No Parameter-Single Parameter - Multiple Parameters – With or Without Return Keyword-Comparator – Filter Collection Data-Streams-Generating Streams-Java Stream Interface Methods – For each-Map-Filter-Limit-Sorted - Parallel Processing - Reactive Programming – Reactive X – Reactive X Classes – Creating Operator – Reactive Subjects.

#### **TOTAL: 45 PERIODS**

### **TEXT BOOKS:**

- 1. Herbert Schildt, "Java The Complete Reference", 8<sup>th</sup> Edition, McGrawHill Education, 2011.
- 2. E.Balagursamy- "Programming with Java",  $6^{th}$  Edition, McGrawHill Education, 2019.

#### REFERENCES:

- 1. Paul Deitel, Harvey Deitel, "Java SE 8 for Programmers", 3<sup>rd</sup> Edition, Pearson, 2015.
- 2. Steven Holzner, "Java 2 Blackbook", Dream Tech Press, 2011.
- 3. Timothy Budd, "Understanding Object-Oriented Programming with Java", Updated Edition, Pearson Education, 2000.
- 4. Kathy Sierra, Bert Bates, Trisha Gee, "Head First Java", 3rd Edition, O'Reilly, 2022.
- 5. Joshua Bloch, "Effective Java", Third Edition, Addison Wesley, 2018.

#### WEB REFERENCES:

- 1. https://www.w3schools.com/java/java\_oop.asp
- 2. https://www.edureka.co/blog/object-oriented-programming/
- https://www.ntu.edu.sg/home/ehchua/programming/java/J3a\_ 00PBasics.html

#### **ONLINE RESOURCES:**

- https://www.ntu.edu.sg/home/ehchua/programming/java/J3a\_ OOPBasics.html
- 2. https://introcs.cs.princeton.edu/java/lectures/

#### **OUTCOMES:**

## Upon completion of the course, students should be able to

- 1. Comprehend Object Oriented Programming Concepts in Java. (K2)
- 2. Illustrate the purpose of packages, Java documents and Analyze the various types of Inheritance. (K4)
- 3. Apply the Object Oriented Programming Concepts to develop the reusable Applications. (K3)
- 4. Illustrate the java applications using Java Exceptions and I/O Streams.(K4)
- 5. Understand the concept of Multithreading and Generic Classes in Java. (K2)
- 6. Design and implement Lambda expressions, streams and reactive programming. (K6)

### CO-PO, PSO MAPPING:

	P01	P02	P03	P04	P05	P06	P07	P08	P09	PO10	P011	PO12	PSO1	PSO2
CO1	2	1	2	2	-	2	-	-	1	-	-	2	3	2
CO2	3	1	3	2	-	2	-	-	2	-	-	2	3	2
CO3	3	1	3	2	-	2	-	-	-	-	-	2	3	3
CO4	3	1	3	2	-	2	-	-	-	-	-	2	3	2
CO5	3	1	3	2	3	2	1	-	1	1	1	2	3	2
CO6	3	1	3	2	3	2	-	-	1	-	-	2	3	2

# **SEMESTER - III**

20ESEC301	COMMUNICATION ENGINEERING	L	Т	Р	C	
SDG NO. 4		3	0	0	3	

## **OBJECTIVES:**

- To introduce the relevance of this course to the existing technology through demonstrations, case studies, simulations, contributions of scientist, national/international policies with a futuristic vision along with socioeconomic impact and issues
- $\bullet \ \ To \ study \ the \ various \ analog \ and \ digital \ modulation \ techniques$

- To study the principles behind information theory and coding
- To study the various digital communication techniques

### UNIT I ANALOG MODULATION

9

Amplitude Modulation – AM, DSBSC, SSBSC, VSB-Modulators and Demodulators – Angle modulation – PM and FM -Modulators and Demodulators – Superheterodyne receivers

#### UNIT II PULSE MODULATION

9

Low pass sampling theorem – Quantization – PAM, PTM – Line coding – PCM, DPCM, DM & ADM - Time Division Multiplexing, Frequency Division Multiplexing.

### UNIT III DIGITAL MODULATION AND TRANSMISSION

9

Amplitude Shift Keying (ASK), Frequency Shift Keying (FSK), Phase shift keying – BPSK, QPSK, 8 PSK.QAM-8 QAM, 16 QAM – Comparison of various digital communication system, Inter Symbol Interference – Eye pattern.

### UNIT IV INFORMATION THEORY AND CODING

9

Measure of information – Entropy – Source coding theorem – Shannon–Fano coding, Huffman Coding , Mutual Information, Channel capacity – Error control codes-Linear block codes, Cyclic codes, Syndrome calculation – Convolution Coding.

#### UNITY WIRELESS COMMUNICATION

9

Spread Spectrum and Multiple Access Techniques –Global system for Mobile Communication (GSM)-Cellular Concept and Frequency Reuse-Satellite Communication-Bluetooth

**TOTAL: 45 PERIODS** 

#### TEXT BOOKS:

- 1. Wayne Tomasi, "Advanced Electronic Communication Systems", 6/e, Pearson Education, 2007.
- 2. Simon Haykin, "Communication Systems",  $4^{th}$  Edition, John Wiley & Sons. 2001.
- 3. H Taub, D L Schilling, G Saha, "Principles of Communication Systems" 3/e, TMH, 2007.

### REFERENCES:

- 1. S. Haykin "Digital Communications" John Wiley, 2005.
- 2. B.Sklar, Digital Communications Fundamentals and Applications" 2/e Pearson Education, 2007.

- 3. B.P.Lathi, "Modern Digital and Analog Communication Systems", 3<sup>rd</sup> edition, OxfordUniversity Press, 2007.
- 4. H P Hsu, Schaum Outline Series "Analog and Digital Communications" TMH, 2006.

#### **ONLINE RESOURCES:**

- 1. https://freevideolectures.com/search/communication-engineering/
- 2. https://www.tutorialspoint.com/principles\_of\_communication/index.htm

#### **WEB REFERENCES:**

- 1. https://swayam.gov.in/nd1\_noc20\_ee16/preview
- 2. https://www.scientechworld.com/education-software-training-and-skill- development/sku-online-learning/analog-and-digital-communication

#### **OUTCOMES:**

#### Upon completion of the course, the student should be able to:

- 1. Interpret various modulation techniques to model a communication system (K3)
- 2 Discuss angle modulation techniques and compare various analog modulation techniques. (K2)
- 3 Interpret the performance of digital modulation schemes such as BPSK, BFSK, QPSK, DPSK & QAM. (K3)
- 4 Illustrate and compare the Encoding schemes such as PCM, DPCM, DM & ADM and different waveform coding schemes. (K3)
- 5 Infer the channel coding theorem and error control coding and decoding schemes like block codes, hamming codes, cyclic codes, convolutional codes and viter bi decoder. (K2)
- 6 Analyze the different multiple access Techniques, cellular concept and free reuse for wireless communication. (K4)

#### CO-PO, PSO MAPPING:

	P01	PO2	PO3	P04	PO5	P06	P07	PO8	PO9	PO10	P011	PO12	PSO1	PSO2
CO1	3	3	3	-	3	-	-	3	-	-	-	-	-	1
CO2	3	3	3	-	3	-	-	3	-	-	1	1	-	1
CO3	3	3	3	2	-	-	-	-	-	-	-	1	2	1
CO4	3	3	2	1	-	-	-	-	-	-	-	1	2	1
CO5	3	3	3	2	1	-	-	-	- 1	1	1	1	2	1
CO6	3	3	3	3	-	-	1	2	-	3	2	1	2	1

### **SEMESTER - III**

20ITPC301	DATA STRUCTURES	L	Т	Р	С
SDG NO. 4	DAIA STRUCTURES	3	0	0	3

### **OBJECTIVES:**

- To understand the concepts of ADT's
- To learn Linear Data Structures Lists, Stacks, and Queues
- To understand Sorting, Searching and Hashing Algorithms
- To learn Dynamic Data Structures Tree and Graph

#### UNIT I LINEAR DATA STRUCTURES - I

q

**Stacks and Queues:** Abstract Data Types (ADTs) – Stack ADT – Operations - Applications - Evaluating arithmetic expressions- Conversion of Infix to Postfix expression - Queue ADT – Operations - Circular Queue – Priority Queue – Dequeue – Applications of Queues.

#### UNIT II LINEAR DATA STRUCTURES – II

9

**Linked List:** List ADT – Array-Based Implementation – Linked List Implementation – Singly Linked Lists-Circularly Linked Lists-Doubly-Linked Lists – Applications of Lists –Polynomial Manipulation – All Operations (Insertion, Deletion, Merge, Traversal).

#### UNIT III NON LINEAR DATA STRUCTURES - I

9

**Trees :** Tree ADT – Tree Traversals - Binary Tree ADT – Expression Trees – Applications of Trees – Binary Search Tree ADT –Threaded Binary Trees-AVL Trees – B+Tree-Heap – Applications of Heap.

#### UNIT IV NON LINEAR DATA STRUCTURES - II

**Graphs:** Definition – Representation of Graph – Types of Graph – Breadth First Traversal – Depth First Traversal – Topological Sort – Bi-Connectivity – Cut Vertex – Euler Circuits – Dijkstra"s algorithm – Bellman-Ford algorithm – Floyd's Algorithm - minimum spanning tree – Prim's and Kruskal's algorithms – Applications of Graphs.

#### UNIT V SEARCHING, SORTING AND HASHING TECHNIQUES 9

Searching-Linear Search - Binary Search - Sorting - Bubble Sort - Selection Sort - Insertion Sort - Shell Sort - Radix Sort - Hashing-Hash Functions - Separate Chaining - Open Addressing - Rehashing - Extendible Hashing.

**TOTAL: 45 PERIODS** 

#### **TEXT BOOKS:**

- 1. M. A. Weiss, "Data Structures and Algorithm Analysis in C", Pearson Education Asia, 2002.
- 2. Reema Thareja, "Data Structures Using C", Second Edition, Oxford University Press, 2011.

#### REFERENCES:

- 1. Thomas H. Cormen, Charles E. Leiserson, Ronald L.Rivest, Clifford Stein, "Introduction to Algorithms", Second Edition, Mcgraw Hill, 2002.
- 2. Stephen G. Kochan, "Programming in C", 3rd edition, Pearson Education.
- 3. Aho, Hopcroft and Ullman, "Data Structures and Algorithms", Pearson Education, 1983.
- 4. Ellis Horowitz, Sartaj Sahni, Susan Anderson-Freed, "Fundamentals of Data Structures in C", Second Edition, University Press, 2008.

#### **WEB REFERENCES:**

- 1. https://www.programiz.com/dsa
- 2. http://masterraghu.com/subjects/Datastructures/ebooks/remathareja.pdf

#### OUTCOMES:

### Upon completion of the course, the student should be able to

- 1. Implement abstract data types for linear data structures. (K3)
- 2. Implement abstract data types for non-linear data structure. (K3)
- 3. Apply the different linear and non-linear data structures to problem solutions. (K3)
- 4. Implement the various sorting and searching algorithms. (K3)
- 5. Solve Problem involving Graph, Trees and Heap. (K3)
- Choose appropriate data structures to solve real world problems efficiently. (K3)

#### CO-PO, PSO MAPPING:

	P01	P02	PO3	P04	P05	P06	P07	P08	PO9	PO10	P011	PO12	PSO1	PSO2
CO1	2	2	1	2	1	1	1	0	2	2	3	3	1	1
CO2	2	2	1	2	1	1	1	0	2	2	3	3	1	1
CO3	3	3	2	3	3	1	1	1	2	2	3	3	1	1
CO4	2	2	1	2	3	2	1	0	1	1	2	1	1	2
CO5	2	2	1	2	3	0	0	1	2	1	2	2	1	2
CO6	3	3	3	3	1	0	0	0	1	1	2	1	2	2

### **SEMESTER - III**

20ITPC303	COMPUTER ORGANIZATION AND	L	Т	Р	С	
SDG NO. 4 & 9	ARCHITECTURE	3	0	0	3	

#### **OBJECTIVES:**

- To learn the basic structure and operations of a Computer
- To study the implementation of Fixed-Point and Floating Point Arithmetic unit
- To understand Parallelism and Multi-core processors using Pipelined execution
- To understand the Cache memories, Virtual memories and Communication of I/O devices

#### UNIT I BASIC STRUCTURE OF A COMPUTER SYSTEM

7

Functional Units – Basic Operational Concepts – Performance – Instructions: Language of the Computer – Operations, Operands – Instruction representation – Logical operations – Decision Making – MIPS Addressing.

#### UNIT II ARITHMETIC OPERATIONS IN PROCESSORS

11

Addition and Subtraction - Multiplication - Division - Floating Point Representation - Floating Point Operations - Subword Parallelism.

#### UNIT III PROCESSOR AND CONTROL UNIT

11

A Basic MIPS implementation – Building a Datapath – Control Implementation Scheme – Pipelining – Pipelined Datapath and Control – Handling Data Hazards & Control Hazards – Exceptions.

#### **UNIT IV PARALLELISM**

Parallel Processing Challenges – Flynn's classification – SISD, MIMD, SIMD, SPM and Vector Architectures – Hardware multithreading – Multi-core processors and other Shared Memory Multiprocessors – Introduction to Graphics Processing Units, Clusters, Warehouse Scale Computers and other Message-Passing Multiprocessors.

#### UNIT V MEMORY AND I/O SYSTEMS

9

7

Memory Hierarchy – memory technologies – Cache Memory – Measuring and Improving Cache Performance – Virtual Memory, TLB's – Accessing I/O Devices – Interrupts – Direct Memory Access – Bus structure – Bus Operation – Arbitration – Interface circuits – USB.

**TOTAL: 45 PERIODS** 

#### **TEXT BOOKS:**

- 1. David A. Patterson and John L. Hennessy, "Computer Organization and Design: The Hardware/Software Interface", Fifth Edition, Morgan Kaufmann/Elsevier, 2014.
- 2. Carl Hamacher, ZvonkoVranesic, SafwatZaky and NaraigManjikian, "Computer Organization and Embedded Systems", Sixth Edition, Tata McGraw Hill, 2012.

#### REFERENCES:

- 1. William Stallings, "Computer Organization and Architecture Designing for Performance", Eighth Edition, Pearson Education, 2010.
- 2. John P. Hayes, "Computer Architecture and Organization", Third Edition, Tata McGraw Hill, 2012.
- 3. John L. Hennessey and David A. Patterson, "Computer Architecture A Quantitative Approach", Morgan Kaufmann / Elsevier Publishers, Fifth Edition, 2012.

#### WEB REFERENCES:

1. https://nptel.ac.in/courses/106/106/106106147/

#### **OUTCOMES:**

### Upon completion of the course, the student should be able to

- 1. Understand the physical and logical aspects of Computer System (K2)
- 2. Analyze the various parameters of the processor to improve system performance. (K4)
- 3. Evaluate the fixed and floating point arithmetic operations. (K5)
- 4. Design data path and control unit of computer system (K6)
- 5. Understand parallel processing architectures with pipelining and avoidance of hazards (K2)

6. Define the various components of computer system hardware (K1)

#### CO-PO. PSO MAPPING:

	P01	P02	PO3	P04	P05	P06	P07	PO8	PO9	PO10	PO11	PO12	PSO1	PSO2
CO1	3	2	1	-	-	-	-	-	-	-	-	1	2	3
CO2	3	3	2	-	-	-	-	-	-	-	-	2	3	3
CO3	3	3	3	-	-	-	-	-	-	-	-	2	3	3
CO4	3	3	3	-	-	-	-	-	-	-	-	3	3	3
CO5	3	1	1	-	-	-	-	-	-	-	-	3	3	3
C06	3	1	1	-	-	-	-	-	-	-	-	3	2	3

## **SEMESTER - III**

20ITPL301	DATA STRUCTURES LABORATORY	L	Т	Р	С	
SDG NO. 4	DATA STRUCTURES LABORATORY	0	0	3	1.5	

#### **OBJECTIVES:**

- To implement Linear and Non-linear Data Structures
- To understand the different operations of Search Trees
- To implement Graph Traversal algorithms
- $\bullet \ \ To get familiarized to Sorting and Searching algorithm$

#### LIST OF EXPERIMENTS:

- $1. \ \ Array\,implementation\,of\,Stack\,and\,Queue\,ADTs$
- 2. Array implementation of List ADT
- 3. Linked list implementation of List, Stack and Queue ADTs
- 4. Applications of List, Stack and Queue ADTs
- $5. \ \ Implementation of Binary \, Trees \, and \, operations \, of \, Binary \, Trees$
- 6. Implementation of Binary Search Trees
- $7. \ \ Implementation of AVL \, Trees$
- 8. Implementation of Heaps using Priority Queues
- 9. Graph representation and Traversal algorithms
- 10. Applications of Graphs- Implementation of searching and sorting algorithms
- 11. Implementation of any two Collision Techniques in Hashing

**TOTAL: 45 PERIODS** 

### LAB REQUIREMENTS:

Turbo C/Dev C++, Borland C

#### **OUTCOMES:**

### On completion of this laboratory course, the student should be able to

- 1. Write functions to implement linear and non-linear data structure operations. [K1]
- 2. Suggest appropriate linear / non-linear data structure operations for solving a given problem. [K2]
- 3. Design and analyze the time and space efficiency of data structure. [K2]
- 4. Apply sorting and searching techniques. [K3]
- 5. Apply appropriate hash functions that result in a collision free scenario for data storage and retrieval. [K3]
- 6. Choose and implement efficient data structures and apply them to solve problems. [K3]

#### CO-PO, PSO MAPPING:

	P01	PO2	PO3	P04	PO5	P06	P07	P08	PO9	PO10	PO11	PO12	PSO1	PSO2
CO1	2	3	1	2	1	1	-	-	-	-	2	2	2	2
CO2	2	3	2	2	2	1	-	-	-	-	2	3	2	2
CO3	3	3	2	2	1	1	-	-	-	-	2	2	2	2
CO4	3	3	2	2	1	1	-	-	-	-	2	3	2	2
CO5	1	2	2	1	2	1	-	-	1	1	1	1	2	2
CO6	1	2	2	1	1	-	-	-	-	-	1	1	2	2

### **SEMESTER - III**

20CSPL301	OBJECT ORIENTED PROGRAMMING	L	Т	Р	С
SDG NO. 4 & 9	LABORATORY	0	0	3	1.5

#### **OBJECTIVES:**

- To understand Object Oriented Programming concepts and basic characteristics of Java
- To know the principles of Packages, Inheritance and Interfaces
- To develop a Java application with Threads and Generic classes
- To make the students understand life cycle of the Applets and its functionality

#### LIST OF EXPERIMENTS:

- 1. Basic JAVA Programs
  - a. Write a program to find the sum of individual digits of a positive integer.
  - b. Write a program to generate the first n terms of the sequence.
  - c. Write a program to generate all the prime numbers between 1 and n, where n is a value supplied by the user.
  - d. Write a program to find both the largest and smallest number in a list of integers.
  - e. Write a program to find factorial of list of number reading input as command.
- 2. Write a program to calculate bonus for different departments using method overriding.
- 3. Write a program to sort list of elements in ascending and descending order and show the exception handling.
- 4. Write a program to implement the concept of importing classes from user defined package and creating packages.
- 5. Write programs that illustrate how the following forms of inheritance are supported:
  - a) Single inheritance
  - b) Multiple inheritance
  - c) Multi level inheritance
  - d) Hierarchical inheritance
- 6. Write a program to demonstrate use of implementing interfaces.
- $7. \quad Write a program to implement interfaces all string operations.$

- 8. Write a program to create student report using applet, read the input using text boxes and display the output using buttons.
- 9. Write a program to implement thread priorities.
- Write a program to implement thread, applets and graphics to animate ball movement.
- 11. JAVA Applet program
  - a) Write a Applet program using paint brush
  - b) Write a program to display analog clock using Applet
  - c) Write a program to create different shapes and fill colors using Applet
- 12. JAVA Event Handling program
  - a) Write a program that display the x and y position of the cursor movement using Mouse
  - b) Write a program that identifies key-up key-down event user entering text in a Applet
- 13. JAVA programs on Swings
  - a) Write a program to build a Calculator in Swings
  - b) Write a program to display the digital watch in swing
  - c) Write a program that to create a single ball bouncing inside a Jpanel.
  - d) Write a program JTree as displaying a real tree upside down

**TOTAL: 45 PERIODS** 

### LAB REQUIREMENTS:

#### Hardware:

Desktop Systems - Pentium IV with 2 GB RAM 160 GB HARD Disk Monitor 1024 x 768 colour

#### Software:

Windows operating system JDK 1.8

#### **OUTCOMES:**

### On completion of this laboratory course, the student should be able to

- 1. Write Java programs in accordance with the object oriented programming concepts. (K6)
- 2. Design user defined java packages. (K6)
- 3. Create Java programs using Inheritance and Polymorphism. (K6)

- 4. Implement Error-handling techniques using Exception handling and Multithreading. (K6)
- 5. Develop Applet program and GUI using Swing components. (K6)
- 6. Enumerate the event handling techniques in Java Programming. (K5)

#### CO-PO, PSO MAPPING:

	P01	PO2	PO3	P04	PO5	P06	P07	PO8	PO9	PO10	PO11	PO12	PSO1	PSO2
CO1	3	2	2	2	-	2	-	-	-	-	2	2	3	2
CO2	2	2	3	2	-	2	-	-	-	-	2	2	3	2
CO3	2	2	3	2	-	2	-	-	2	2	2	2	3	2
CO4	3	3	2	2	-	2	-	-	-	-	2	2	3	2
CO5	3	3	3	2	-	2	-	-	-	-	2	2	3	2
CO6	2	3	3	2	-	2	-	1	2	2	2	2	3	2

### **SEMESTER - III**

20CSTE301		L	Т	Р	C	
SDG NO. 4,11&15	LIVE-IN-LAB - I	0	0	2	1	

#### **OBJECTIVES:**

- To understand the engineering aspects of design with reference to simple products
- To foster innovation in design of products
- To develop design that add value to products and solve technical problems.
- To create awareness among the students of the characteristics of several domain areas where IT can be effectively used

#### **COURSE PLAN:**

**Study:** Take minimum three simple products, processes or techniques in the area of specialization, study, analyze and present them. The analysis shall be focused on functionality, construction, quality, reliability, safety, maintenance, handling, sustainability, cost etc. whichever are applicable. Each student in the group has to present individually; choosing different products, processes or techniques.

**Design:** The project team shall identify an innovative product, process or technology and proceed with detailed design. At the end, the team has to document it properly and present and defend it. The design is expected to

concentrate on functionality; design for strength is not expected.

**Note:** The one hour/week allotted for tutorial shall be used for discussions and presentations. The project team (not exceeding four) can be students from different branches, if the design problem is multidisciplinary.

#### **EVALUATION:**

- 1. First evaluation (Immediately after first internal examination): 20 marks
- Second evaluation (Immediately after second internal examination): 20 marks
- 3. Final evaluation (Last week of the semester): 60 marks

**Note:** All the three evaluations are mandatory for course completion and for awarding the final grade.

#### **OUTCOMES:**

#### Upon completion of the course, the student should be able to

- 1. List the problems and conduct literature survey to identify the gap and come up with an application oriented research problem in the specific domain.(K1)
- 2. Understand the project characteristics and explore necessary tools and components needed at various stages of the project (K2)
- 3. Design and validate the proposed system using simulation.(K3)
- 4. Develop the Prototype of the proposed system by adapting Industrial safety standards and best financial management practices(K5)
- 5. Analyze the obtained results and prepare a technical report. (K4)
- 6. Evaluate the project and go for journals and patents publication.(K5)

#### CO-PO, PSO MAPPING:

	P01	PO2	PO3	P04	PO5	P06	P07	P08	PO9	PO10	PO11	PO12	PSO1	PSO2
CO1	3	3	2	2	2	2	2	2	3	2	2	3	3	3
CO2	3	3	3	2	3	3	2	2	3	3	3	3	3	3
CO3	3	3	3	2	3	3	2	2	3	3	3	3	3	3
CO4	2	2	2	1	2	1	1	1	3	2	3	3	3	2
CO5	2	2	2	1	2	1	1	1	3	2	3	3	3	2
C06	2	2	2	1	2	1	1	1	3	2	3	3	3	2

### **SEMESTER - III**

20CSTP301	CIVILL ENLIANCEMENT	L	Т	Р	С
SDG NO. 4	SKILL ENHANCEMENT	0	0	2	1

#### APTITUDE & COGNITIVE SKILLS - PHASE 1

#### **OBJECTIVE:**

- To educate and enrich the students on quantitative ability, reasoning ability, and verbal ability.
- Improve their quantitative ability.
- Improve the ability of arithmetic reasoning
- Enhance their verbal ability through vocabulary building and grammar
- Equip with creative thinking and problem solving skills

#### UNIT I QUANTITATIVE ABILITY - I

10

Problems on Trains - Time and Distance - Height and Distance - Time and Work

#### **UNIT II QUANTITATIVE ABILITY - II**

10

Problems on Ages - Alligation or Mixture - Chain Rule - Simple Interest - Simple Equation - Theory Of Equation.

#### UNIT III REASONING ABILITY - I

8

Analytical Reasoning - Pipes and Cistern - Logical Problems - Logical Games - Logical Deduction - Data Sufficiency - Arithmetic Reasoning

#### UNITIV VERBALABILITY-I

10

Idioms & Phrases - Synonyms - Antonyms - Classification

#### UNIT V CREATIVITY ABILITY - I

7

Venn Diagrams - Cube and Cuboids - Dice - Cubes and Dice - Figure Matrix.

**TOTAL: 45 PERIODS** 

#### REFERENCES:

- 1. Quantitative Aptitude for Competitive Exams by R. S. Agarwal
- 2. Quantum CAT by Sarvesh Verma
- $3. \quad A\,Modern\,Approach\,to\,Logical\,Reasoning\,by\,R.\,S.\,Agarwal$
- 4. Verbal Ability and Reading Comprehension by Arun sharma

#### PROBLEM SOLVING USING C PROGRAMMING - PHASE 2

#### **OBJECTIVES:**

- To provide exposure to problem-solving through programming.
- To train the student to the basic concepts of the C-programming language.
- To provide exposure to problem-solving through programming.
- To give the student hands-on experience with the concepts

#### UNIT I INTRODUCTION TO PRINCIPLES OF PROGRAMMING 9

Introduction to Programming, Programming Domain: Scientific Application, Business Applications, Artificial Intelligence, Systems Programming, Web Software Categories of Programming Languages: Machine Level Languages, Assembly Level Languages, High Level Languages Programming Design Methodologies: Top Down and Bottom UP Program Development Cycle with case study, Program Execution and Translation Process, Problem solving using Algorithms and Flowcharts, Performance Analysis and Measurements: Time and Space complexity.

#### UNIT II INTRODUCTION TO C PROGRAMMING

9

Features of C and its Basic Structure, Simple C programs, Constants, Integer Constants, Real Constants, Character Constants, String Constants, Backslash Character Constants, Concept of an Integer and Variable, Rules for naming Variables and assigning values to variables, Floating-point Numbers, Converting Integers to Floating-point and vice-versa, Mixed-mode Expressions, The type cast Operator, The type char, Keywords, Character Input and Output, Formatted input and output, The gets() and puts() functions, Interactive Programming.

#### UNIT III OPERATORS, EXPRESSIONS AND CONTROL STATEMENTS 9

Arithmetic Operators, Unary Operators, Relational and Logical Operators, The Conditional Operator, Library Functions, Bitwise Operators, The Increment and Decrement Operators, The Size of Operator, Precedence of operators, The goto statement, The if statement, The if-else statement, Nesting of if statements, The conditional expression, The switch statement, The while loop, The do...while loop, The for loop, The nesting of for loops, The break statement and continue statement.

#### UNIT IV ARRAYS, STRINGS AND POINTERS

One Dimensional Arrays, Passing Arrays to Functions, Multidimensional Arrays, Strings, Basics of Pointers, Pointers and One-dimensional Arrays, Pointer Arithmetic, Pointer Subtraction and Comparison, Similarities between Pointers and One-dimensional Arrays, Null pointers, Pointers and Strings, Pointers and two-dimensional arrays, Arrays of Pointers.

#### UNIT V STRUCTURES, UNIONS AND FUNCTIONS

9

Basics of Structures, Arrays of Structures, Pointers to Structures, Self-referential Structures, Unions, Function Philosophy, Function Basics, Function Prototypes, and Passing Parameters: Passing Parameter by value and Passing Parameter by reference, passing string to function, Passing array to function, Structures and Functions Recursion.

**TOTAL: 45 PERIODS** 

#### **REFERENCES:**

- Programming in ANSI C Balagurusamy Tata McGraw-Hill Education, 2008
- 2. Programming in C (3rd Edition), by Stephen G. Kochan, Sams, 2004
- 3. Programming in C Stephen G. Kochan, III Edition, Pearson Education.

#### **COURSE OUTCOMES:**

### Upon completion of this course, the students should be able to:

- 1. 1. Analyze their quantitative ability. (K4)
- 2. Understand the ability of arithmetic reasoning along with creative thinking and problem solving skills. (K2)
- 3. Create their verbal ability through vocabulary building and grammar. (K6)
- 4. Evaluate the situations to analyze the computational methods in order to identify and abstract the programming task involved. (K5)
- 5. Analyze tasks in which the numerical techniques are applicable in order to apply them to write, edit, compile, debug, correct, recompile and run programs. (K4)
- 6. Analyze and Design applications using Arrays, Strings, Pointers, Structures and Unions. (K4)

#### CO-PO & PSO MAPPING:

	P01	P02	PO3	P04	P05	P06	P07	P08	P09	PO10	P011	PO12	PSO1	PSO2
CO1	-	-	-	-	3	2	-	3	2	3	-	2	-	-
CO2	-	-	-	-	3	2	-	3	2	3	-	2	-	-
CO3	-	-	-	-	3	2	-	-	1	3	-	2	-	-
CO4	-	-	-	-	3	2	-	3	3	3	-	2	2	2
CO5	-	-	-	-	3	2	-	-	2	3	-	2	2	2
C06	-	-	-	-	3	2	-	-	2	3	-	2	2	2

### **SEMESTER - III**

20MGMC301	CONSTITUTION OF INDIA	L	Т	Р	С
SDG NO. 4	CONSTITUTION OF INDIA	2	0	0	0

#### **OBJECTIVES:**

### At the end of the course, the student is expected to

- To know about Indian constitution
- To know about central government functionalities in India
- To know about state government functionalities in India
- To know about Constitution function
- To Know about Constitutional remedies

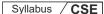
#### UNIT I INTRODUCTION

6

Historical Background – Constituent Assembly of India – Philosophical foundations of the Indian Constitution – Preamble – Fundamental Rights – Directive Principles of State Policy – Fundamental Duties

#### UNIT II STRUCTURE AND FUNCTION OF CENTRAL GOVERNMENT 6

Union Government – Structures of the Union Government and Functions – President – Vice President – Prime Minister – Cabinet – Parliament – Supreme Court of India.



#### UNIT III STRUCTURE AND FUNCTION OF STATE GOVERNMENT 6

State Government – Structure and Functions – Governor – Chief Minister – Cabinet – State Legislature – Judicial System in States – High Courts and other Subordinate Courts.

#### UNIT IV CONSTITUTION FUNCTIONS

6

Indian Federal System - Centre - State Relations - President's Rule - Constitutional Amendments - Constitutional Functionaries.

#### UNITY CONSTITUTIONAL REMEDIES

6

Enforcement of fundamental rights - Power of parliament to modify the rights the conferred by this part in their application to forces.

**TOTAL: 30 PERIODS** 

#### **TEXT BOOKS:**

- Durga Das Basu, "Introduction to the Constitution of India ", Prentice Hall of India. New Delhi.
- 2. R.C. Agarwal, (1997) "Indian Political System", S. Chand and Company, New Delhi.
- 3. M.V. Pyle (2019), "An Introduction to The Constitution of India, 5/e", Vikas Publishing, New Delhi.
- 4 P.M. Bakshi, (2018), "Constitution of India", Universal Law Publishing, New Delhi.

#### REFERENCES:

- 1. Sharma, Brij Kishore, "Introduction to the Constitution of India", Prentice Hall of India. New Delhi.
- 2. U.R.Gahai, "Indian Political System", New Academic Publishing House, Ialandhar.

#### **OUTCOMES:**

### Upon completion of the course, the student should be able to

- 1. Explain the Constitution and Fundamental rights of citizens (K2)
- 2. Discuss the structure, hierarchy and functions of Central Government (K2)
- 3. Explain the functions of Supreme Court and Judiciary Systems in the state (K2)
- 4. Discuss the structure, hierarchy and functions of State Government (K2)

Syllabus	CSE
----------	-----

- 5. Recall the Centre-State relationship, constitutional amendments and functionaries (K1)
- 6. Discuss the remedies and rights available to India Citizens (K2)

### CO-POMAPPING:

	PO1	PO2	PO3	PO4	PO5	PO6	P07	PO8	PO9	PO10	PO11	PO12
CO1	-	-		-	-	1	1	-			-	
CO2	-	-	-	-	-	1	1	-	-	-	-	-
CO3	-	-	-	-	-	1	1	-	-	-	-	-
CO4	ı			1	1	1	1	•			1	-
CO5	1	- 1	1	1	1	2	1	3	1	1	-	-
CO6	-	-	-	-	-	2	1	2	3	-	-	-

### **SEMESTER - IV**

| 20BSMA402 | PROBABILITY AND QUEUEING THEORY | L | T | P | C | | 3 | 1 | 0 | 4

#### **OBJECTIVES:**

 To impart necessary basic knowledge in Probability theory, Random Processes and Queueing models which are invariably used in Computer science courses

#### UNIT I PROBABILITY AND RANDOM VARIABLES

12

Probability – Axioms of probability – Conditional probability – Baye's theorem - Discrete and Continuous random variables – Moments – Moment generating functions – Binomial, Poisson, Geometric, Uniform, Exponential, Erlang and Normal distributions.

#### UNIT II TWO-DIMENSIONAL RANDOM VARIABLES

12

Joint distributions – Marginal and Conditional distributions – Covariance – Correlation and Linear Regression – Transformation of Random Variables – Central Limit Theorem (for independent and identically distributed random variables).

#### UNIT III RANDOM PROCESSES

12

Classification – Stationary process – Markov process - Poisson process – Discrete parameter Markov chain – Chapman Kolmogorov equations – Limiting distributions.

#### UNIT IV QUEUEING MODELS

12

Markovian queues – Birth and Death processes – Single and multiple server Queueing models – Little's formula - Queues with finite waiting rooms –Self-service model.

### UNIT V ADVANCED QUEUEING MODELS

12

Finite source models - M/G/1 queue - Pollaczek-Khinchin formula - M/D/1 and M/EK/1 as special cases - Series queues - Open Jackson networks.

**TOTAL: 60 PERIODS** 

#### **TEXT BOOKS:**

1 Ibe, O.C., "Fundamentals of Applied Probability and Random Processes", Elsevier, 1st Indian Reprint, 2007. (1.1-1.3, 1.6, 1.7 - 1.7.1, 1.8, 1.13 - Exercise problems in the above sections; 2.1 - 2.8, 3.1 - 3.5, 3.9, 4.1 - 4.3, 4.4 - 4.4.2, 4.7 - 4.11, 5.1 - 5.7, 6.1 - 6.3, 6.8, 6.10, 8.1 - 8.5, 10.5 (10.5.1 - 10.5.6), 10.6, 10.7 - 10.7.1-10.7.5) (Units I, II & III).

2. Gross, D., Shortle, J.F, Thompson, J.M and Harris. C.M., "Fundamentals of Queueing Theory", Wiley Student 4th Edition, 2014. (1.1 – 1.5, 1.7, 2.1 - 2.7, 4.1, 4.2, 5.1 – 5.1.1) (Units IV and V)

#### **REFERENCES:**

- 1. Hwei Hsu, "Schaum's Outline Theory and Problems of Probability, Random variables and Random Processes", Tata Mcgraw Hill Edition, New Delhi. 2004.
- 2. Taha, H.A., "Operations Research", 9th Edition, Pearson India Education Services, Delhi, 2016.
- 3. Trivedi, K.S., "Probability and Statistics with Reliability, Queueing and Computer Science Applications", 2nd Edition, John Wiley and Sons, 2002.
- 4. Yates, R.D. and Goodman. D.J., "Probability and Stochastic Processes", 2nd Edition, Wiley India Pvt. Ltd., Bangalore, 2012.
- 5. Veerarajan T., "Probability and Statistics, Random Processes and Queueing Theory", TataMc-Graw Hill Education Pvt. Ltd., New Delhi

#### WEB REFERENCES:

- 1. https://nptel.ac.in/courses/117103017/
- 2. https://nptel.ac.in/courses/111105041/
- 3. http://home.iitk.ac.in/~skb/ee679/ee679.html

#### ONLINE RESOURCES:

- 1. https://freevideolectures.com/course/3066/performance-evaluation-of-computer-systems/5
- 2. https://freevideolectures.com/course/3066/performance-evaluation-of-computer-systems/6

#### **OUTCOMES:**

## Upon completion of the course, the student should be able to

- 1. Apply the knowledge of basic concepts of probability, one dimensional random variables and standard distributions in real life situations. (K3)
- 2. Study the relationship between two random variables and transformation by applying its basic concepts. (K3)
- 3. Apply the concepts of random processes in engineering disciplines. (K3)
- 4. Acquire the skills in analyzing Markovian queuing models. (K3)
- 5. Analyze the behavior of Non-Markovian queuing models, series queues and open networks. (K3)

#### CO-PO MAPPING:

	PO1	PO2	PO3	PO4	PO5	PO6	P07	PO8	PO9	PO10	PO11	PO12
CO1	3	3	2	-	-	-	-	-	-	1	-	1
CO2	3	3	2	-	-	-	-	-	-	,	-	1
CO3	3	3	2	-	-	-	-	-	-	-	-	1
CO4	3	3	2	-	-	-	-	-	-	-	-	1
CO5	3	3	2	-	-	-	-	-	-	-	-	1

### **SEMESTER - IV**

20CSPW401	COMPUTER NETWORKS	ш	Т	Р	С	
SDG NO. 4 & 9	WITH LABORATORY	3	0	2	4	

#### **OBJECTIVES:**

- To understand the protocol layering and physical level communication
- To understand the various components required to build different networks and analyze the performance of a network
- To learn the functions of network layer and the various routing protocols
- To familiarize the functions and protocols of the Transport layer

#### UNIT I INTRODUCTION AND PHYSICAL LAYER

9

Networks – Types – Protocol Layering – TCP/IP Protocol suite – OSI Model – Physical Layer: Performance – Transmission media – Switching – Circuitswitched Networks – Packet Switching.

#### UNIT II DATA LINK LAYER & MEDIA ACCESS

9

Introduction – Data Link Layer - Addressing – DLC Services – Data-Link Layer Protocols – HDLC – PPP - Media Access Control - Wired LANs: Ethernet - Wireless LANs – Introduction – IEEE 802.11, Bluetooth – Connecting Devices.

#### UNIT III NETWORK LAYER

9

Network Layer Services – Packet switching – Performance – IPV4 Addresses – Forwarding of IP Packets - Network Layer Protocols: IP, ICMP v4 – Unicast Routing Algorithms – Protocols – Multicasting Basics – IPV6 Addressing – IPV6 Protocol.

#### UNIT IV TRANSPORT LAYER

9

Introduction – Transport Layer Protocols – Services – Port Numbers – User Datagram protocol – Transmission Control Protocol – SCTP.

#### UNIT V APPLICATION LAYER

9

WWW and HTTP - FTP - Email -Telnet -SSH - DNS - SNMP.

#### LIST OF EXPERIMENTS:

15

- 1. Simple client server program.
- 2. Socket program for echo/ping commands.
- 3. Implementing Link state routing algorithm.
- 4. Implementing distance vector routing algorithm.
- 5. Study of Network Simulator (NS2 or NS3 ) and Simulation of Congestion Control Algorithms using NS.
- 6. Study of TCP/UDP performance using Simulation tool.
- Simulation of error correction code (like CRC).
- 8. Traffic Analysis using Wireshark.

**TOTAL: 60 PERIODS** 

### LAB REQUIREMENTS:

- 1. C/C++/JAVA/Equivalent compiler
- 2. Network Simulator like NS2/OPNET/Wireshark

#### TEXT BOOKS:

- 1. Behrouz A. Forouzan, "Data communications and networking with TCP/IP protocol suite", Sixth Edition, McGraw Hill, cop. 2022.
- 2. Larry L. Peterson, Bruce S. Davie, "Computer Networks: A Systems Approach", Fifth Edition, Morgan Kaufmann Publishers Inc., 2012.

#### REFERENCES:

- 1. William Stallings, "Data and Computer Communications", Tenth Edition, Pearson Education, 2014.
- 2. Nader F. Mir, "Computer and Communication Networks", Second Edition Prentice Hall, 2014.
- 3. Ying-Dar Lin, Ren-Hung Hwang and Fred Baker, "Computer Networks: An Open Source Approach", McGraw Hill Publisher, 2011.
- 4. James F. Kurose, Keith W. Ross, Computer Networking, A Top-Down Approach Featuring the Internet, Sixth Edition, Pearson Education, 2013.

5. Andrew S. Tanenbaum, David J. Wetherall, "Computer Networks", 5th edition, Pearson Education, 2011

#### WEB REFERENCES:

- 1. https://swayam.gov.in/nd2\_cec19\_cs07/preview
- 2. https://nptel.ac.in/courses/106105081/
- 3. https://www.isi.edu/nsnam/ns/

#### **ONLINE RESOURCES:**

- https://ptgmedia.pearsoncmg.com/images/9780789749048/ samplepages/0789749041.pdf
- 2. https://www.cse.iitb.ac.in/~sri/cs348/cs378-lab00-overview.pdf
- 3. https://freevideolectures.com/course/2276/computer-networks
- 4. https://www.youtube.com/watch?v=g8iY36onLeM&list=PLWPirh4EWFpHJrW1D9UB24wsbM3zx7QMx

#### OUTCOMES:

#### Upon completion of the course, the student should be able to

- 1. Understand the basic layers and its functions in computer networks. (K2)
- 2. Demonstrate the performance of a network. (K2)
- 3. Explain the basics of how data lows from one node to another. (K2)
- 4. Understand IEEE standards, analyze and design routing algorithms. (K2)
- 5. Describe the working of various transport and application layer protocols.(K2)
- $6. \quad Apply the protocols for various functions in the network. (K3)\\$

#### CO-PO, PSO MAPPING:

	P01	PO2	PO3	PO4	PO5	PO6	P07	P08	PO9	PO10	P011	PO12	PSO1	PSO2
CO1	3	3	3	1	3	2	2	-	2	1	-	1	3	2
CO2	3	3	2	-	-	-	1	-	-	-	-	-	2	1
CO3	3	3	3	-	1	-	1	-	-	1	-	1	3	1
CO4	3	3	3	-	-	-	1	-	-	1	-	-	2	2
CO5	3	3	3	-	1	-	2	-	-	1	-	1	3	2
C06	3	3	3	-	1	-	1	-	-	1	-	-	3	2

### **SEMESTER - IV**

20CSPC401	OPERATING SYSTEMS	L	Т	Р	С
SDG NO. 4&9	OPERATING SYSTEMS	3	0	0	3

#### **OBJECTIVES:**

- To understand the basic concepts, functions of Operating Systems, Processes and Threads
- To analyze Scheduling algorithm and understand the concept of Deadlock
- To analyse various Memory Management schemes and understand I/O management and File Systems
- To be familiar with the basics of Linux system and Mobile OS like iOS and Android

#### UNIT I OPERATING SYSTEM OVERVIEW

7

Computer System Overview-Basic Elements - Instruction Execution - Interrupts - Memory Hierarchy - Cache Memory - Direct Memory Access - Multiprocessor and Multicore Organization - Operating System Overview-Objectives and Functions - Evolution of Operating System - Computer System Organization Operating System Structure and Operations - System Calls - System Programs - OS Generation and System Boot.

#### UNIT II PROCESS MANAGEMENT

11

Processes - Process Concept - Process Scheduling - Operations on Processes - Inter-process Communication - CPU Scheduling - Scheduling Criteria - Scheduling Algorithms- Multiple - Processor Scheduling - Real Time Scheduling - Threads - Overview - Multithreading Models - Threading Issues - Process Synchronization - The Critical - Section Problem - Synchronization Hardware - Mutex Locks - Semaphores - Classic Problems of Synchronization - Critical Regions - Monitors - Deadlock - System Model - Deadlock Characterization - Methods for Handling Deadlocks - Deadlock Prevention - Deadlock Avoidance - Deadlock Detection - Recovery from Deadlock.

#### UNIT III STORAGE MANAGEMENT

9

Main Memory – Background, Swapping, Contiguous Memory Allocation - Paging - Segmentation - Segmentation with Paging - 32 and 64 Bit Architecture Examples - Virtual Memory – Background - Demand Paging - Page Replacement - Allocation - Thrashing - Allocating Kernel Memory - OS Examples.

#### UNIT IV FILE SYSTEMS AND I/O SYSTEMS

9

Mass Storage System – Overview of Mass Storage Structure - Disk Structure - Disk Scheduling and Management - Swap Space Management - File-System Interface - File Concept - Access Methods - Directory Structure - Directory Organization - File System Mounting - File Sharing and Protection - File System Implementation - File System Structure - Directory Implementation - Allocation Methods - Free Space Management - Efficiency and Performance - Recovery - I/O Systems - I/O Hardware - Application I/O Interface - Kernel I/O Subsystem - Streams - Performance.

#### UNITY CASE STUDY

9

Linux System - Design Principles - Kernel Modules - Process Management - Scheduling - Memory Management - Input-Output Management - File System - Inter-Process Communication - Mobile OS - iOS and Android - Architecture and SDK Framework - Media Layer - Services Layer - Core OS Layer - File System.

**TOTAL: 45 PERIODS** 

#### **TEXT BOOK:**

- 1. Abraham Silberschatz, Peter Baer Galvin and Greg Gagne, "Operating System Concepts", 9th Edition, John Wiley and Sons Inc., 2012.
- William Stallings, "Operating Systems Internals and Design Principles",7th Edition, Prentice Hall, 2011

#### **REFERENCES:**

- 1. Ramez Elmasri, A. Gil Carrick, David Levine, "Operating Systems A Spiral Approach", Tata McGraw Hill Edition, 2010.
- 2. AchyutS.Godbole, Atul Kahate, "Operating Systems", McGraw Hill Education, 2016.
- 3. Andrew S. Tanenbaum, "Modern Operating Systems", Second Edition, Pearson Education, 2004.
- 4. Gary Nutt, "Operating Systems", Third Edition, Pearson Education, 2004.
- 5. Harvey M. Deitel, "Operating Systems", Third Edition, Pearson Education, 2004.

#### **WEB REFERENCES:**

- 1. https://nptel.ac.in/courses/106/106/106106144/
- 2. https://www.coursera.org/courses?query=operating%20system
- 3. https://www.computerhope.com/jargon/o/os.html
- 4. https://www.os-book.com/OS9/slide-dir/
- 5. http://web.iitd.ac.in/~minati/MTL458.html

#### **ONLINE RESOURCES:**

- 1. https://www.udacity.com/course/introduction-to-operating-systems-ud923
- 2. https://freevideolectures.com/course/3670/introduction-to-operating-systems

#### **OUTCOMES:**

### Upon the completion of the course, the students should be able to

- 1. Understand the basic concepts and functions of the operating system. (K2)
- 2. Analyze various scheduling algorithms. (K4)
- 3. Understand deadlock, prevention and avoidance algorithms. (K2)
- 4. Compare and contrast various memory management schemes. (K4)
- 5. Understand the functionality of file systems (K2)
- 6. Understand the performance of administrative tasks on Linux servers. (K2)

#### **CO-PO, PSO MAPPING:**

	P01	P02	PO3	P04	P05	P06	P07	P08	PO9	PO10	P011	PO12	PSO1	PSO2
CO1	3	3	1	-	1	-	1	1	-	-	-	1	2	2
CO2	3	3	3	2	2	-	1	1	-	-	-	1	2	2
CO3	3	3	2	2	2	-	1	1	-	-	-	1	2	2
CO4	2	2	3	2	2	-	1	1	-	-	-	1	2	2
CO5	3	3	3	2	2	-	1	1	1	-	1	1	2	2
C06	3	3	2	2	2	-	1	1	1	-	1	1	2	2

### **SEMESTER - IV**

20CSPC402 SDG NO. 4&9

DATABASE MANAGEMENT SYSTEMS

L Т C 3 3 0

#### **OBJECTIVES:**

- To design a database using ER diagrams, convert them to Relational Databases and to write SQL Queries
- To understand the fundamental concepts of Transaction Processing, Concurrency Control techniques and Recovery procedures
- To understand the Internal Storage structures and about the Query **Processing Techniques**
- To have an introductory knowledge about the Object Databases, XML Databases and NoSQL Databases

#### UNIT I DATABASE DESIGN

7

Purpose of Database System - Views of Data - Database System Architecture-Data Models - Entity Relationship Model - ER Diagrams - Enhanced ER Model.

#### UNIT II RELATIONAL DATABASES

11

Introduction to Relational Databases - Relational Model-ER-to-Relational Mapping- Keys -Relational Algebra - SQL Fundamentals - Advanced SQL features - Embedded SOL- Dynamic SOL-Functional Dependencies - Non-loss Decomposition - First - Second - Third Normal Forms - Dependency Preservation - Boyce/CoddNormal Form - Multi Valued Dependencies and Fourth Normal Form - Join Dependencies and Fifth Normal Form.

#### TRANSACTIONS UNIT III

Transaction Concepts - ACID Properties - Schedules - Serializability -Concurrency Control - Need for Concurrency - Locking Protocols - Two Phase Locking - Deadlock - Transaction Recovery - Save Points - Isolation Levels -SQL Facilities for Concurrency and Recovery.

#### **UNIT IV IMPLEMENTATION TECHNIQUES**

9

RAID - File Organization - Organization of Records in Files - Indexing and Hashing -Ordered Indices - B+ Tree Index Files - B Tree Index Files - Static Hashing - Dynamic Hashing - Query Processing Overview - Algorithms for SELECT and JOIN operations - Query optimization using Heuristics - Cost Estimation.

#### UNIT V ADVANCED TOPICS

Distributed Databases - Architecture - Data Storage - Transaction Processing -88

Object Based Databases - Object Database Concepts - Object Relational Features - ODMG Object Model - ODL - OQL - XML Databases - XML Hierarchical Model - DTD - XML Schema - Xquery.

**TOTAL: 45 PERIODS** 

#### **TEXT BOOKS:**

- 1. Abraham Silberschatz, Henry F. Korth, S. Sudharshan, "Database System Concepts", Seventh Edition, Tata McGraw Hill, 2020.
- 2. RamezElmasri, Shamkant B. Navathe, "Fundamentals of Database Systems", Seventh Edition, Pearson Education, 2016.

#### REFERENCES:

- 1. C.J.Date, A.Kannan, S.Swamynathan, "An Introduction to Database Systems", Eighth Edition, Pearson Education, 2006.
- 2. Raghu Ramakrishnan, "Database Management Systems", Fourth Edition, McGraw-Hill Education, 2015.
- 3. G.K.Gupta,"Database Management Systems", Tata McGraw Hill, 2011.

#### WEB REFERENCES:

- https://swayam.gov.in/nd1\_noc19\_cs46/
- $2. \quad http://www.nptelvideos.in/2012/11/database-management-system.html \\$
- 3. https://www.classcentral.com/course/swayam-database-management-system-9914
- 4. http://learnsql.com
- 5. https://www.w3schools.com/sql/default.asp
- 6. https://www.khanacademy.org/computing/computer-programming/sql

#### **OUTCOMES:**

### Upon completion of the course, the student should be able to

- 1. Discuss the concepts of database to apply the Relational, ER model for design and SQL for implementation of the database. (K2)
- 2. Recognize and identify the use of normalization and functional dependencies to reine the database system. (K1)
- 3. Demonstrate various SQL queries for the Transaction Processing & Locking using concept of Concurrency control. (K2)
- 4. Build the query processing techniques for the optimization of SQL queries. (K3)
- 5. Implement the indexing and hashing techniques for the organisation of database records. (K3)

6. Illustrate how the advanced databases differ from the traditional databases. (K2)

#### CO-PO, PSO MAPPING:

	P01	PO2	PO3	P04	PO5	P06	P07	P08	PO9	PO10	P011	PO12	PSO1	PSO2
CO1	2	1	1	1	2	1	0	0	0	0	0	0	2	2
CO2	2	2	2	2	1	1	0	0	0	0	0	0	2	2
CO3	2	1	2	1	2	1	0	0	0	0	0	0	2	2
CO4	2	2	2	2	1	1	0	0	0	0	0	0	2	2
CO5	2	2	2	2	1	1	0	0	0	0	0	0	2	2
CO6	2	2	2	1	2	1	0	0	0	0	0	0	2	2

### **SEMESTER - IV**

20CSPC403	OBJECT ORIENTED SOFTWARE	L	T	Р	С	
SDG NO. 4	ENGINEERING	3	0	0	3	

### **OBJECTIVES:**

- To address the real time complex Engineering problems using innovative approaches with strong core computing skills
- To apply Core-analytical knowledge and appropriate techniques and provide solutions to real time challenges of National and Global society
- To understand the concepts of OOAD and Design projects using UML diagrams
- To improve the Software Design with Design Patterns

#### UNIT I SOFTWARE PROCESS AND AGILE DEVELOPMENT

9

Introduction to Software Engineering - Software Process - Perspective and Specialized Process Models - Introduction to Agility-Agile process-Extreme Programming-XP Process.

#### UNIT II REQUIREMENTS ANALYSIS AND SOFTWARE DESIGN

9

**Software Requirements:** Functional And Non-Functional - User Requirement - System Requirements - Software Requirements Document - Requirement Engineering Process - Feasibility Studies - Requirements Elicitation and Analysis -Requirements Validation - Requirements



Management - Design Process - Design Concepts - Design Model - Design Heuristic - Architectural Design - Architectural Styles - Architectural Design - Architectural Mapping using Data Flow.

#### UNIT III STATIC AND DYNAMIC UML DIAGRAMS

9

Introduction To OOAD with OO Basics-Unified Process-Usecase – Case Study-The Next Gen Pos System, Inception –Use Case Modeling - Relating Use Cases-Include, Extend And Generalization-Class Diagram-Elaboration-Domain Model-Finding Conceptual Classes And Description Classes-Associations-Attributes-Aggregation And Composition-Dynamic Diagrams-UML Interaction Diagrams-System Sequence Diagram-Collaboration Diagram-State Machine Diagram And Modeling-Activity Diagram.

#### UNIT IV IMPLEMENTATION UML DIAGRAMS AND DESIGN PATTERNS 9

Implementation Diagrams-Package Diagram-Component and Deployment Diagrams - GRASP: Designing Objects with Responsibilities - Creator - Information Expert - Low Coupling-High Cohesion-Controller Design Patterns - Creational - Factory Method - Structural - Bridge - Adapter - Behavioral-Strategy-Observer-Applying GoF Design Patterns-Mapping Design to Code.

#### UNITY TESTING AND MAINTENANCE

9

Software Testing Fundamentals-Internal And External Views of Testing-White Box Testing – Basis Path Testing - Control Structure Testing - Black Box Testing- Regression Testing – Unit Testing – Integration Testing – Validation Testing – System Testing and Debugging –Software Implementation Techniques: Coding Practices - Refactoring - Maintenance and Reengineering-BPR Model - Reengineering Process Model - Reverse and Forward Engineering.

**TOTAL: 45 PERIODS** 

#### **TEXT BOOKS:**

- 1. Roger S. Pressman, "Software Engineering A Practitioner's Approach", Sixth Edition, McGraw Hill International Edition, 2005
- 2. Craig Larman, "Applying UML and Patterns: An Introduction to Object-Oriented Analysis and Design and Iterative Development", Third Edition, Pearson Education, 2005.

#### REFERENCES:

1. Rajib Mall, "Fundamentals of Software Engineering", Third Edition, PHI Learning Private Limited, 2009.

- Pankaj Jalote, "Software Engineering, A Precise Approach", Wiley India, 2010.
- Erich Gamma, Richard Helm, Ralph Johnson, John Vlissides, "Design patterns: Elements of Reusable Object-Oriented Software", Addison-Wesley, 1995.
- 4. Martin Fowler, "UML Distilled: A Brief Guide to the Standard Object Modeling Language", Third edition, Addison Wesley, 2003.
- 5. Ian Sommerville, "Software Engineering", Seventh Edition, Pearson Education Asia, 2007.
- 6. Ali Bahrami, "Object Oriented Systems Development", McGraw Hill International Edition, 1999.

#### WEB REFERENCES:

- 1. https://swayam.gov.in/nd1\_noc19\_cs69/preview
- 2. https://nptel.ac.in/noc/courses/noc19/SEM2/noc19-cs69
- 3. https://nptel.ac.in/courses/106/105/106105182/
- 4. https://en.wikipedia.org/wiki/Object-oriented\_analysis\_and\_design
- https://www.tutorialspoint.com/object\_oriented\_analysis\_design/ ooad\_object\_oriented\_analysis.htm

#### **ONLINE RESOURCES:**

- 1. http://www.vssut.ac.in/lecture\_notes/lecture1428551142.pdf
- 2. https://freevideolectures.com/course/2318/software-engineering
- 3. https://courses.cs.washington.edu/courses/cse403/01au/lectures/
- 4. https://cosmolearning.org/courses/introduction-to-software-engineering/video-lectures/
- 5. https://www.ece.rutgers.edu/~marsic/books/SE/instructor/slides/

#### **OUTCOMES:**

### Upon completion of the course, the student should be able to

- 1. Identify the key activities in managing a software project and Compare different process models.(K1)
- 2. Understand Concepts of requirements engineering and Analysis Modeling. (K2)
- 3. Apply systematic procedure for software design and deployment. (K3)
- 4. Compare and contrast the various testing and maintenance. (K5)
- 5. Express software design with UML diagrams.(K2)
- 6. Convert UML based software design into pattern based design using design patterns. (K3)

#### CO-PO, PSO MAPPING:

	P01	PO2	PO3	P04	PO5	P06	P07	P08	PO9	PO10	PO11	PO12	PSO1	PSO2
CO1	3	2	-	2	3	3	2	3	3	3	3	-	-	3
CO2	3	2	-	2	3	3	2	2	3	3	3	-	-	3
CO3	3	2	-	3	3	3	3	1	3	3	3	1	1	3
CO4	3	3	3	3	3	3	3	2	3	2	2	2	3	2
CO5	3	3	3	3	3	3	3	2	3	2	2	2	3	2
CO6	3	2	-	2	3	3	2	3	3	3	3	-	_	3

### **SEMESTER - IV**

20ITPC401	DESIGN AND ANALYSIS OF	L	Т	Р	С
SDG NO. 4	ALGORITHMS	2	1	0	3

### **OBJECTIVES:**

- To understand and apply the algorithm analysis techniques
- To critically analyze the efficiency of alternative algorithmic solutions for the same problem
- To understand different algorithm design techniques
- To understand the limitations of Algorithmic power

#### UNIT I INTRODUCTION

10

Notion of an Algorithm – Fundamentals of Algorithmic Problem Solving – Important Problem Types – Fundamentals of the Analysis of Algorithmic Efficiency – Asymptotic Notations and their properties - Analysis Framework – Empirical analysis - Mathematical analysis for Recursive and Non-recursive algorithms – Visualization.

### UNIT II BRUTE FORCE AND DIVIDE-AND-CONQUER

9

Brute Force – Computing an – String Matching - Closest-Pair and Convex-Hull Problems - Exhaustive Search - Travelling Salesman Problem - Knapsack Problem - Assignment Problem.

Divide and Conquer Methodology – Binary Search – Merge sort – Quick sort – Heap Sort - Multiplication of Large Integers – Closest-Pair and Convex - Hull Problems.

### UNIT III DYNAMIC PROGRAMMING AND GREEDY TECHNIQUES 9

Dynamic programming – Principle of optimality - Coin Changing Problem - Computing a Binomial Coefficient – Floyd's Algorithm – Multi Stage Graph - Optimal Binary Search Trees – Knapsack Problem and Memory functions - Greedy Technique – Container Loading Problem - Prim's Algorithm and Kruskal's Algorithm – 0/1 Knapsack Problem - Optimal Merge pattern - Huffman Trees.

#### UNIT IV ITERATIVE IMPROVEMENT

8

The Simplex Method - The Maximum-Flow Problem – Maximum Matching in Bipartite Graphs - Stable Marriage problem.

#### UNIT V COPING WITH THE LIMITATIONS OF ALGORITHM POWER 9

Lower - Bound Arguments - P, NP, NP - Complete and NP-Hard Problems-Backtracking - n-Queen Problem - Hamiltonian Circuit Problem - Subset Sum Problem. Branch and Bound - LIFO Search and FIFO Search - Assignment Problem - Knapsack Problem - Travelling Salesman Problem - Approximation Algorithms for NP-Hard Problems - Travelling Salesman Problem - Knapsack Problem.

**TOTAL: 45 PERIODS** 

#### **TEXT BOOKS:**

- AnanyLevitin, "Introduction to the Design and Analysis of Algorithms", Third Edition, Pearson Education, 2012.
- 2. Ellis Horowitz, Sartaj Sahni and Sanguthevar Rajasekaran, "Computer Algorithms/C++", Second Edition, Universities Press, 2007.

#### REFERENCES:

- Thomas H.Cormen, Charles E.Leiserson, Ronald L. Rivest and Clifford Stein, "Introduction to Algorithms", Third Edition, PHI Learning Private Limited, 2012.
- 2. Alfred V.Aho, John E. Hopcroft and Jeffrey D. Ullman, "Data Structures and Algorithms", Pearson Education, Reprint 2006.
- 3. Harsh Bhasin, "Algorithms Design and Analysis", Oxford university press, 2016.
- 4. S. Sridhar, "Design and Analysis of Algorithms", Oxford university press, 2014.

#### WEB REFERENCES:

- 1. https://nptel.ac.in/courses/106101060
- 2. https://www.cse.iitm.ac.in/course\_details.php?arg=OTI
- 3. https://swayam.gov.in/nd1\_noc19\_cs47/previ

#### **ONLINE RESOURCES:**

- 1. https://ocw.mit.edu/courses/electrical-engineering-and-computer-science/6-046j-design-and-analysis-of-algorithms-spring-2015/
- 2. http://www.learnalgorithms.in/
- 3. https://courses.cs.vt.edu/csonline/Algorithms/Lessons/
- 4. http://openclassroom.stanford.edu/MainFolder/Course Page.php?course=IntroToAlgorithms.

#### OUTCOMES:

### Upon completion of the course, the student should be able to

- 1. Review the fundamentals of algorithmic problem solving and analyzing efficiency of algorithms [K2]
- 2. Apply mathematical formulation, complexity analysis and methodologies to solve recurrence relations for algorithms [K3]
- 3. Compare the time complexities of various algorithms [K3]
- 4. Critically analyze the different algorithm design techniques for a given problem [K3]
- 5. Illustrate NP class problems and formulate solutions using standard approach [K2]
- 6. Articulate solutions for real life problems using algorithm design principles [K3]

#### CO-PO, PSO MAPPING:

	P01	P02	PO3	P04	PO5	PO6	P07	PO8	PO9	PO10	P011	PO12	PSO1	PSO2
CO1	3	3	1	0	0	0	0	0	0	0	0	0	0	1
CO2	3	3	1	0	0	0	0	0	0	0	0	0	0	1
CO3	2	3	0	1	0	0	0	0	0	0	0	0	0	1
CO4	2	3	0	2	0	0	0	0	0	0	0	0	0	1
CO5	1	2	0	1	0	0	0	0	0	0	0	0	0	1
C06	1	2	1	2	0	0	0	0	0	0	0	0	0	1

### **SEMESTER - IV**

 
 20CSPL401 SDG NO. 4 & 9
 OPERATING SYSTEMS LABORATORY
 L
 T
 P
 C

 0
 0
 3
 1.5

#### **OBJECTIVES:**

- To learn Unix commands and Shell programming
- To implement various CPU scheduling algorithm, Process Creation and Interprocess Communication
- To implement Deadlock avoidance and Deadlock Detection algorithms
- To implement Page Replacement algorithms and File strategies

#### **LIST OF EXPERIMENTS:**

- 1. Basics of UNIX commands & Administrator commands (man, uptime, users, service, pkill, pmap, wget, free, Shutdown commands, ping, su, who, env).
- 2. Write programs using the following system calls of UNIX operating system fork, exec, getpid, exit, wait, close, stat, opendir, readdir.
- 3. Write programs to simulate UNIX commands like cp, ls, grep, etc.
- 4. Shell Programming.
- 5. Write programs to implement the various CPU Scheduling Algorithms.
- 6. Implementation of Semaphores.
- 7. Implementation of Shared memory and IPC.
- $8. \quad Implementation \ of \ Bankers \ Algorithm \ for \ Deadlock \ Avoidance.$
- 9. Implementation of Deadlock Detection Algorithm.
- $10. \ \ Write\ program\ to\ implement\ Threading\ \&\ Synchronization\ Applications.$
- 11. Implementation of the following Memory Allocation Methods for fixed partition
  - a) First Fit b) Worst Fit c) Best Fit
- 12. Implementation of Paging Technique of Memory Management.
- 13. Implementation of the following Page Replacement Algorithmsa) FIFOb) LRUc) LFU
- 14. Implementation of the various File Organization Techniques.
- 15. Implementation of the following File Allocation Strategies
  - a) Sequential b) Indexed c) Linked

**TOTAL: 45 PERIODS** 

### LAB REQUIREMENTS

 Standalone desktops with C / C++ / Java / Equivalent compiler 30 Nos. with Linux OS

#### **OUTCOMES:**

### On completion of this laboratory course, the student should be able to

- 1. Compare the performance of various CPU Scheduling Algorithms (K4)
- 2. Implement Deadlock avoidance and Detection Algorithms (K2)
- 3. Implement Semaphores. Create processes and implement IPC (K2)
- 4. Analyze the performance of the various Page Replacement Algorithms (K4)
- 5. Implement File Organization and File Allocation Strategies (K2)
- 6. Implement File Allocation Strategies (K2)

#### **CO-PO,PSO MAPPING:**

	P01	PO2	PO3	P04	PO5	P06	P07	P08	PO9	PO10	P011	PO12	PSO1	PSO2
CO1	3	3	1	-	1	-	-	-	-	-	-	1	2	2
CO2	3	3	3	2	1	1	1	2	2	2	1	2	2	2
CO3	3	3	3	3	1	2	1	2	2	2	2	2	2	2
CO4	3	3	3	2	1	-	-	1	1	1	1	2	2	2
CO5	3	3	3	2	1	-	-	1	1	1	1	1	2	2
CO6	3	3	2	2	1	-	-	1	1	1	1	1	2	2

### **SEMESTER - IV**

200	SPL402	DATABASE MANAGEMENT SYSTEMS	L	Т	Р	С
SDG	NO. 4&9	LABORATORY	0	0	3	1.5

### **OBJECTIVES:**

- To learn the use of Data Definition, Data Manipulation Commands, Nested and Join queries
- To understand Functions, Procedures and Procedural extensions of databases
- To be familiar with the use of a Front End tool
- To understand design and implementation of typical Database applications

#### **LIST OF EXPERIMENTS:**

- Data Definition Commands, Data Manipulation Commands for inserting, deleting, updating and retrieving Tables and Transaction Control statements.
- 2. Database Querying Simple queries, Nested queries, Sub queries and Joins.

- 3. Implementation of Views, Sequences and Synonyms.
- 4. Database Programming: Implicit and Explicit Cursors.
- 5. Procedures and Functions.
- 6. Triggers.
- 7. Exception Handling.
- 8. Database Design using ER Modeling, Normalization and Implementation for any application.
- 9. Database Connectivity with Front End Tools.
- 10. Case Study using Real Life Database applications.

**TOTAL: 45 PERIODS** 

# LAB REQUIREMENTS SOFTWARE

Front end: VB/VC++/JAVA or Equivalent

Back end: Oracle / SQL / MySQL/ Postgres / DB2 or Equivalent

#### **OUTCOMES:**

### On completion of this laboratory course, the student should be able to

- 1. Use typical data definitions and manipulation commands. (K1)
- 2. Design applications to test Nested and Join Queries. (K3)
- 3. Implement simple applications that use Views. (K3)
- $4. \ \ Critically analyze the use of Tables, Views, Functions and Procedures. (K4)$
- 5. Make use of ER modeling and normalization to design and implement database. (K3)
- 6. Implement real life applications that require a Front-end Tool as a Team. (K3)

#### CO-PO, PSO MAPPING:

	P01	PO2	PO3	PO4	PO5	PO6	P07	PO8	PO9	PO10	P011	PO12	PSO1	PSO2
CO1	2	1	1	1	2	1	0	0	0	0	0	0	2	2
CO2	2	2	2	1	2	1	0	0	0	0	0	0	2	2
CO3	2	2	2	1	2	1	0	0	0	0	0	0	2	2
CO4	2	2	2	1	2	1	0	0	0	0	0	0	2	2
CO5	2	2	2	2	1	1	0	0	0	0	0	0	2	2
CO6	2	2	2	1	2	1	0	0	0	0	0	0	2	2

# **SEMESTER - IV**

20CSTE401	LIVE-IN-LAB - II	L	Т	Р	С
SDG NO. 4,11&15	LIVE-IN-LAD - II	0	0	2	1

## **OBJECTIVES:**

- To provide opportunities for the students, expose to Industrial environment and real time work
- To offer students a glimpse into real world problems and challenges that need IT based solutions
- To improve the team building, communication and management skills of the students
- To introduce students to the vast array of literature available of the various research challenges in the field of CSE

## **COURSE METHODOLOGY:**

- 1. This initiative is designed to inculcate ethical principles of research and to get involve in life-long learning process for the students.
- 2. The course must involve engineering design with realistic constraints. It must also include appropriate elements of the following: Engineering standards, design analysis, modeling, simulation, experimentation, prototyping, fabrication, correlation of data, and software development.
- 3. Project can be individual work or a group project, with maximum of 3 students. In case of group project, the individual project report of each student should specify the individual's contribution to the group project.
- 4. On completion of the project, the student shall submit a detailed project report. The project should be reviewed and the report shall be evaluated and the students shall appear for a viva-voce oral examination on the project approved by the Coordinator and the project guide.

#### **EVALUATION:**

- $1. \ \ First \, evaluation \, (Immediately \, after \, first \, internal \, examination \, ) : 20 \, marks$
- Second evaluation (Immediately after second internal examination): 30marks
- $3. \ \ Final\, evaluation\,\, (Last\, week\, of the\, semester) : 50 marks$

**Note:** All the three evaluations are mandatory for course completion and for awarding the final grade

**TOTAL: 45 PERIODS** 

#### **OUTCOMES:**

# Upon completion of the course, the students should be able to

- 1. Conduct literature survey to identify the gap and an application oriented research problem in the specific domain (K4)
- 2. Design and validate the proposed system using simulation (K6)
- 3. Prototype the proposed system(K5)
- 4. Analyze the obtained results and prepare a technical report (K4)
- 5. Publish the work in journals and apply for the patents.(K3)
- 6. Prepare for industrial environment and real time work(K3)

# CO-PO, PSO MAPPING:

	P01	P02	PO3	P04	P05	P06	P07	P08	PO9	PO10	P011	PO12	PSO1	PSO2
CO1	3	3	2	2	2	2	2	2	3	2	2	3	3	3
CO2	3	3	3	2	3	3	2	2	3	3	3	3	3	3
CO3	2	2	2	1	2	1	1	1	3	2	3	3	3	2
CO4	2	2	2	1	2	1	1	1	3	2	3	3	3	2
CO5	2	2	2	1	2	1	1	1	3	2	3	3	3	2
CO6	2	2	2	2	3	2	2	2	2	2	3	3	3	3

# **SEMESTER - IV**

1	20CSTP401	SVII I FNIJANCTAAFNT	L	Т	Р	С	
!	SDG NO. 4	SKILL ENHANCEMENT	0	0	2	1	

#### APTITUDE AND COGNITIVE SKILLS - PHASE 1

# **OBJECTIVES:**

- Improve their quantitative ability.
- Improve their reasoning ability.
- Enhance their verbal ability through vocabulary building and grammar
- Equip with creative thinking and problem solving skills

# UNIT I QUANTITATIVE ABILITY - III

10

Compound Interest - Profit and Loss- Partnership - Percentage- Set Theory

# UNIT II QUANTITATIVE ABILITY - IV

True Discount-Ratio and Proportion - Simplification - Problems On H.C.F and L.C.M

# UNIT III REASONING ABILITY - II

8

10

Course of Action - Cause and Effect - Statement and Conclusion - Statement and Argument - Data Sufficiency (DS) - Statement and Assumption - Making Assumptions.

# UNIT IV VERBAL ABILITY - II

10

 $Change\ of\ Voice\ -\ Change\ of\ Speech\ -\ Letter\ and\ Symbol\ Series\ -\ Essential\ Part-Verbal\ Reasoning\ -\ Analyzing\ Arguments.$ 

# UNIT V CREATIVITY ABILITY - II

7

 $\label{lem:seating arrangement - Direction Sense Test - Character Puzzles - Missing \\ Letters Puzzles - Mirror \& Water I mages.$ 

**TOTAL: 45 PERIODS** 

#### REFERENCES:

- 1. Quantitative Aptitude for Competitive Exams by R. S. Agarwal
- 2. Quantum CAT by Sarvesh Verma
- 3. A Modern Approach to Logical Reasoning by R. S. Agarwal
- 4. Verbal Ability and Reading Comprehension by Arun sharma

#### ADVANCED C PROGRAMMING - PHASE 2

# **COURSE OBJECTIVE:**

- To improve C programming skills with understanding of code organization and functional hierarchical decomposition with using complex data types.
- To understand procedural programming methods using Dynamic memory Allocation.

# UNIT I INTRODUCTION TO RECURSION

9

Introduction to Recursion, Types of Recursion - Head Recursion , Tail Recursion, Tree Recursion, Indirect Recursion and Nested Recursion . Recursion vs Looping - Analysis on efficiency of looping and recursion, Working of recursive code in main memory. Recurrence Relation , Different types of recurrence relation. Deriving time complexity and space complexity using recurrence relation.

# UNIT II GROWTH FUNCTIONS AND RECURSION

Polynomial Equations, Compare growth functions - order growth functions, omega growth functions, theta growth functions - Constant time, Linear time, Logarithmic time, Quadratic time and exponential time. Problems on Recursions - Factorial Number, Sum of first N Natural Numbers, Nth Fibonacci Number, Exponent Function, Taylor Series, Tower of Hanoi.

# UNIT III STORAGE CLASSES, THE PREPROCESSOR AND DYNAMIC MEMORY ALLOCATION

9

9

Storage Classes and Visibility, Automatic or local variables, Global variables, Static variables, External variables, File Inclusion, Macro Definition and Substitution, Macros with Arguments, Nesting of Macros, Conditional Compilation, Dynamic Memory Allocation, Allocating Memory with malloc, Allocating Memory with calloc, Freeing Memory, Reallocating Memory Blocks, Pointer Safety, The Concept of linked list, Inserting a node by using Recursive Programs, Sorting and Reversing a Linked List, Deleting the Specified Node in a Singly Linked List.

#### UNIT IV FILE MANAGEMENT

9

Defining and Opening a file, Closing Files, Input/output Operations on Files, Predefined Streams, Error Handling during I/O Operations, Random Access to Files, Command Line Arguments.

#### UNIT V BIT MANIPULATION

9

The hexadecimal number system, C bitwise operators, Working with individual bits, How to check if a given number is a power of 2, Count the number of ones in the binary representation of the given number, Check if the ith bit is set in the binary form of the given number, How to generate all the possible subsets of a set, Find the largest power of 2 (most significant bit in binary form), which is less than or equal to the given number N, Tricks with Bits, Applications of bit operations.

# **TOTAL: 45 PERIODS**

#### REFERENCES:

- 1. R. G. Dromey, "How to Solve It By Computer", Pearson, 1982
- 2. A.R. Bradley, "Programming for Engineers", Springer, 2011
- 3. Kernighan and Ritchie, "The C Programming Language", (2nd ed.) Prentice Hall, 1988

#### **COURSE OUTCOMES:**

# Upon completion of this course, the students should be able to:

- 1. Analyze their quantitative ability. (K4)
- 2. Understand the ability of arithmetic reasoning along with creative thinking and problem solving skills. (K2)
- 3. Create their verbal ability through vocabulary building and grammar. (K6)
- 4. Evaluate code organization and functional hierarchical decomposition with complex data types. (K5)
- 5. Understand C programming skills to apply advanced structured and procedural programming. (K2)
- 6. Apply Various File and Bit Manipulation algorithms in Problem Solving. (K3)

# CO-PO & PSO MAPPING:

	P01	P02	PO3	P04	P05	P06	P07	P08	P09	PO10	P011	PO12	PSO1	PSO2
CO1	-	-	-	-	3	2	-	3	2	3	-	2	-	-
CO2	-	-	-	-	3	2	-	3	2	3	-	2	-	-
CO3	-	-	-	-	3	2	-	-	1	3	-	2	-	-
CO4	-	-	-	-	3	2	-	3	3	3	-	2	2	2
CO5	-	-	-	-	3	2	-	-	2	3	-	2	2	2
CO6	-	-	-	-	3	2	-	-	2	3	-	2	2	2

Syllabus	CSE
----------	-----

# **SEMESTER - V**

20CSPC501	INTERNET PROGRAMMING	L	T	Р	С
SDG NO. 4 & 9	INTERNET PROGRAMMING	3	0	0	3

# **OBJECTIVES:**

- Understand different Internet Technologies
- Be exposed to Java specific Web services architecture
- Create Dynamic Web Pages using different Scripting
- Build tools that assist in automating data transfer over the Internet.

# UNIT I WEBSITE BASICS, HTML 5, CSS 3, WEB 2.0

9

Web Essentials: Clients, Servers And Communication –World Wide Web – HTML5 – Tables – Lists – Image – HTML5 Control Elements – Semantic Elements – Drag And Drop – Audio – Video Controls - CSS3 – Inline, Embedded and External Style Sheets – Rule Cascading – Inheritance – Backgrounds – Border Images – Colors – Shadows – Text – Transformations – Transitions – Animations.

#### UNIT II CLIENT SIDE PROGRAMMING

9

Java Script: An Introduction to Javascript–Javascript DOM Model-Date and Objects,- Regular Expressions- Exception Handling-Validation-Built-In Objects-Event Handling-DHTML with Javascript-JSON Introduction – Syntax – Function Files – HTTP Request – SQL.

## UNIT III SERVER SIDE PROGRAMMING

9

Servlets: Java Servlet Architecture - Servlet Life Cycle- Form GET and POST actions- Session Handling- Understanding Cookies- DATABASE CONNECTIVITY: JDBC perspectives, JDBC program example - JSP: Understanding Java Server Pages-JSP Standard Tag Library (JSTL)-Creating HTML forms by embedding JSP code.

UNITIV PHP 9

An introduction to PHP: PHP- Using PHP- Variables- Program control- Built-in functions- Form Validation- Regular Expressions - File handling – Cookies - Connecting to Database.

# UNIT V XML and INTRODUCTION TO AJAX

O

XML: Basic XML- Document Type Definition- XML Schema DOM and Presenting XML, XML Parsers and Validation, XSL and XSLT Transformation.



AJAX: Ajax Client Server Architecture-XML HTTP Request Object-Call Back Methods.

**TOTAL: 45 PERIODS** 

# **TEXT BOOKS:**

- 1. Deitel and Deitel and Nieto, "Internet and World Wide Web- How to Program", Prentice Hall India Learning Pvt.Ltd, Fifth Edition, 2011.
- 2. Elliotte Rusty Harold, "Java Network Programming", O'Reilly Publishers, 2013.

#### REFERENCES:

- 1. Stephen Wynkoop and John Burke, "Running a Perfect Website", QUE, 2nd Edition, 1999.
- 2. Chris Bates, Web Programming "Building Intranet Applications", 3rd Edition, Wiley Publications, 2009.
- 3. Jeffrey C and Jackson, "Web Technologies A Computer Science Perspective", Pearson Education, 2011.
- 4. Gopalan N.P. and Akilandeswari J., "Web Technology", Prentice Hall of India, 2011.
- 5. Uttam K.Roy, "Web Technologies", Oxford University Press, 2011.

#### WEB REFERENCES:

- 1. https://www.brainkart.com/subject/Internet-Programming\_173/
- 2. https://nptel.ac.in/courses/106105084/

## **ONLINE RESOURCES:**

- 1. https://www.udemy.com/course/the-web-developer-bootcamp/
- 2. https://www.coursera.org/specializations/web-design

#### **OUTCOMES:**

# Upon completion of the course, the student should be able to

- $1. \quad Construct a basic website using HTML and Cascading Style Sheets. (K2)\\$
- 2. Build dynamic web pages with validation using Javascript objects and by applying different event handling mechanisms. (K3)
- 3. Develop server side programs using Servlets and JSP.(K2)
- 4. Construct simple web pages in PHP.(K3)
- 5. Represent web data using XML and develop dynamic web page using AJAX.(K2)
- 6. Use web services to develop interactive web applications (K3)

# CO-PO, PSO MAPPING:

	P01	PO2	PO3	P04	PO5	P06	P07	P08	PO9	PO10	P011	PO12	PSO1	PSO2
CO1	1	1	-	1	-	-	-	-	1	-	-	2	-	2
CO2	1	3	3	3	2	-	-	-	2	1	-	2	2	2
CO3	1	3	-	2	2	-	-	-	1	-	-	-	1	2
CO4	1	3	-	-	2	-	-	-	1	2	1	-	-	2
CO5	1	1	1	1	1	1	1	1	1	1	1	-		2
C06	-	3	2	1	2	-	-	-	2	1	-	-	1	2

# **SEMESTER - V**

20CSPC502	THEORY OF COMPUTATION	L	Т	Р	C	
SDG NO. 4	THEORY OF COMPOTATION	2	1	0	3	

## **OBJECTIVES:**

- To construct Automata for any given pattern and find its equivalent regular expressions
- To design a context free grammar for any given language
- To understand Turing machines and their capability
- To understand undecidable problems and NP class problems

## UNIT I AUTOMATA FUNDAMENTALS

9

Introduction to formal proof – Additional forms of Proof – Inductive Proofs –Finite Automata –Deterministic Finite Automata – Non-deterministic Finite Automata –Finite Automata with Epsilon Transitions

#### UNIT II REGULAR EXPRESSIONS AND LANGUAGES

9

Regular Expressions–FA and Regular Expressions –Proving Languages not to be regular –Closure Properties of Regular Languages –Equivalence and Minimization of Automata.

#### UNIT III CONTEXT FREE GRAMMAR AND LANGUAGES

9

CFG –Parse Trees –Ambiguity in Grammars and Languages –Definition of the Pushdown Automata –Languages of a Pushdown Automata –Equivalence of Pushdown Automata and CFG, Deterministic Pushdown Automata.

#### UNIT IV PROPERTIES OF CONTEXT FREE LANGUAGES

9

Normal Forms for CFG –Pumping Lemma for CFL –Closure Properties of CFL –Turing Machines –Programming Techniques for TM.

# UNITY UNDECIDABILITY

9

Non Recursive Enumerable (RE) Language – Undecidable Problem with RE – Undecidable Problems about TM –Post's Correspondence Problem, The Class P and NP.

**TOTAL: 45 PERIODS** 

#### TEXT BOOK:

- 1. J.E.Hopcroft, R.Motwani and J.D Ullman, "Introduction to Automata Theory, Languages and Computations", Second Edition, Pearson Education, 2011.
- 2. Peter Linz, "An Introduction to Formal Languages and Automata", 5th Edition, Jones & Bartlett Learning, 2011.

## REFERENCES:

- 1. H.R.Lewis and C.H.Papadimitriou, "Elements of the theory of Computation", Second Edition, PHI, 2010.
- 2. J.Martin, "Introduction to Languages and the Theory of Computation", 4th Edition, TMH, 2019.
- 3. Micheal Sipser, "Introduction of the Theory and Computation", 4th Edition Thomson Brokecole, 2014.
- 4. K.L.P.Mishra, N.Chandrasekaran, "Theory of Computer Science (Automata, Languages and Computation)", Third Edition, PHI, 2008.
- 5. S.P.Eugene Xavier "Theory of Automata, Formal Languages and Computation", New Age International Publishers, 2007.

#### WEB REFERENCES:

- 1. https://nptel.ac.in/courses/106/104/106104148
- 2. https://automationsimulator.com/
- 3. https://swayam.gov.in/nd1\_noc19\_cs79/

#### **ONLINE RESOURCES:**

- 1. http://www.youtube.com/watch?v=eqCkkC9A0Q4
- 2. http://www.udemy.com/course/theory-of-computation-toc/
- 3. https://online.standford.edu/courses/soe-ycsautomata-automata-theory
- 4. https://www.aduni.org/courses/theory/index.php?view=cw

## **OUTCOMES:**

# Upon completion of the course, the student should be able to

- 1. Understand the models of computation, including formal languages, Grammars and Automata, and their connections (K2)
- 2. Construct Automata, Regular Expression for any pattern (K3)
- 3. Develop Context Free Grammar for any given language and understand the language of Push Down Automata (K3)
- 4. Construct Turing Machines for any Language, solve various problems by applying normal form techniques (K3)
- 5. Identify Computation Solutions using Turing Machines (K2)
- 6. Identify whether a problem is decidable or not. (K2)

# **CO-PO, PSO MAPPING:**

	P01	P02	P03	P04	P05	P06	P07	P08	P09	PO10	PO11	PO12	PSO1	PSO2
CO1	3	3	2	2	1	2	-	-	-	-	-	1	2	2
CO2	3	3	3	2	1	2	-	-	-	-	1	1	2	2
CO3	3	2	3	2	-	2	-	-	-	-	-	1	2	2
CO4	3	3	3	2	3	2	-	-	2	-	-	1	2	2
CO5	3	3	3	2	3	2	-	-	2	2	1	1	2	2
C06	3	3	3	2	3	2	-	-	2	2	1	1	2	2

# **SEMESTER - V**

20ESEC502	MICROPROCESORS AND	L	Т	Р	С
SDG NO. 4	MICROCONTROLLERS	3	0	0	3

# **OBJECTIVES:**

- $\bullet$  To learn the basics of 8086 Microprocessor and 8051 Microcontroller
- To understand and implement the 8086 family Assembly Language Programming and basic 8051 programming
- To explore the I/O interfacing with 8086 and 8051
- To learn about advanced Microprocessors like Pentium and Intel Core i7 Processors

## UNIT I INTRODUCTION TO MICROPROCESSOR

R

 $Introduction - Microprocessors \ and \ Microcontrollers - Evolution \ of \ Microprocessors - Basic \ Functional \ Blocks \ of \ a \ Microprocessor - 8086$ 



Architecture - Instruction and data flow in 8086 - Even and Odd Memory Banks - Addressing Modes.

## UNIT II 8086 FAMILY ASSEMBLY LANGUAGE PROGRAMMING 8

Pin Diagram-Instruction Set-Assembler Directives- System Bus Timing - Bus Cycles of 8086 - Timing Diagram.

#### UNIT III PROGRAMMING CONCEPTS

9

Password Validation - Reverse a String - Rotate a byte 3 places to the left - Convert to uppercase letter - Modular Programming - Using the Keyboard and Video Display - Data Conversions - Example Programs: Binary to ASCII - ASCII to Binary.

# UNIT IV I/O INTERFACE AND ADVANCED MICROPROCESSORS 10

Introduction to I/O Interfacing - Programmable Peripheral Interface - Intel 8253/8254 Programmable Timer/Counter - Programmable Keyboard/Display Controller - Programmable Interrupt Controller - Intel 8237 DMA Controller - Case Studies: Traffic Light Control System - LED Display - Architecture of Intel Pentium IV and Intel Core i7 Processors.

## UNIT V ARCHITECTURE AND PROGRAMMING 8051 10

Introduction to the Intel 8051 Microcontroller - Architecture of 8051 - Special Function Registers - Instruction set - Addressing modes - ALP - Programming - 8051 Timers - Serial Port Programming - Interrupt Programming - Stepper Motor Control using 8051.

#### **TOTAL: 45 PERIODS**

#### TEXT BOOKS:

- 1. A. NagoorKani, "Microprocessors and Microcontrollers", McGrawHill Education (India) Private Limited, 2013.
- 2. Yu-Cheng Liu, Glenn A.Gibson,,"Microcomputer Systems: The 8086 / 8088 Family Architecture Programming and Design", Second Edition, Prentice Hall of India, 2007.

#### REFERENCES:

- 1. N. Senthilkumar, M. Saravanan, S. Jeevananthan, "Microprocessors and Microcontrollers", Oxford University Press, 2011.
- 2. A.K.Ray and K.M. Bhurchandi, "Advanced Microprocessor and Peripherals", Tata McGraw Hill, 3rd Edition, 2013.
- 3. Kenneth J Ayala, "The 8086 Microprocessor: Programming and Interfacing the PC", Cengage Learning, Reprint 2014.

- 4. Kenneth J Ayala, "The 8051 Microcontroller", 3rd edition, Cengage Learning, Reprint 2014.
- 5. Muhammed AliMazidi, Janice GillispleMaidi, Rolin.D. McKinlay, "The 8051 Microcontroller and Embedded Systems, Using Assembly and C", Second edition, Pearson Prentice Hall, 2015.

#### **ONLINE RESOURCES:**

- 1. http://read.pudn.com/downloads165/ebook/754892/micro.pdf
- 2. http://www.openloop.com/education/classes/sjsu\_engr/engr\_comp Org/spring2002/studentProjects/Truc\_Tran/Eng120.htm
- 3. https://www.intel.com/content/dam/www/public/us/en/documents/white-papers/ia-introduction-basics-paper.pdf
- http://ecerelatedbooks.blogspot.com/2018/01/microprocessor-andmicrocontroller.html

#### **OUTCOMES:**

# Upon completion of the course, the student should be able to

- 1. Describe the fundamental concepts of 8086 Microprocessors.(K2)
- 2. Understand the pin diagram, instruction set and assembler directives of 8086 Microprocessor. (K2)
- 3. Summarize the timing diagram of 8086.(K2)
- 4. Implement various Assembly Language Programming using 8086.(K3)
- 5. Interpret I/O interfaces using 8086 and advanced microprocessors.(K3)
- $6. \ \ Discuss the concepts of \ 8051\,Microcontroller.(K2)$

# CO-PO, PSO MAPPING:

	P01	PO2	PO3	PO4	PO5	P06	P07	PO8	PO9	PO10	PO11	PO12	PSO1	PSO2
CO1	2	1	-	-	-	-	-	-	-	-	-	1	1	2
CO2	2	1	-	-	-	-	-	-	-	-	-	1	1	2
CO3	2	1	-	-	-	-	-	-	-	-	-	1	1	2
CO4	2	1	2	-	-	-	-	-	-	-	-	1	1	2
CO5	2	1	2	-	-	-	-	-	-	-	-	1	1	2
C06	2	1	2	-	-	-	-	-	-	-	-	1	1	2

# **SEMESTER - V**

20CSPC503	MOBILE COMPUTING	L	Т	Р	С
SDG NO. 4 & 9	MOBILE COMPOTING	3	0	0	3

# **OBJECTIVES:**

- To understand the basic concepts of Mobile Computing
- To learn the basics of Mobile Telecommunication System
- To be familiar with the Network layer protocols and Ad-Hoc networks
- To know the basis of Transport and Application layer protocols

#### UNIT I INTRODUCTION

9

Introduction to Mobile Computing – Applications of Mobile Computing-Generations of Mobile Communication Technologies- Multiplexing – Spread spectrum - MAC Protocols – Wireless MAC Issues– SDMA– TDMA– FDMA– CDMA.

# UNIT II MOBILE TELECOMMUNICATION SYSTEM

9

Global System for Mobile Communication (GSM) – General Packet Radio Service (GPRS) –Universal Mobile Telecommunication System (UMTS), Long Term Evolution (LTE), 5G NR.

# UNIT III MOBILE NETWORK LAYER

9

Mobile IP –Ad Hoc– Proactive Protocol-DSDV, Reactive Routing Protocols – DSR, AODV, Hybrid routing –ZRP, Multicast Routing- ODMRP, Vehicular Ad Hoc networks (VANET) – Security.

#### UNIT IV MOBILE TRANSPORT AND APPLICATION LAYER

9

 $\label{eq:mobile TCP-Improvements in TCP-ITCP-STCP-MTCP-WAP-Architecture-WDP-WTLS-WTP-WSP-WAE-WML.$ 

#### UNIT V MOBILE PLATFORMS AND APPLICATIONS

9

Mobile Device Operating Systems – Commercial Mobile Operating Systems – Software Development Kit: iOS, Android, BlackBerry, Windows Phone – MCommerce– Structure – Pros & Cons – Mobile Payment System – Security Issues.

**TOTAL: 45 PERIODS** 

## **TEXT BOOKS:**

 Jochen Schiller, "Mobile Communications", Prentice Hall India, Second Edition, 2009. 2. Prasant Kumar Pattnaik, Rajib Mall, "Fundamentals of Mobile Computing", Prentice Hall India Learning Pvt.Ltd, New Delhi, 2012.

## REFERENCES:

- 1. Uwe Hansmann, Lothar Merk, Martin S. Nicklons and Thomas Stober, "Principles of Mobile Computing", Springer, 2003.
- 2. William.C.Y.Lee, "Mobile Cellular Tele communications-Analog and Digital Systems", Second Edition, TataMcGraw Hill Edition, 2006.
- 3. Michael Gregg, "Build Your Own Security Lab", Wiley Publishing Inc., 2009.
- 4. Dharma Prakash Agarval, Qing and An Zeng, "Introduction to Wireless and Mobile systems", Thomson Asia Pvt Ltd, 2005.
- 5. C.K.Toh, "AdHoc Mobile Wireless Networks", First Edition, Pearson Education, 2002.

## **WEB REFERENCES:**

- 1. https://nptel.ac.in/courses/106/106/106106147/
- https://www.cse.iitb.ac.in/~mythili/teaching/cs653\_spring2014/index.html
- 3. https://freevideolectures.com/course/4818/nptel-mobile-computing
- 4. https://alison.com/course/introduction-to-mobile-and-cloud-computing

# **ONLINE RESOURCES:**

- 1. https://youtu.be/zp3KtaICq2U
- 2. https://youtu.be/Bz0aw4\_K8oc
- 3. https://youtu.be/ytLkrvyIf6g
- 4. Android Developers: http://developer.android.com/index.html
- 5. Apple Developer: https://developer.apple.com/
- $6. \quad Windows\,Phone\,DevCenter\,:\,http://developer.windowsphone.com$
- 7. BlackBerry Developer: http://developer.blackberry.com/

#### **OUTCOMES:**

# Upon completion of the course, the student should be able to

- $1. \quad Understand \, the \, basics \, of \, Wireless \, and \, Mobile \, Communications. \, (K2)$
- $2. \quad Summarize \ and \ select \ the \ access \ medium \ based \ on \ the \ applications. \ (K2)$
- $3. \quad Illustrate the architecture of Mobile Networks. (K3)\\$
- $4. \quad Apply \, Various \, Security \, mechanisms \, in \, the \, Transmission \, protocols. (K3)$
- 5. Demonstrate Various Mobile Routing Protocols based on the applications on different Mobile OS.(K3)

6. Determine the Fragmentation and Reassembling based on the communicating device and the availability of the network bandwidth. (K3)

# CO-PO, PSO MAPPING:

	P01	PO2	PO3	PO4	PO5	PO6	P07	PO8	PO9	PO10	PO11	PO12	PSO1	PSO2
CO1	3	3	3	-	-	-	-	-	-	-	-	-	3	2
CO2	3	3	3	-	-	-	-	-	-	-	-	-	3	2
CO3	3	3	3	1	1	-	-	-	-	-	-	1	3	2
CO4	3	3	2	2	-	-	-	-	-	-	-	-	3	2
CO5	3	3	3	1	-	-	-	-	-	-	-	-	3	2
CO6	3	3	3	-	3	2	-	2	3	3	-	3	3	2

# **SEMESTER - V**

20CSPL501	INTERNET PROGRAMMING	L	Т	P	C	
SDG NO. 4 & 9	LABORATORY	0	0	4	2	

# **OBJECTIVES:**

- Familiar with Web page design using HTML/XML and Style sheets
- Exposed to creation of User Interfaces using Java Frames and Applets
- Create Dynamic Web Pages using Server Side Scripting
- To understand PHP programming

#### LIST OF EXPERIMENTS:

- 1. Create a web page with the following using HTML
  - a. To embed a map in a web page
  - b. To fix the hot spots in that map
  - c. Show all the related information when the hot spots are clicked.
- 2. Create a web page with the following.
  - a. Cascading style sheets.
  - b. Embedded style sheets.
  - c. Inline style sheets. Use our college information for the web pages.
- 3. Validate the Registration, user login, user profile and payment by credit card pages using JavaScript.
- 4. Write programs in Java using Servlets:
  - a. To invoke servlets from HTML forms

- Session tracking using hidden form fields and Session tracking for a hit count
- 5. Write programs in Java to create three-tier applications using servlets for conducting on-line examination for displaying student mark list. Assume that student information is available in a database which has been stored in a database server.
- 6. Install TOMCAT web server. Convert the static web pages of programs into dynamic web pages using servlets (or JSP) and cookies. Hint: Users information (user id, password, credit card number) would be stored in web.xml. Each user should have a separate Shopping Cart.
- 7. Redo the previous task using JSP by converting the static web pages into dynamic web pages. Create a database with user information and books information. The books catalogue should be dynamically loaded from the database.
- 8. Create and save an XML document at the server, which contains 10 users Information. Write a Program, which takes user Id as an input and returns the User details by taking the user information from the XML document
- 9. a. Validate the form using PHP regular expression.
  - b. PHP stores a form data into database.
- 10. Write a web service for finding what people think by asking 500 people's opinion for any consumer product.

**TOTAL: 45 PERIODS** 

# LAB REQUIREMENTS:

Dream Weaver or Equivalent, MySQL or Equivalent, Apache Server, WAMP/XAMPP

#### **OUTCOMES:**

# On completion of this laboratory course, the student should be able to

- 1. Construct Web pages using HTML/XML and style sheets.(K1)
- 2. Build dynamic web pages with validation using JavaScript objects and by applying different event handling mechanisms. (K3)
- 3. Develop dynamic web pages using server side scripting.(K2)
- 4. Use PHP programming to develop web applications.(K3)
- 5. Construct web applications using AJAX and XML.(K2)
- 6. Develop web services in Java.(K3)

# CO-PO, PSO MAPPING:

	P01	PO2	PO3	P04	PO5	P06	P07	P08	PO9	PO10	P011	PO12	PSO1	PSO2
CO1	3	3	3	2	3	2	-	-	-	-	2	2	1	1
CO2	3	3	3	2	3	2	-	-	-	-	2	2	2	2
CO3	3	3	3	3	3	3	-	-	-	-	2	2	2	2
CO4	3	3	3	2	3	3	-	-	-	-	2	2	2	3
CO5	3	3	3	2	3	3	-	-	1	1	2	1	2	2
CO6	3	3	3	2	3	2	-	-	-	-	2	2	1	1

# **SEMESTER - V**

20ESPL501	MICROPROCESSORS AND	L	Т	Р	С
SDG NO. 4	MICROCONTROLLERS LABORATORY	0	0	3	1.5

# **OBJECTIVES:**

- $\bullet$  To write Assembly Language Programs for arithmetic and logical operations using the 8086 instruction set
- To perform Data transfer and Matrix operations in 8086
- To interface various I/O devices with 8086
- To implement Arithmetic and Logical operations using the 8051 instruction set

#### LIST OF EXPERIMENTS:

# 8086 programs

- 1. Basic arithmetic and Logical operations
- 2. Code conversion
- 3. Searching
- 4. Sorting
- 5. Data transfer operations
- 6. Matrix operations
- 7. Print RAM size and system date
- 8. Traffic Light Control
- 9. Stepper motor control
- 10. Digital Clock
- 11. Keyboard and Display

# 8051 programs

- 1. Basic arithmetic and Logical operations
- 2. Find 2's complement of a number
- 3. Find Square and Cube of a number

**TOTAL: 45 PERIODS** 

# **LAB REQUIREMENTS**

# **HARDWARE**

- 1. 8086 development kits 30Nos
- 2. Interfacing Devices 15 each
- 3. Microcontroller 30 Nos

## **OUTCOMES:**

# On completion of this laboratory course, the student should be able to

- 1. Write various ALP programs for arithmetic and logical operations using 8086.(K3)
- 2. Demonstrate various ALP programs for data manipulation and matrix operations using 8086.(K3)
- 3. Implement the interfacing of 8086 to control the devices.(K3)
- 4. Interpret the Interfacing of 8086 to display the output.(K3)
- 5. Write various ALP programs for arithmetic and logical operations using 8051.(K3)
- $6. \quad Demonstrate\ various\ ALP\ programs\ for\ data\ manipulation\ in\ 8051. (K3)$

#### CO-PO, PSO MAPPING:

	P01	P02	PO3	P04	P05	P06	P07	P08	PO9	PO10	P011	PO12	PSO1	PSO2
CO1	2	1	-	1	-	-	-	-	-	-	-	-	2	2
CO2	2	1	-	1	-	-	-	-	-	-	-	-	2	2
CO3	2	1	-	1	-	-	-	-	-	-	-	-	2	2
CO4	2	1	-	1	-	-	-	-	-	-	-	-	2	2
CO5	2	1	-	1	-	-	-	-	-	-	1	-	2	2
C06	2	1	-	1	-	-	-	-	-	-	-	-	2	2

Syllabus	/ CSE
----------	-------

# **SEMESTER - V**

20CSTE501	LIVE-IN-LAB III	L	Т	Р	С
SDG NO. 4,11&15	LIVE-IN-LAD III	0	0	4	2

# **OBJECTIVES:**

- To provide opportunities for the students, expose to Industrial environment and real time work
- To give access to NASSCOM research and intelligence that tracks industry trends, growth opportunities and best practices, access to a repository of industry presentations, blogs, discussions and articles
- To impart detailed knowledge of Computer Networks, various protocols used in Communication, Managing and configuring Cisco Switches and Routers and various WAN technologies
- To automate repetitive and redundant tasks and eliminates the human intervention using UiPath a Robotic Process Automation tool

## **COURSE METHODOLOGY:**

- 1. This initiative is designed to inculcate ethical principles of research and to get involve in life-long learning process for the students.
- To engage students in CSE beyond their robust academic curriculum that sparks curiosity and imagination while teaching critical knowledge and skills.
- 3. This practice will engage beyond curriculum using industry-relevant technologies that help students get ready for the next step in their educations or careers. It helps the learners expand knowledge; develop skills, and their innovativeness.
- 4. The initiative is designed to provide students with foundational knowledge and skills in areas of CSE that are universally in high demand across computing jobs
- 5. On completion of the course, the student shall be able to develop applications and submit a detailed report for evaluation.

## **EVALUATION:**

- 1. First evaluation (Immediately after first internal examination): 20 marks
- 2. Second evaluation (Immediately after second internal examination): 30marks

3. Final evaluation (Last week of the semester): 50 marks

Note: All the three evaluations are mandatory for course completion and for awarding the final grade

**TOTAL: 45 PERIODS** 

# **OUTCOMES:**

# Upon completion of the course, the students should be able to

- 1. Perform literature survey to identify the gap and an application oriented research problem in the specific domain (K2)
- 2. Design and validate the proposed system using simulation (K3)
- 3. Implement the proposed system (K3)
- 4. Examine the obtained results and prepare a technical report (K4)
- 5. Publish the work in journals and apply for the patents. (K3)
- 6. Prepare for industrial environment and real time work (K3)

# CO-PO, PSO MAPPING:

	P01	P02	PO3	P04	P05	P06	P07	P08	PO9	PO10	P011	PO12	PSO1	PSO2
CO1	3	3	2	2	2	2	2	2	3	2	2	3	3	3
CO2	3	3	3	2	3	3	2	2	3	3	3	3	3	3
CO3	2	2	2	1	2	1	1	1	3	2	3	3	3	2
CO4	2	2	2	1	2	1	1	1	3	2	3	3	3	2
CO5	2	2	2	1	2	1	1	1	3	2	3	3	3	2
C06	2	2	2	2	3	2	2	2	2	2	3	3	3	3

Syllabus	CSE
----------	-----

# **SEMESTER - V**

20CSTP501 SDG NO. 4

# **SKILL ENHANCEMENT**

L T P C 0 0 2 1

# **ANALYTICAL & CRITICAL THINKING SKILLS - PHASE 1**

# **OBJECTIVES:**

- Enhance their quantitative ability.
- Enhance their reasoning ability
- Enhance their verbal ability.
- Equip with creative thinking and problem solving skills

# UNIT I QUANTITATIVE ABILITY - V

10

Compound Interest - Profit and Loss- Partnership - Percentage- Set Theory

# UNIT II QUANTITATIVE ABILITY - VI

10

Probability, Averages, Area, Odd Man Out, Crypt Arithmetic, Flowcharts

# UNIT III REASONING ABILITY - III

8

Data Interpretation Table Charts, Data Interpretation Bar Charts, Blood Relationship, Puzzles

# UNIT IV VERBAL ABILITY-III

10

Spellings, Selecting Words, Spotting Errors, Ordering of Words, Logical Sequence of Words

## UNIT V CREATIVITY ABILITY - III

7

Logical Puzzles, Playing Cards Puzzles, Clock Puzzles, Number Puzzles, Sudoku

**TOTAL: 45 PERIODS** 

## **REFERENCES:**

- 1. Quantitative Aptitude for Competitive Exams by R. S. Agarwal
- 2. Quantum CAT by Sarvesh Verma
- 3. A Modern Approach to Logical Reasoning by R. S. Agarwal
- 4. Verbal Ability and Reading Comprehension by Arun sharma

# 20CSTP501 PYTHON PROGRAMMING & R PROGRAMMING - PHASE 2

# **COURSE OBJECTIVE:**

- Gain strong knowledge of Python.
- Understand the concepts of R Programming
- Perform statistical computing and data visualizations

# UNIT I INTRODUCTION, DATA TYPES AND STRINGS, LIST & TUPLES

10

 $\label{lem:decomposition} DataTypes-Integer, Float, Boolean, String, List, Tuple, Dictionary and Sets. String-Concatenation and Replication, is alnum functions, Slicing Operation sorted(), reversed(), min(), max(), index() and count() function, packing and unpacking of data in a tuple$ 

#### UNIT II DICTIONARY AND SETS HANDLING

10

 $\label{lem:prop:constraint} \begin{subarray}{ll} Dictionary - del Keyword, Sets - Frozen sets, Internal working of sets, add() , union() , intersection() and difference() method, symmetric_difference, clear() method, Operators in sets, Higher Order Functions - map , filter , reduce and lambda function, Random Library \\ \end{subarray}$ 

# UNIT III EXCEPTIONAL HANDLING, REGULAR EXPRESSIONS AND OBJECT ORIENTED PROGRAMMING 10

Exception Handling - All Error Categories, try, except, finally blocks, Raising an exception, Regular Expression, Object Oriented Programming - Types of Inheritance, Data encapsulation and Abstraction, Polymorphism, Method Overriding, Operator overloading, operator Overriding,

#### UNIT IV INTRODUCTION TO R PROGRAMMING

7

Introduction, How to run R, R Sessions, and Functions, Basic Math, Variables, Data Types, Vectors, Conclusion, Advanced Data Structures, Data Frames, Lists, Matrices, Arrays, Classes.

# UNIT V BASICS OF R PROGRAMMING

8

R Programming Structures, Control Statements, Loops, Looping Over Non Vector Sets, If-Else, Arithmetic and Boolean Operators and values, Default Values for Argument, Return Values, Deciding Whether to explicitly call return-Returning Complex Objects, Functions are Objective, No Pointers in R, Recursion, A Quicksort Implementation-Extended Extended Example: A Binary SearchTree.

#### REFERENCES:

- 1 Python-(Mark Lutz)
- 2 Python Training guide (BPB Publications)
- 3 Lander, "R for Everyone", Pearson
- 4 The Art of R Programming, Norman Matloff, CengageLearning

# **COURSE OUTCOMES:**

# Upon completion of this course, the students will be able to:

- 1. Define the syntax and semantics of python programming language and Understand control flow statements, strings and functions. (K1)
- 2. Determine the methods to create and manipulate python programs by utilizing the data structures like lists, dictionaries, tuples and sets. (K3)
- 3. Annotate the concepts of functions, modules and packages in python.(K2)
- Understand the concepts of files, exception handling and also apply the object oriented programming concept by creating classes and objects. (K3)
- 5. Understand the basics of data science and R programming fundamentals. (K2)
- 6. Apply R programming language concepts such as data types, vectors, matrix arrays, structures, functions, and boolean operators by writing R programs and through examples. (K3)

## CO-PO & PSO MAPPING:

	P01	PO2	PO3	PO4	PO5	PO6	P07	PO8	PO9	PO10	P011	PO12	PSO1	PSO2
CO1	-	-	-	1	3	2	-	3	2	3	-	2	-	-
CO2	-	-	-	1	3	2	-	3	2	3	-	2	-	-
CO3	-	-	-	1	3	2	-	-	1	3	-	2	-	-
CO4	-	-	-	1	3	2	-	3	3	3	-	2	2	2
CO5	-	1	1	1	3	2	1	1	2	3	1	2	2	2
CO6	-	-	-	-	3	2	-	-	2	3	-	2	2	2

# **SEMESTER - VI**

20CSPC601	ARTIFICIAL INTELLIGENCE	L	T	Р	С
SDG NO. 4 & 9	ARTIFICIAL INTELLIGENCE	3	0	0	3

# **OBJECTIVES:**

- To understand the various characteristics of Intelligent agents
- To learn the different search strategies in AI
- To learn to represent knowledge in solving AI problems
- To understand the different ways of designing software agents and about the various applications of AI

#### UNIT I INTRODUCTION

9

Introduction - Definition - Future of Artificial Intelligence - Characteristics of Intelligent Agents - Typical Intelligent Agents - Problem Solving Approach to Typical AI Problems - Search Strategies - Uninformed - Heuristics - Informed.

### UNIT II PROBLEM SOLVING METHODS

9

Local Search Algorithms and Optimization Problems - Searching with Partial Observations - Constraint Satisfaction Problems - Constraint Propagation - Backtracking Search - Game Playing - Optimal Decisions in Games - Alpha-Beta Pruning - Stochastic Games.

#### UNIT III REPRESENTATION OF KNOWLEDGE

9

First Order Predicate Logic – Prolog Programming – Unification – Forward Chaining - Backward Chaining – Resolution – Knowledge Representation - Ontological Engineering - Categories and Objects - Events - Mental Events and Mental Objects - Reasoning Systems for Categories - Reasoning with Default Information.

## UNIT IV PLANNING AND LEARNING

9

Planning – Planning with State Space Search- Partial Order Planning Algorithm – Planning Graphs - Logical Formulation of Learning - Knowledge in Learning - Explanation-based Learning - Learning using Relevance Information.

#### UNITY NATURAL LANGUAGE PROCESSING

9

Language models - Phrase Structure Grammars - Syntactic Analysis - Augmented Grammars and Semantic Interpretation - Application with NLP: Developing a Simple Chatbot - Types of Chatbot.

**TOTAL: 45 PERIODS** 

#### **TEXT BOOKS:**

- 1 Stuart J Russell and Peter Norvig, "Artificial Intelligence: A Modern Approach", Prentice Hall, Third Edition, 2009.
- 2 Elaine Rich, Kevin Knight, Shivashankar B. Nair, "Artificial Intelligence", Tata McGraw-Hill Education, Third Edition, 2008.

#### REFERENCES:

- 1. M. Tim Jones, "Artificial Intelligence: A Systems Approach(Computer Science)", Jones and Bartlett Publishers, Inc.; First Edition, 2008.
- 2. Nils J. Nilsson, "The Quest for Artificial Intelligence", Cambridge University Press, 2009.
- 3. William F. Clocksin and Christopher S. Mellish, "Programming in Prolog: Using the ISO Standard", Springer, Fifth Edition, 2003.
- 4. George F Luger, "Artificial Intelligence: Structures and Strategies for Complex Problem Solving", Pearson Education, New Delhi, Fifth Edition, 2017.
- 5. Steven Bird, Ewan Klein and Edward Loper, "Natural Language Processing with Python", O'Reilly, 2009, https://www.nltk.org/book/.
- 6. I. Bratko, "Prolog: Programming for Artificial Intelligence", Addison-Wesley Educational Publishers Inc., Fourth Edition, 2011.

#### WEBREFERENCES:

 https://books.google.co.in/books?id=uSvYmki2yg0C&printsec= frontcover&dq=Supervised+Learning&hl=en&sa=X&ved=0ahUKE wigkNa1xN3oAhWawjgGHe8hAzoQ6AEIKDAA#v=onepage&q=Sup ervised% 20Learning&f=false

#### **OUTCOMES:**

# Upon completion of the course, the students should be able to

- 1. Infer the agent characteristics and its problem solving approaches.(K2)
- 2. Select appropriate search algorithms for any AI problem.(K1)
- 3. Apply the principles of AI in game playing.(K3)
- 4. Construct and solve a problem using first order and predicate logic.(K3)
- 5. Identify the methods of solving problems using planning and learning.(K3)
- 6. Implement applications for Natural Language Processing that use Artificial Intelligence.(K3)

# CO-PO, PSO MAPPING:

	P01	PO2	PO3	P04	PO5	P06	P07	P08	PO9	PO10	P011	PO12	PSO1	PSO2
CO1	2	3	2	3	2	1	1	-	1	-		1	2	3
CO2	2	3	2	3	2	1	1	-	1	-	-	1	3	3
CO3	2	3	2	3	2	1	1	-	1	-	-	1	3	2
CO4	2	3	2	3	2	1	1	-	1	-	-	1	3	3
CO5	2	3	2	3	3	1	1	1	2	1	1	1	2	2
C06	2	3	2	3	3	1	1	-	2	-		1	2	3

# **SEMESTER - VI**

20CSPC602	COMPILER DESIGN	L	Т	Р	C	
SDG NO. 4 & 9	COMPILER DESIGN	3	0	0	3	

# **OBJECTIVES:**

- To learn about the various phases of the Compiler
- To learn various Parsing techniques
- To understand Intermediate code generation & run time environment
- To analyze Code optimization techniques & Code generation algorithm

## UNIT I INTRODUCTION TO COMPILERS

9

Translators-Compilation and Interpretation-Language processors – Analysis of the source program – Phases of a compiler – Cousins of the Compiler – Grouping of Phases – Compiler construction tools – Lexical Analysis – Role of Lexical Analyzer – Input Buffering – Specification of Tokens– Recognition of Tokens – LEX tool–Regular Expressions to Automata Direct method.

#### UNIT II SYNTAX ANALYSIS

**12** 

Role of the parser – Writing a Grammar – Context-Free Grammars – Top Down parsing – Recursive Descent Parsing – Predictive LL(1) Parsing – Bottom-up parsing – Shift Reduce Parsing – Operator Precedence Parsing – LR Parsers – SLR Parser – Introduction to LALR & CLR Parser – Error Handling and Recovery in Syntax Analyzer-YACC.

## UNIT III INTERMEDIATE CODE GENERATION

Ω

Intermediate languages – Declarations – Assignment Statements – Boolean Expressions – Case Statements –BackPatching – Procedure calls. Type

Systems-Specification of a simple type checker- Equivalence of Type Expressions-Type Conversions.

# UNIT IV RUN-TIME ENVIRONMENT AND CODE GENERATION 8

Source Language Issues-Storage Organization-Storage Allocation-Parameter Passing-Symbol Tables- Dynamic Storage Allocation. Issues in the design of code generator – The target machine - Basic Blocks and Flow Graphs – Nextuse Information – A simple Code generator – DAG Representation of Basic Blocks.

#### UNITY CODE OPTIMIZATION

8

Principal Sources of Optimization – Peep-hole optimization - DAG-Optimization of Basic Blocks- Global Data Flow Analysis - Efficient Data Flow Algorithm.

## **TOTAL: 45 PERIODS**

#### **TEXT BOOKS:**

- 1. Alfred V. Aho, Monica S. Lam, Ravi Sethi, Jeffrey D. Ullman, "Compilers: Principles, Techniques and Tools", Second Edition, Pearson Education, 2009.
- 2. V. Raghavan, "Principles of Compiler Design", Tata McGraw Hill Education Publishers, 2010.

#### REFERENCES:

- 1. Randy Allen, Ken Kennedy, "Optimizing Compilers for Modern Architectures: A Dependence based Approach", Morgan Kaufmann Publishers, 2002.
- Steven S. Muchnick, "Advanced Compiler Design and Implementation", Morgan Kaufmann Publishers - Elsevier Science, India, Indian Reprint 2003
- 3. Keith D Cooper and Linda Torczon, "Engineering a Compiler", Morgan Kaufmann Publishers Elsevier Science, 2004.
- 4. Allen I. Holub, "Compiler Design in C", Prentice-Hall Software Series, 1993.
- 5. Charles N. Fischer, Richard. J. LeBlanc, "Crafting a Compiler with C", 2008.

#### WEB REFERENCES:

- 1. http://www.holub.com/software/compiler.design.in.c.docs.pdf
- 2. http://www.cs.usfca.edu/~galles/compilerdesign/x86.pdf

Syllabus	/ CSE

#### **ONLINE RESOURCES:**

1. https://www.javatpoint.com/compiler-tutorial

## **OUTCOMES:**

# Upon completion of the course, the students should be able to:

- 1. Explain the role of each phase of a compiler with its construction tools.(K2)
- 2. Illustrate the role of a Lexical Analyzer for recognizing the tokens of a given language with the knowledge of symbol table management and error-handling (K3)
- 3. Construct parsers like top-down, bottom-up for a given grammar (K3)
- 4. Develop semantic analyzers for type-checking and intermediate code generators to translate the source program into an intermediate code (K3)
- 5. Outline Runtime environment and a simple Code Generator using the code generation Algorithm (K2)
- 6. Implement code optimizers to optimize the target code generated (K3)

# **CO-PO, PSO MAPPING:**

	P01	P02	PO3	P04	P05	P06	P07	P08	PO9	PO10	P011	PO12	PSO1	PSO2
CO1	3		-	-	-	-	-	-	-	-	-	-	2	2
CO2	3	2	-	1	2	-	-	-	-	-	-	1	2	2
CO3	2	3	-	2	-	-	-	-	-	-	-	1	2	2
CO4	2	3	1	2	-	-	-	-	-	-	-	1	2	2
CO5	3	2	-	-	-	-	-	-	-	-	1	1	2	2
C06	1	-	3	-	1	-	-	-	-	-	-	1	2	2

# **SEMESTER - VI**

20CSPC603	CLOUD COMPUTING	L	T	P	С	
SDG NO. 4 &9	CLOOD COMPOTING	3	0	0	3	]

# **OBJECTIVES:**

- To understand the concept of Cloud Computing
- To appreciate the Evolution of Cloud from the existing technologies
- $\bullet \ \ \text{To have knowledge on the various issues in Cloud Computing}$

• To appreciate the Emergence of Cloud as the next generation computing paradigm

## UNIT I INTRODUCTION

9

Introduction to Cloud Computing – Definition of Cloud – Evolution of Cloud Computing – Underlying Principles of Parallel and Distributed Computing – Cloud Characteristics – Elasticity in Cloud – On-demand Provisioning.

#### UNIT II CLOUD ENABLING TECHNOLOGIES

10

Service Oriented Architecture – REST – Web Services – Publish-Subscribe Model – Micro services – Micro services Architecture - Basics of Virtualization – Types of Virtualization – Implementation Levels of Virtualization – Virtualization Structures – Tools and Mechanisms – Virtualization of CPU – Memory – I/O Devices – Virtualization Support and Disaster Recovery.

# UNIT III CLOUD ARCHITECTURE, SERVICES AND STORAGE

8

Layered Cloud Architecture Design – NIST Cloud Computing Reference Architecture – Public, Private and Hybrid Clouds - laaS – PaaS – SaaS – Architectural Design Challenges – Cloud Storage – Storage-as-a-Service – Advantages of Cloud Storage – Cloud Storage Providers – S3.

## UNIT IV RESOURCE MANAGEMENT AND SECURITY IN CLOUD 10

Inter Cloud Resource Management – Resource Provisioning and Resource Provisioning Methods – Global Exchange of Cloud Resources – Security Overview – Cloud Security Challenges – Software-as-a-Service Security – Security Governance – Virtual Machine Security – IAM – Security Standards.

# UNIT V CLOUD TECHNOLOGIES AND ADVANCEMENTS

8

Hadoop – Map Reduce – Virtual Box - Google App Engine – Programming Environment for Google App Engine – Open Stack – Federation in the Cloud – Four Levels of Federation – Federated Services and Applications – Future of Federation.

#### TOTAL: 45 PERIODS

### **TEXT BOOKS:**

- 1. Kai Hwang, Geoffrey C. Fox, Jack G. Dongarra, "Distributed and Cloud Computing, From Parallel Processing to the Internet of Things", Morgan Kaufmann Publishers, 2012.
- 2. Rittinghouse, John W., and James F. Ransome, "Cloud Computing: Implementation, Management and Security", CRC Press, 2017.

#### REFERENCES:

- 1. Rajkumar Buyya, Christian Vecchiola, S. ThamaraiSelvi, "Mastering Cloud Computing", Tata Mcgraw Hill, 2013.
- 2. Toby Velte, Anthony Velte, Robert Elsenpeter, "Cloud Computing A Practical Approach", Tata Mcgraw Hill, 2009.
- 3. George Reese, "Cloud Application Architectures: Building Applications and Infrastructure in the Cloud: Transactional Systems for EC2 and Beyond (Theory in Practice)", O'Reilly, 2009.
- 4. Douglas Comer,"The Cloud Computing Book: The Future of Computing Explained",Chapman and Hall/CRC,2021
- 5. Hemanand D,Chembian W T,Vallem Ranadheer Reddy, "CLOUD COMPUTING: Cloud Concepts;Methodology,Network Architecture"July 2021,LAP LAMBERT Academic Publishing

#### **ONLINE RESOURCES:**

- 1. https://eniac2017.files.wordpress.com/2017/03/distributed-and-cloud-computing.pdf.
- https://www.vmware.com/topics/glossary/content/distributedcloud.html

#### WEB REFERENCES:

- 1. https://swayam.gov.in/nd1\_noc20\_cs20/preview
- 2. https://nptel.ac.in/courses/106/105/106105167/
- 3. https://freevideolectures.com/course/4639/nptel-cloud-computing
- 4. https://www.udemy.com/course/learn-cloud-computing-from-scratch/

#### OUTCOMES:

# Upon completion of the course, the student should be able to

- 1. Identify the main concepts, key technologies, strengths and limitations of cloud computing. (K3)
- 2. Explain the key and enabling technologies that help in the development of the cloud.(K2)
- 3. Understand and use the architecture of compute and storage cloud, service and delivery models. (K2)
- 4. Explain the core issues of cloud computing such as resource management and security.(K2)
- 5. Discover and use current cloud technologies. (K3)
- 6. Identify the appropriate technologies, algorithms and approaches for implementation and use of cloud. (K3)

### CO-PO, PSO MAPPING:

	PO1	PO2	PO3	PO4	PO5	PO6	P07	PO8	PO9	PO10	PO11	PO12
CO1	3	3	2	1	-	-	-	-	-	-	-	
CO2	2	3	2	1	-	-	-	-	-	-	-	-
CO3	3	2	2	1	3	-	-	-	-	-	-	-
CO4	3	3	3	2	3	3	2	2	1	1	2	2
CO5	3	3	2	2	2	-	-	1	1	1	-	2
CO6	3	3	3	3	1	3	1	3	-	-	2	2

# **SEMESTER - VI**

20HSMG601	PRINCIPLES OF ENGINEERING	L	Т	Р	С	
SDG NO. 4,8,9,10&12	MANAGEMENT	3	0	0	3	]

# **OBJECTIVES:**

- Enable the students to study the evolution of Management
- Study the functions and principles of management
- Learn the application of the principles in an organization.

# UNIT I INTRODUCTION TO MANAGEMENT AND ORGANIZATIONS 9

Management – Science or Art – Manager Vs Entrepreneur – types of managers – Engineers as Managers. Evolution of Management – Scientific, human relations, system and contingency approaches – Types of Business organization – Sole proprietorship, partnership, company-public and private sector enterprises – Organization culture and Environment – Current issues and future trends in Management; Industry 4.0 – Engineering management in modern business.

# UNIT II PLANNING

9

Planning, Technology Planning - Nature and purpose of planning - planning process - types of planning - objectives - setting objectives - policies - Planning premises - MBO - process - Principles and functions of engineering management - Planning Tools and Techniques - Decision making steps and process.

## UNIT III ORGANISING

9

Nature and purpose - Formal and informal organization - organization chart - organization structure - types - Line and staff authority -

departmentalization – delegation of authority – centralization and decentralization – Job Design – Human Resource Management – HR Planning, Recruitment, selection, Training and Development, Performance Management, Career planning and management.

#### UNIT IV DIRECTING and CONTROLLING

9

Foundations of individual and group behaviour – Motivation – theories and techniques–Leadership – Level 5 leadership - theories – Leadership as a determinant of Engineering management - Communication – process and barriers – effective communication – Communication and IT - System and process of controlling – budgetary and non-budgetary control techniques.

#### UNIT V INNOVATION AND TECHNOLOGY MANAGEMENT

9

Innovation management of Product and Services, Role of R & D in Entrepreneurship, Breakthrough Innovation, Disruptive Innovation – Modern approaches in Engineering management – Green management, Lean management, Managing diversity. IPR – Principles of Ethics for Engineering Managers.

## **TOTAL: 45 PERIODS**

## **TEXT BOOKS:**

 Tripathy PC and Reddy PN, Principles of Management, Tata McGraw Hill, 1999.

## REFERENCES:

- Stephen P. Robbins and Mary Coulter, Management, Prentice Hall (India) Pvt. Ltd., 10th Edition, 2009.
- 2. JAF Stoner, Freeman R.E and Daniel R Gilbert Management, Pearson Education, 6th Edition, 2004.
- 3. Stephen A. Robbins and David A. Decenzo and Mary Coulter, Fundamentals of Management Pearson Education, 7th Edition, 2011.
- 4. Robert Kreitner and MamataMohapatra, Management, Biztantra, 2008.
- 5. Harold Koontz and Heinz Weihrich Essentials of management Tata McGraw Hill,1998.

#### WEB RESOURCES:

- 1. https://www.managementstudyguide.com/organizationmanagement.htm
- 2. https://nptel.ac.in/courses/110/105/110105034/
- 3. https://courses.lumenlearning.com/boundless-management/chapter/principles-of-management/

## **ONLINE RESOURCES:**

1. https://nptel.ac.in/courses/110/105/110105033/

#### **OUTCOMES:**

# Upon completion of the course, the students should be able to

- Understand the evolution and basic concepts of engineering management. (K2)
- 2. Demonstrate the planning concepts for effective decision making process. (K2)
- 3. Describe the basic concepts of organization and its function. (K2)
- 4. Describe the ability to direct, leadership and communicate effectively. (K2)
- 5. Apply the concepts of innovation and technology management.(K3)

# CO-POMAPPING:

	P01	P02	PO3	P04	P05	P06	P07	P08	P09	PO10	PO11	PO12	PSO1	PSO2
CO1	3	3	1	-	1	2	3	3	2	1	1	1	-	1
CO2	3	2	-	2	1	3	-	1	1	1	1	1	-	1
CO3	3	1	-	1	1	1	1	-	1	1	1	1	-	1
CO4	3	2	-	1	1	1	-	-	1	1	1	1	-	1
CO5	3	1	-	1	-	-	1	-	1	1	1	1	-	1

# **SEMESTER - VI**

20CSPL601	ARTIFICIAL INTELLIGENCE LABORATORY	L	Т	Р	С
SDG NO. 4	ARTIFICIAL INTELLIGENCE LABORATORY	0	0	3	1.5

## **OBJECTIVES:**

- To learn Prolog Program
- To Implement in Prolog, C and its working environment
- To Implement N-Queen problem and puzzle problem using Prolog
- To Analyze the problem using BFS and DFS algorithm

# LIST OF EXPERIMENTS:

- 1. Study of Prolog.
- 2. Write simple fact for the statements using Prolog.

- 3. Write predicates one converts centigrade temperature to Fahrenheit, other checks if a temperature is below freezing.
- 4. Write a program to solve 4-Queen problem.
- 5. Write a program to solve 8-Puzzle problem.
- 6. Write a program to solve any problem using Breadth First Search.
- 7. Write a program to solve any problem using Depth First Search.
- 8. Write a program to solve Travelling Salesman Problem.
- 9. Write a program to solve Water Jug problem.
- 10. Write a program to solve Missionaries and Cannibal problem.
- 11. Write a program to implement Library Management System.

**TOTAL: 45 PERIODS** 

# LAB REQUIREMENTS:

SOFTWARE: Prolog, Turbo C

#### **OUTCOMES:**

# On completion of this laboratory course, the student should be able to

- 1 Interpret the concepts of Turbo and Prolog programming in AI.(K3)
- 2 Examine First order predicate logic to solve AI problems. (K4)
- 3 Apply Informed search strategies to solve AI problems.(K3)
- 4 Apply Uninformed search strategies to solve AI problems.(K3)
- 5 Select State Space Searching method to solve AI problems.(K3)
- 6 Demonstrate an application using Natural Language Processing. (K3)

# **CO-PO, PSO MAPPING:**

	PO1	PO2	PO3	PO4	PO5	PO6	P07	PO8	PO9	PO10	PO11	PO12	PSO1	PSO2
CO1	2	1	2	-	1	-	1	-	-	-	-	-	1	2
CO2	3	2	2	1	1	-	-	-	-	-	-	-	2	2
CO3	3	2	1	-	2	-	-	-	-	-	-	1	2	1
CO4	3	2	1	-	2	-	-	-	-	-	-	1	2	1
CO5	2	2	2	-	1	-	1	-	1	-		-	2	2
CO6	2	2	1	2	2	-	-		-	-	-	-	2	1

# **SEMESTER - VI**

20CSPL602	CLOUD COMPUTING	L	Т	Р	С
SDG NO. 4	LABORATORY	0	0	3	1.5

# **OBJECTIVES:**

- To develop Web Applications in Cloud
- To learn the design and development process involved in creating a Cloud Based Application
- To understand the installation of Cloud Simulation tools and Cloud Setup tools
- To learn to implement and use Parallel programming using Hadoop

## LIST OF EXPERIMENTS:

- 1. Install VirtualBox/VMware Workstation with different flavors of Linux or Windows OS on top of Windows 7 or 8.
- 2. Install a C compiler in the virtual machine created using virtual box and execute simple programs.
- 3. Install Google App Engine. Create hello world app and other simple web applications using Python/Java.
- 4. Use GAE launcher to launch the Web Applications.
- 5. Simulate a cloud scenario using CloudSim and run a scheduling algorithm that is not present in CloudSim.
- 6. Find a procedure to transfer the files from one Virtual Machine to another Virtual Machine.
- 7. Find a procedure to launch Virtual Machine using try stack (Online Openstack Demo Version)
- Install Hadoop single node cluster and run simple applications like wordcount.

**TOTAL: 45 PERIODS** 

# LAB REQUIREMENTS:

S.No.	Software
1.	Virtual box
2.	VMware Workstation
3.	Openstack, Hadoop

- 4. Cloudism
- 5. GAE launcher

# **OUTCOMES:**

# On completion of this laboratory course, the student should be able to

- 1. Discuss various virtualization tools such as Virtual Box, VMware to create virtual Environment. (K2)
- 2. Design and Implement applications on the Cloud.(K3)
- 3. Illustrate web applications in a PaaS environment. (K3)
- 4. Understand how to simulate a cloud environment to implement new schedulers. (K2)
- 5. Demonstrate and use a Generic Cloud environment that can be used as a private cloud. (K3)
- 6. Manipulate large data sets in a parallel environment. (K3)

# CO-PO, PSO MAPPING:

	P01	PO2	PO3	P04	PO5	PO6	P07	P08	PO9	PO10	P011	PO12	PSO1	PSO2
CO1	2	2	2	1	3	1	1	-	-	-	2	2	3	2
CO2	3	3	3	2	3	1	1	-	-	-	2	2	2	2
CO3	3	3	3	3	3	-	-	-	-	-	2	2	3	2
CO4	2	2	3	2	3	-	1	-	ı	ı	2	2	3	2
CO5	3	3	3	3	2	1	1	-		-	3	3	3	2
CO6	3	3	3	3	2	1	1	-	-	-	2	2	3	2

# **SEMESTER - VI**

20HSPL501	COMMUNICATION AND SOFT SKILLS	L	Т	Р	С
SDG NO. 4 & 8	LABORATORY	0	0	2	1

#### **OBJECTIVES:**

- To develop effective communication and presentation skills
- To enhance the employability and career skills of the learners
- To enable the learners for preparing job application and e-portfolio
- To make the learners use soft skills efficiently
- To develop their confidence and help them in attending interviews successfully

#### UNIT I LISTENING AND SPEAKING SKILLS

6

Conversational skills participate in formal and informal talks – general, – group discussion – time management – group dynamics – GD strategies - making effective presentations - listening/watching interviews conversations, documentaries - listening to lectures, discussions from social media – improving articulation.

## UNIT II ADVANCED READING AND WRITING SKILLS

6

Reading different genres of texts - writing job applications - cover letter - résumé - emails - memos - writing abstracts - summaries - interpreting visual texts - e-portfolio.

### UNIT III SKILLS FOR COMPETITIVE EXAMS

6

Reading passages for competitive exams – language focus exercise – building vocabulary tasks - FAQs related to competitive exams – current affairs - improving global reading skills – elaborating ideas – summarizing – understanding arguments – identifying opinion/attitude and making inferences-critical reading.

#### UNITIV SOFT SKILLS

6

Motivation – emotional intelligence – managing changes – stress management – leadership straits – team work – career planning – intercultural communication – creative and critical thinking

### UNITY INTERVIEW SKILLS

6

Different types of interview – personal interview – panel interview – telephone/online interview - interview etiquette - answering questions – offering information – mock interviews – FAQs related to job interviews

TOTAL: 30 PERIODS

#### REFERENCES:

- 1. Business English Certificate Materials, Cambridge University Press.
- 2. Comfort, Jeremy, et al. Speaking Effectively: Developing Speaking Skills for Business English. Cambridge University Press, Cambridge, 2011.
- 3. International English Language Testing System Practice Tests, Cambridge University Press.
- 4. Personality Development (CD-ROM), Times Multimedia, Mumbai.

#### WEB REFERENCES:

- 1. https://nptel.ac.in/courses/109/107/109107121/
- 2. https://swayam.gov.in/nd1\_noc19\_hs33/preview
- 3. https://ict.iitk.ac.in/courses/enhancing-soft-skills-and-personality/

#### ONLINE RESOURCES:

- 1. https://www.britishcoucil.my/english/courses-adults/learning-tips/importance-of-soft-skills
- 2. https://www.skillsoft.com/content-solutions/business-skills-training/soft-skills-training/

#### **OUTCOMES:**

# Upon completion of the course learners should be able to

- 1. Demonstrate a better understanding of the communication process by articulating effectively(K2)
- Exhibit soft skills & technical skills and construct e-portfolio effectively(K3)
- $3. \quad Apply \ critical \ thinking \ abilities \ and \ perform \ well \ in \ group \ discussions (K2)$
- 4. Adapt the skills towards grooming as a professional continuously (K2)
- 5. Identify different types of personal interview skills through mock interviews and practices(K2)
- $6. \quad Execute the \, employability \, and \, career \, skills \, in \, their \, chosen \, profession (K3)$

#### **CO-POMAPPING:**

	PO1	PO2	PO3	PO4	PO5	PO6	P07	PO8	PO9	PO10	PO11	PO12
CO1	-	-	-	-	-	-	-	1	2	3	1	1
CO2	-	-	-	-	-	-	-	2	3	3	2	1
CO3	-	-	-	-	-	-	-	2	3	2	-	1
CO4		1		1	1	•	•	1	1	3	2	2
CO5	1	1	1	1	1	2	1	1	2	3	1	1
CO6	-	-	-	-	-	-	-	1	1	3	2	2

# **SEMESTER - VI**

20CSPJ601	INNOVATIVE DESIGN PROJECT	L	Т	Р	С
SDG NO. 4,11&15	INNOVATIVE DESIGN PROJECT	0	0	2	1

# **OBJECTIVES:**

- To understand the engineering aspects of design with reference to simple products
- To foster innovation in design of products
- To develop design that add value to products and solve technical problems.
- To create awareness among the students of the characteristics of several domain areas where IT can be effectively used

### **COURSE PLAN:**

**Study:** Take minimum three simple products, processes or techniques in the area of specialization, study, analyze and present them. The analysis shall be focused on functionality, construction, quality, reliability, safety, maintenance, handling, sustainability, cost etc. whichever are applicable. Each student in the group has to present individually; choosing different products, processes or techniques.

**Design:** The project team shall identify an innovative product, process or technology and proceed with detailed design. At the end, the team has to document it properly and present and defend it. The design is expected to concentrate on functionality; design for strength is not expected.

**Note:** The one hour/week allotted for tutorial shall be used for discussions and presentations. The project team (not exceeding four) can be students from different branches, if the design problem is multidisciplinary.

#### **EVALUATION:**

- 1. First evaluation (Immediately after first internal examination): 20 marks
- Second evaluation (Immediately after second internal examination): 20 marks
- 3. Final evaluation (Last week of the semester): 60 marks

**Note:** All the three evaluations are mandatory for course completion and for awarding the final grade.

#### **OUTCOMES:**

# Upon completion of the course, the student should be able to

- 1. Understand how to approach innovation challenges from a human-centred perspective [K2]
- 2. develop many creative ideas through structured brainstorming sessions [K3]
- 3. Apply the perspectives of different people that lead to best innovations [K3]
- 4. Comprehend the importance of incorporating multidisciplinary approach that address human needs and sustainable development [K3]
- 5. The significance of developing innovation projects with a prototyping mind set, where iterations, trial and error, and even failure are all part of a valuable, creative learning process [K4]

#### **CO-PO, PSO MAPPING:**

	P01	P02	PO3	P04	PO5	PO6	P07	PO8	PO9	PO10	PO11	PO12	PSO1	PSO2
CO1	3	3	3	3	3	3	2	2	3	3	3	2	3	3
CO2	3	3	3	3	3	3	2	2	3	3	3	2	3	3
CO3	2	2	2	1	2	1	1	1	3	2	3	3	3	2
CO4	2	2	2	1	2	1	1	1	3	2	3	3	3	2
CO5	2	2	2	1	2	1	1	1	3	2	3	3	3	2

# **SEMESTER - VI**

| 20CSTP601 | SKILL ENHANCEMENT | L T P C | 0 0 2 1

#### APTITUDE AND COGNITIVE SKILLS - PHASE 1

## **OBJECTIVES:**

- Enhance their quantitative ability.
- Enhance their reasoning ability
- Enhance their verbal ability.

## UNIT I QUANTITATIVE ABILITY - VII

10

Races And Games, Boats and Streams, Surds and Indices, Pipes and Cistern, Alligations And Mixtures

# UNIT II QUANTITATIVE ABILITY - VIII

10

Numbers, Problems on Numbers, Pick Wrong Number, Missing Number, Areas, Shapes, Perimeter

#### UNIT III REASONING ABILITY - IV

8

Data Interpretation Pie Charts, Data Interpretation Line Charts, Data Sufficiency (DS), Data Arrangements, LR – Arrangements, LR – Ranking.

## UNIT IV VERBAL ABILITY - IV

10

Sentence Correction, Sentence Improvement, Completing Statements, Sentence Formation, Paragraph Formation

## UNIT V CREATIVITY ABILITY - IV

7

Dot Situation, Rule Detection, Embedded Images, Grouping Of Images, Image Analysis

**TOTAL: 45 PERIODS** 

#### REFERENCES:

- 1. Quantitative Aptitude for Competitive Exams by R. S. Agarwal
- 2. Quantum CAT by Sarvesh Verma
- 3. A Modern Approach to Logical Reasoning by R. S. Agarwal
- 4. Verbal Ability and Reading Comprehension by Arun sharma

# PROBLEM SOLVING USING BASIC DATA STRUCTURES - MOBILE APPLICATION DEVELOPMENT & ANDROID STUDIO - PHASE 2

## **COURSE OBJECTIVE:**

- Familiarize students with basic data structures and their use in fundamental algorithms.
- Understand and develop application using Android

## UNIT I LINKED LIST, STACK, QUEUE & HEAP

10

Linked List - Doubly Linked List Traversal, Circular Linked List, Structure, Node creation, Traversal Stack, Stack -Time Complexities of the Operations, Infix to Postfix/Prefix Conversation, Histogram Problem, Implementation - Using Array, Using Linked List, Queue Implementation - Queue using Stack

#### UNIT II BINARY TREE AND HASHING

10

Binary Tree - Types of Binary Tree, Balanced Tree, Degenerate or pathological Tree, Binary Search Tree, Inorder, Preorder, PostOrder and LevelOrder Traversal, Hashing, Linear Probing for Collision Handling, Union and Intersection of two Linked Lists

### **UNIT III TREES AND GRAPH**

10

AVL Tree -Right-Left Imbalance, Left and Right Rotation, - Red Black Tree, Rules of coloring Left and Right Rotation, Graph terminology -Representation of graphs -Path matrix -Graph Traversal -BFS (breadth first search) -DFS (depth first search) -Minimum spanning Tree -Kruskal's Algorithm & Prim's Algorithm -Warshall's algorithm (shortest path algorithm).

#### UNIT IV INTRODUCTION TO ANDROID STUDIO APPLICATION 8

Android Studio Development Kit - The Android Platform - Eclipse Installation-Understanding the Anatomy of Android Application - Android Installation - Building the First Android Application - Android Manifest File - Android Technology - Android Application Design Essentials : Android Applications Anatomy - Application - Activities, Context, Services, Intents -

Receiving and Broadcasting Intents - Using Intent Filter, Permissions - Android Manifest File and common settings.

#### UNIT V ANDROID APPLICATION PROGRAMMING INTERFACES 7

Using Android Data and Storage APIs - Designing User Interfaces and Layouts - Sharing Data between Applications with Content Providers - Managing Data Using Sqlite - Using Android Networking APIs - Using Android Telephony APIs - Using Android Web APIs - Deploying Android Application to the world -

Testing Android Applications: Using Android PreferenceS - Publishing Android Application- Managing Application Resources in a Hierarchy - Drawing and working with Animation

**TOTAL: 45 PERIODS** 

#### REFERENCES:

- 1. Weiss, Mark. A. (2012), Data structures and algorithm analysis in Java. 3 edition. Harlow, Essex: Pearson (632 p).
- 2. Zobel, Justin (2014), Writing for Computer Science. 3 edition. Springer Verlag London Ltd (270 p).
- Google Developer Training, "Android Developer Fundamentals Course Concept Reference" Google Developer Training Team, 2017
- 4. Erik Hellman, "Android Programming Pushing the Limits", 1st Edition, Wiley India Pvt Ltd, 2014.
- 5. Dawn Griffiths and David Griffiths, "Head First Android Development", 1st Edition, O'Reilly SPD Publishers, 2015.
- 6. J F DiMarzio, "Beginning Android Programming with Android Studio", 4th Edition, Wiley India Pvt Ltd, 2016. ISBN-13: 978-8126565580
- 7. AnubhavPradhan, Anil V Deshpande, "Composing Mobile Apps" using Android, Wiley 2014, ISBN: 978-81-265-4660-2

#### WEBLINK:

 https://www.gitbook.com/book/google-developer-training/androiddeveloperfundamentals- course-concepts/details (Download pdf file from the above link)

#### **COURSE OUTCOMES:**

# Upon completion of this course, the students should be able to:

- 1. Analyze the applications of linear data structure using Stack and Queue implementation. (K4)
- 2. Define the various hash functions and its implementation. (K2)
- 3. Apply the basic concepts of the Non Linear Data Structure Trees and Graph. (K3)
- 4. Apply the components and structure of mobile application development frameworks for Android studio and windows OS. (K3)
- 5. Analyze various Android Application Programming Interfaces. (K4)
- 6. Analyze and discover own mobile app for simple needs. (K4)

# CO-PO & PSO MAPPING:

	P01	P02	PO3	P04	P05	P06	P07	P08	PO9	PO10	PO11	PO12	PSO1	PSO2
CO1	3	-	2	-	-	-	-	-	-	-	-	-	-	-
CO2	3	-	2	-	-	-	-	-	-	-	-	-	-	-
CO3	3	2	2	2	-	-	-	-	-	-	-	-	-	-
CO4	3	2	2	2	-	-	-	-	-	-	-	-	-	-
CO5	1	1	3	2	3	2	3	1	-	-	-	-	-	-
C06	1	3	1	1	1	2	1	2	-	-	-	-	-	-

# **SEMESTER - VII**

20CSPC701	BIG DATA ANALYTICS	L	Т	Р	С
SDG NO. 4 & 9	BIG DATA ANALYTICS	3	0	0	3

## **OBJECTIVES:**

- To describe the basic concepts of Big Data Characteristics and Analytics
- To examine the Hadoop and MapReduce framework for processing large volume of data sets
- To demonstrate Hive, Pig, MongoDB and Report generation
- To analyze the Big Data for useful Business applications and get familiarized with the Visualization

#### UNIT I INTRODUCTION TO BIG DATA ANALYTICS

9

Classification of Digital Data - Introduction to Big Data: Characteristics – Evolution – Definition - Challenges with Big Data - Other Characteristics of Data - Why Big Data - Traditional Business Intelligence versus Big Data - Data Warehouse and Hadoop Environment - Big Data Analytics: Classification of Analytics – Challenges - Big Data Analytics importance - Data Science - Data Scientist - Terminologies used in Big Data Environments - Basically Available Soft State Eventual Consistency - Top Analytics Tools.

#### UNIT II HADOOP AND MAPREDUCE PROGRAMMING

9

Hadoop: Features – Advantages – Versions – Ecosystems – Distributions – Hadoop Versus RDBMS - Distributed Computing Challenges – History - Hadoop Overview - Use Case of Hadoop - Hadoop Distributors - Hadoop Distributed File System - Processing Data with Hadoop - Managing Resources and Applications with Hadoop YARN - Interacting with Hadoop Ecosystem – MapReduce: Mapper – Reducer – Combiner – Partitioner – Searching – Sorting – Compression.

#### **UNIT III DATA PROCESSING SERVICES: HIVE & PIG**

9

Hive: Introduction – Architecture - Data Types - File Formats - Hive Query Language Statements – Partitions – Bucketing – Views - Sub-Query – Joins – Aggregation - Group By and Having - RCFile Implementation - Hive User Defined Function - Serialization and Deserialization - Hive Analytic Functions - Pig: Introduction - History and Anatomy – Features – Philosophy - Use Case for Pig - Pig Latin Overview - Pig Primitive Data Types - Running Pig - Execution Modes of Pig - HDFS Commands - Relational Operators - Eval Function - Complex Data Types - Piggy Bank - User-Defined Functions - Parameter Substitution - Diagnostic Operator - Word Count Example using Pig - Pig at Yahoo! - Pig Versus Hive.

# UNIT IV NOSQL: MONGODB AND JASPER REPORTS

NoSQL Databases: Advantages - Usage - Vendors - New SQL - Comparison of SQL, NoSQL and NewSQL - MongoDB: Why Mongo DB - Terms used in RDBMS and MongoDB - Data Types - MongoDB Query Language Methods: Insert - Save - Update - Remove - Find - NULL - Count - Limit - Sort - Skip - Arrays - Aggregate - MapReduce - Cursors in MongoDB - Indexes - Import and Export - Jasper Report using Jaspersoft - Connecting to MongoDB NOSQL Database.

#### UNITY FRAMEWORKS AND VISUALIZATION

9

Apache Hbase - Architecture/Storage - Features - Data Model - Shell and Implementation - Hbase Vs RDBMS - Zookeeper - Installation and Configuration - Running Zookeeper - Sqoop - Architecture - Import and Export Data - Sqoop Job - Flume - Log Collection - Working with Twitter Stream - Oozie - Simple and Complex Flow - Components - Service/Scheduler - Workflow - Apache Spark - Lambda Architecture - Spark Streaming - Spark Processing - Apache Kafka - Operations - Visualizations - Visual Data Analysis Techniques - Interaction Techniques.

**TOTAL: 45 PERIODS** 

#### TEXT BOOKS:

- 1. Seema Acharya, Subhashini Chellappan, "Big Data and Analytics", Wiley Publications, First Edition, 2015.
- $2. \quad Tom White, "Hadoop: The Definitive Guide", 3rd Edition, O'Reilly, 2012.$

#### REFERENCES:

- 1. Seema Acharya, "Data Analytics using R", McGraw Hill Publications, New Edition, 2018.
- 2. Judith Huruwitz, Alan Nugent, Fern Halper, Marcia Kaufman, "Big data for dummies", John Wiley & Sons, Inc., 2013.
- 3. Donald Miner, "Map Reduce Design Patterns: Building Effective Algorithms and Analytics for Hadoop and Other Systems", O'Reilly Media, 2012.
- 4. Vignesh Prajapati, "Big Data Analytics with R and Hadoop", 1 st Edition, Packet Publishing Limited, 2013.
- 5. Kyle Banker, "Mongo DB in Action", Manning Publications Company, 2012.

#### **WEB REFERENCES:**

- 1. https://www.mongodb.org
- 2. https://hadoop.apache.org/
- 3. https://hive.apache.org/
- 4. https://pig.apache.org/
- 5. https://community.jaspersoft.com

#### **OUTCOMES:**

# Upon completion of the course, the students should be able to

- 1. Describe the characteristics and challenges of big data analytics.(K2)
- 2. Apply Hadoop and MapReduce framework for processing massive volume of data.(K3)
- 3. Use Hive and Pig to demonstrate the structured and semi structured data.(K3)
- 4. Illustrate CRUD operations using MongoDB and Report generation using Jaspersoft studio.(K3)
- 5. Explore the usage of Hadoop and its integration tools to manage Big Data and Use Visualization techniques.(K3)
- 6. Apply suitable frameworks and NoSQL Database to solve the real time problems. (K3)

## CO-PO, PSO MAPPING:

	P01	PO2	PO3	P04	PO5	P06	P07	PO8	PO9	PO10	P011	PO12	PSO1	PSO2
CO1	3	3	-	-	-	-	-	-	-	-		-	3	2
CO2	3	3	3	1	3	-	-	-	-	3	-	-	2	2
CO3	3	3	3	3	3	-	-	-	2	3	1	2	3	2
CO4	3	3	3	3	3	-	-	-	-	-	1	-	3	2
CO5	3	3	3	3	3	-	1	-	-	2	2	2	3	2
C06	3	3	3	3	3	-	-	-	-	2	2	3	3	2

# **SEMESTER - VII**

20CSPC702	MACHINE LEARNING TECHNIQUES	L	Т	Р	С	
SDG NO. 4 &11	MACHINE LEARNING TECHNIQUES	3	0	0	3	

#### **OBJECTIVES:**

- To understand the need for machine learning for various problem solving
- To study the various supervised, semi-supervised and unsupervised learning algorithms in machine learning
- To understand the latest trends in machine learning
- To design appropriate machine learning algorithms for problem solving

#### UNIT I INTRODUCTION

Learning Problems – Perspectives and Issues – Concept Learning – Version Spaces and Candidate Eliminations – Inductive bias – Decision Tree learning – Representation – Algorithm – Heuristic Space Search.

#### UNIT II NEURAL NETWORKS AND GENETIC ALGORITHMS 9

Neural Network Representation – Problems – Perceptrons – Multilayer Networks and Back Propagation Algorithms – Advanced Topics – Genetic Algorithms – Hypothesis Space Search – Genetic Programming – Models of Evaluation and Learning.

### UNIT III BAYESIAN AND COMPUTATIONAL LEARNING 9

Bayes Theorem – Concept Learning – Maximum Likelihood – Minimum Description Length Principle – Bayes Optimal Classifier – Gibbs Algorithm – Naïve Bayes Classifier – Bayesian Belief Network – EM Algorithm – Probability Learning – Sample Complexity – Finite and Infinite Hypothesis Spaces – Mistake Bound Model.

### UNIT IV INSTANT BASED LEARNING

9

K - Nearest Neighbour Learning – Locally weighted Regression – Radial Basis Functions – Case Based Learning.

#### UNIT V ADVANCED LEARNING

9

Learning Sets of Rules – Sequential Covering Algorithm – Learning Rule Set – First Order Rules – Sets of First Order Rules – Induction on Inverted Deduction – Inverting Resolution – Analytical Learning – Perfect Domain Theories – Explanation Base Learning – FOCL Algorithm – Reinforcement Learning – Task – Q-Learning – Temporal Difference Learning

TOTAL: 45 PERIODS

#### TEXT BOOK:

- 1. Tom M. Mitchell, "Machine Learning", McGraw-Hill Education (India) Private Limited, 2017.
- Marco Gori , "Machine Learning: A Constraint-Based Approach", Morgan Kaufmann. 2017

#### REFERENCES:

- 1. Ethem Alpaydin, "Introduction to Machine Learning (Adaptive Computation and Machine Learning)", The MIT Press 2004.
- Stephen Marsland, "Machine Learning: An Algorithmic Perspective", CRC Press, 2009
- 3. Richard O. Duda, Peter E. Hart, David G. Stork, "Pattern Classification", Wiley, Second Edition. | 146|

- 4. Christopher Bishop, "Pattern Recognition and Machine Learning", illustrated Edition, Springer, 2006.
- 5. Peter Flach, "Machine Learning: The Art and Science of Algorithms that Make Sense of Data", First Edition, Cambridge University Press, 2012.

#### WEB REFERENCES:

- 1. https://towardsdatascience.com/best-resources-for-ai-machine-learning-data-science-d72625d4689d
- 2. https://www.analyticsvidhya.com/resources-machine-learning-deep-learning-neural-networks/
- 3. https://www.ritchieng.com/machine-learning-resources/
- 4. https://www.guru99.com/machine-learning-tutorial.html

#### **OUTCOMES:**

# Upon completion of the course, the student should be able to

- 1. Gain knowledge about basic concepts of Machine Learning and differentiate between supervised, unsupervised, semi-supervised machine learning approaches. (K2)
- 2. Discuss and apply the back propagation algorithm and genetic algorithms to various problems. (K2)
- 3. Discuss the Decision Tree algorithm, identity and overcome the problem of over fitting and apply the Bayesian concepts to Machine Learning. (K2)
- 4. Solve the problems using various Machine Learning techniques and apply instant based learning techniques. (K3)
- 5. Analyze and suggest appropriate Machine Learning approaches for various types of problems. (K4)
- 6. Demonstrate various machine learning algorithms in a range of real-world applications (K3)

#### CO-PO. PSO MAPPING:

	P01	PO2	PO3	P04	P05	P06	P07	P08	PO9	PO10	P011	PO12	PSO1	PSO2
CO1	3	3	3	3	3	2	1	-	3	3	2	2	3	2
CO2	3	3	3	3	3	2	1	-	3	3	2	2	3	2
CO3	3	3	3	3	3	2	1	-	3	3	2	2	3	2
CO4	3	3	3	3	3	2	2	-	3	3	2	2	3	2
CO5	3	3	3	3	3	2	2	1	3	3	2	2	3	2
CO6	2	2	2	1	2	1	-	-	- 1	-	1	2	2	2

# **SEMESTER - VII**

20ITPC701	CRYPTOGRAPHY AND NETWORK	L	Т	Р	С
SDG NO. 4 &9	SECURITY	3	0	0	3

## **OBJECTIVES:**

- To understand Cryptography Theories, Algorithms and Systems
- To understand necessary approaches and techniques to build protection mechanisms in order to secure Computer Networks
- To know the Symmetric Cryptography Techniques
- To understand the Public Key Cryptography techniques

#### UNIT I INTRODUCTION

9

Security Trends - Legal- Ethical and Professional aspects of Security - Need for Security at Multiple Levels - Security Policies - Model of Network Security - Security Attacks - Services and Mechanisms - OSI Security Architecture - Classical Encryption Techniques: Substitution Techniques - Transposition Techniques - Steganography - Foundations of Modern Cryptography - Perfect Security - Information Theory - Product Cryptosystem - Cryptanalysis.

#### UNIT II SYMMETRIC KEY CRYPTOGRAPHY

9

Mathematics of Symmetric Key Cryptography - Algebraic Structures - Modular Arithmetic - Euclid's Algorithm - Congruence and Matrices - Groups - Rings, Fields - Finite Fields - Symmetric Key Ciphers - SDES - Block Cipher - Principles of DES - Strength of DES - Differential and Linear Cryptanalysis - Block Cipher Design Principles - Block Cipher Mode of Operation - Evaluation Criteria for AES - Advanced Encryption Standard - RC4 - Key Distribution.

#### UNIT III PUBLICKEY CRYPTOGRAPHY

9

Mathematics of Asymmetric Key Cryptography - Primes - Primality Testing - Factorization - Euler's totient Function - Fermat's and Euler's Theorem - Chinese Remainder Theorem - Exponentiation and Logarithm - Asymmetric Key Ciphers - RSA Cryptosystem - Key Distribution - Key management - Diffie Hellman Key Exchange - ElGamal Cryptosystem - Elliptic Curve Arithmetic - Elliptic Curve Cryptography.

#### UNIT IV MESSAGE AUTHENTICATION AND KEY DISTRIBUTION 9

Authentication Requirement – Authentication Function – MAC – Hash Function – Security of Hash Function and MAC – SHA –Digital Signature and Authentication Protocols – DSS - Entity Authentication - Biometrics - Passwords - Challenge Response Protocols - Authentication Applications - Kerberos - X.509.

#### UNIT V NETWORK AND INTERNET SECURITY

Electronic Mail Security – PGP-S/MIME – IP Security – Web Security – System Security - Intruders – Malicious Software – Viruses – Firewalls - Network Access Control and Cloud Security – Transport Level Security – Wireless Network Security – Email Security.

**TOTAL: 45 PERIODS** 

#### **TEXT BOOK:**

1. William Stallings, "Cryptography and Network Security: Principles and Practice", PHI7th Edition (Global Edition), Pearson 2017.

#### REFERENCES:

- 1. C K Shyamala, N Harini and Dr. T R Padmanabhan: "Cryptography and Network Security", Wiley India Pvt. Ltd, 2011.
- 2. Behrouz A. Foruzan, "Cryptography and Network Security", Tata McGraw Hill, 2007.
- 3. Charlie Kaufman, Radia Perlman, and Mike Speciner, "Network Security: Private Communication in a Public World", Prentice Hall.

#### WEB REFERENCES:

- 1. https://nptel.ac.in/courses/106/105/106105162/
- 2. https://nptel.ac.in/courses/106/105/106105031/

#### ONLINE RESOURCES:

1. https://freevideolectures.com/course/4727/nptel-cryptography-and-network-security

### **OUTCOMES:**

# Upon completion of the course, the student should be able to

- 1. Understand the concepts of Network Security and Remember the various mathematical techniques applied in Cryptography.(K2)
- 2. Discuss the mathematical formulas used to implement symmetric key cryptography techniques.(K2)
- 3. Interpret the mathematical background to implement asymmetric key cryptography techniques.(K2)
- 4. Apply the Symmetric and Asymmetric Cryptographic methods and design Secure Applications to operate Digital Signature in Real World Situation (K3)
- 5. Illustrate the various Message authentication schemes to simulate different applications. (K3)
- 6. Apply Data authentication mechanisms for a web based and system level application. (K3)

#### **CO-PO, PSO MAPPING:**

	P01	P02	PO3	P04	PO5	P06	P07	P08	PO9	PO10	P011	PO12	PSO1	PSO2
CO1	2	2	2	-	-	-	-	-	-	2		2	2	-
CO2	2	2	2	-	-	-	-	-	-	2	-	2	2	-
CO3	2	2	2	-	-	-	-	-	-	2	-	2	2	-
CO4	2	2	2	-	-	-	-	-	-	2	-	2	2	-
CO5	2	2	2	-	-	-	-	-	-	2	-	2	2	-
C06	2	2	2	-	-	-	-	-	-	2	-	2	2	-

# **SEMESTER - VII**

20CSPL701	DATA ANALYTICS LABORATORY	L	Т	Р	С
SDG NO. 4 & 9	DATA ANALYTICS LABORATORY	0	0	3	1.5

# **OBJECTIVES:**

- To implement MapReduce programs for processing Big Data
- To analyze Big Data using Hive and Pig
- To realize storage of Big Data using MongoDB and Hbase
- To develop Big Data applications for streaming data using Apache Spark

#### LIST OF EXPERIMENTS:

- 1. Install, configure and run Hadoop and HDFS.
- 2. Implement word count / frequency programs using MapReduce.
- 3. Implement an MR program that processes a weather dataset.
- 4. Implement an application using Hive/Pig.
- 5. Visualize data using any plotting framework.
- 6. Implement an application that stores big data in Hbase / MongoDB using Hadoop/R.
- 7. Install, deploy and configure Apache Spark cluster. Run an application using Apache Spark.

**TOTAL: 45 PERIODS** 

# LAB REQUIREMENTS:

- 1. Hadoop/R
- 2. Hive and Pig
- 3. Hbase

- 4. MongoDB
- 5. Apache Spark

#### **OUTCOMES:**

# On completion of this laboratory course, the students should be able to

- 1. Demonstrate Big Data using Hadoop framework.(K3)
- 2. Implement Map Reduce framework for processing big data.(K3)
- 3. Perform Data Analysis using Hive/Pig.(K3)
- 4. Use NoSQL database to Store and retrieve the data.(K3)
- 5. Perform Graphical Data Analysis.(K3)
- 6. Apply Apache Spark to build big data applications. (K3)

# CO-PO, PSO MAPPING:

	P01	P02	PO3	P04	PO5	P06	P07	P08	PO9	PO10	P011	PO12	PSO1	PSO2
CO1	1	1	2	-	3	-	-	-	-	-	-	-	3	1
CO2	3	3	3	3	3	-	-	-	-	2	-	1	2	2
CO3	1	3	3	3	3	-	-	-	-	2	-	1	1	2
CO4	1	3	3	3	3	-	-	-	-	2	-	1	3	2
CO5	1	1	1	1	3	-	-	1	1	3	1	1	3	2
CO6	3	3	3	3	3	-	-	-	-	3	-	1	3	2

# **SEMESTER - VII**

20ITPL701	CRYPTOGRAPHY AND NETWORK	L	Т	Р	С
SDG NO. 4	SECURITY LABORATORY	0	0	3	1.5

## **OBJECTIVES:**

- To learn different Substitution Techniques
- To learn different Transposition Techniques
- To implement the algorithms DES, RSA, MD5, SHA-1
- To use Network Security Tools and Vulnerability Assessment Tools

#### LIST OF EXPERIMENTS:

- Perform encryption, decryption using the following substitution techniques
  - i) Ceaser Cipher, (ii) Playfair Cipher iii) Hill Cipher iv) Vigenere Cipher

- 2. Perform encryption and decryption using following transposition techniques.
  - i) Rail fence ii) Row & Column Transformation.
- 3. Implement DES algorithm for practical applications.
- 4. Implement AES algorithm for practical applications.
- $5. \ \ Implement RSA \ algorithm \ using \ HTML \ and \ Java Script.$
- 6. Implement the Diffie-Hellman Key Exchange algorithm for a given problem.
- 7. Calculate the Message Digest of a text using the SHA-1 algorithm.
- 8. Implement the Signature Scheme Digital Signature Standard.
- 9. Demonstrate Intrusion Detection System (IDS) using any online tools.
- 10. Automated Attack and Penetration Tools
- 11. Defeating Malware
  - I) Building Trojans ii) Rootkit Hunter

**TOTAL: 45 PERIODS** 

# LAB REQUIREMENTS:

C / C++ / Java or equivalent compiler GnuPG, Snort, N-Stalker or Equivalent

#### **OUTCOMES:**

# On completion of this laboratory course, the students should be able to

- 1. Develop code for Classical Encryption Techniques. (K3)
- $2. \quad Build \, Cryptosystems \, by \, applying \, Symmetric \, Encryption \, algorithms. (K3)$
- 3. Build Cryptosystems by applying Public Key Encryption algorithms. (K3)
- 4. Construct code for Authentication algorithms.(K3)
- 5. Develop a Signature scheme using Digital signature standard. (K3)
- 6. Demonstrate the Network security system using Open source tools.(K2)

## CO - PO, PSO MAPPING:

	P01	P02	PO3	P04	P05	P06	P07	P08	P09	PO10	P011	PO12	PSO1	PSO2
CO1	3	3	2	-	-	-	-	-	-	2	-	2	2	-
CO2	3	3	2	-	-	-	-	-	-	2	-	3	2	-
CO3	3	3	2	-	-	-	-	-	-	2	-	3	2	-
CO4	3	3	2	-	-	-	-	-	-	3	-	3	2	-
CO5	3	3	2	-	-	-	-	-	-	2	1	3	2	-
CO6	1	3	2	-	3	-	-	-	- 1	2	-	3	2	-

# **SEMESTER - VII**

20CSPJ701	PROJECT PHASE - I	L	T	Р	С
SDG NO. 4, 6,7,8, 9,11,12,13 & 17		0	0	4	2

## **OBJECTIVES:**

- Identify and describe the problem and scope of project
- Collect, analyze and present data into meaningful information using relevant tools
- Select, plan and execute a proper methodology in problem solving, work independently and ethically
- Present the results in written and oral format effectively and identify basic entrepreneurship skills in project management

## **GUIDELINES TO BE FOLLOWED:**

The students may be grouped into 2 to 3 and work under a project supervisor and prepare a comprehensive project report after completing the work to the satisfaction of the supervisor (faculty member). The progress of the project is evaluated based on a minimum of three reviews. The review committee may be constituted by the Head of the Department. A project report is required at the end of the semester. The project work is evaluated based on oral presentation and the project report jointly by External and Internal examiners constituted by the Head of the Department. The Project Work Phase-I will have the following sequence:

## I. Problem Identification

- 1. A statement of system / process specifications proposed to be developed (Block Diagram / System Architecture / Process Flow)
- 2. Feasibility Study
- 3. List of possible solutions including alternatives and constraints
- 4. Time Line of activities

# II. A report highlighting the design finalization [based on functional requirements and standards (if any)]

# III. A presentation including the following:

- 1. Literature survey on existing system
- 2. Implementation Phase (Hardware & Software)
- 3. Testing and Validation of the developed system

# IV. Consolidated report preparation

**TOTAL: 60 PERIODS** 

#### **OUTCOMES:**

# Upon completion of the course, the students should be able to

- 1. Comprehend an industrial or real life problem and identify right/ real issue with solution. (K2)
- 2. Analyze the necessary studies and review the literature, design a setup of equipment, complete the analysis. (K3)
- 3. Compose a project report based on the findings. (K6)

## CO-PO, PSO MAPPING:

	P01	PO2	PO3	P04	PO5	P06	P07	PO8	PO9	PO10	PO11	PO12	PSO1	PSO2
CO1	3	3	2	2	2	2	2	2	2	2	2	3	3	3
CO2	3	3	3	2	3	3	2	2	3	3	3	3	3	3
CO3	2	2	2	1	2	1	1	1	3	2	3	3	3	2

# **SEMESTER - VII**

20CSTP701	SKILL ENHANCEMENT	L	Т	Р	С
SDG NO. 4	SKILL ENHANCEMENT	0	0	2	1

# APTITUDE REFRESHER & APTITUDE COMPANY SPECIFIC TRAINING SKILLS – PHASE 1

#### **OBJECTIVES:**

- Enhance their quantitative ability.
- Enhance their reasoning ability
- Enhance their verbal ability.

#### UNIT I PRODUCT COMPANY SPECIFIC TRAINING - I

10

Product Specific Training for Amazon, Microsoft, IBM, ThoughtWorks, Juspay, Paypal, Mu Sigma, Zoho Corporation, VM Ware, Directi, Oracle, Wells Fargo, Goldman Sachs, Chargebee, Coda Global, Temenos, Freshworks, Adobe Systems.

#### UNIT II PRODUCT COMPANY SPECIFIC TRAINING - II

10

Product Specific Training for Ernst and Young, BA Continuum, Standard Chartered, AON Hewitt, Soliton Technologies, Payoda Technologies, Infoview Technologies, Athena Health Technology.

## UNIT III SERVICE COMPANY SPECIFIC TRAINING - I

10

TCS, Wipro, TechMahindra, InfoView, RobertBosch, , NTT Data, Verizon, Payoda Technologies.

#### UNIT IV SERVICE COMPANY SPECIFIC TRAINING - II

10

CTS, Accenture, MindTree, MPhasis, Odessa Technologies, Vuram Technologies, Hewlett Packard, HCL.

#### UNIT V SERVICE COMPANY SPECIFIC TRAINING - III

5

Capgemini, Infosys, IBM, UGAM Solutions, Skava Systems, L&T Infotech, Bahwan Cybertech, Dhyan Infotech.

**TOTAL: 45 PERIODS** 

#### REFERENCES:

- 1. Quantitative Aptitude for Competitive Exams by R. S. Agarwal
- 2. Quantum CAT by Sarvesh Verma
- 3. A Modern Approach to Logical Reasoning by R. S. Agarwal
- 4. Verbal Ability and Reading Comprehension by Arun sharma

# APTITUDE & TECHNICAL REFRESHER & COMPANY SPECIFIC TRAINING & UNITY BASICS - PHASE 2

## **COURSE OBJECTIVE:**

- Enhance their quantitative ability.
- Enhance their reasoning ability
- Enhance their verbal ability.

#### UNIT I PRODUCT COMPANY SPECIFIC TRAINING – I

10

Product Specific Training for Amazon, Microsoft, IBM, ThoughtWorks, Juspay, Paypal, Mu Sigma, Zoho Corporation, VMWare, Directi, Oracle, Wells Fargo, Goldman Sachs, Chargebee, Coda Global, Temenos, Freshworks, Adobe Systems., Ernst and Young, BA Continuum, Standard Chartered, AON Hewitt, Soliton Technologies, Payoda Technologies, Infoview Technologies, AthenaHealth Technology.

#### UNIT II PRODUCT COMPANY SPECIFIC TRAINING – II

10

Product Specific Training for TCS, Wipro, TechMahindra, InfoView, RobertBosch, , NTT Data, Verizon, Payoda Technologies. CTS, Accenture, MindTree, MPhasis, Odessa Technologies, Vuram Technologies, Hewlett Packard, HCL.

#### UNIT III SERVICE COMPANY SPECIFIC TRAINING - I

10

Capgemini, Infosys, IBM, UGAM Solutions, Skava Systems, L&T Infotech, Bahwan Cybertech, Dhyan Infotech.

#### UNIT IV UNITY INTRODUCTION

8

Downloading unity and Project setup, Unity Objects and Components - Toolbar Tools, Toolbar Buttons, Project window, Scene view, Game View - Hierarchy window, Inspector window, Customizing your workspace, Wrap up, Creating our own component, Unity Engine UI- Working with user interface text, Creating a countdown Timer, Creating a Digital Clock, Unity UI – Images, Buttons, Toggles, Sliders, Drop down.

#### UNIT V C# AND UNITY CODING

7

Introduction to C# with Unity, C# if-Else statement, While-do While, for loop, for each loop, switch statement. Creating a simple calculator, creating a 2D side scroller, 3D game development Animations –Introduction, Animation Controller, Creating 2D Animations and 3D Animations, Triggering Animations from script.

#### **TOTAL: 45 PERIODS**

#### REFERENCES:

- 1. Quantitative Aptitude for Competitive Exams by R. S. Agarwal.
- 2. Quantum CAT by Sarvesh Verma
- 3. A Modern Approach to Logical Reasoning by R. S. Agarwal
- 4. Verbal Ability and Reading Comprehension by Arun Sharma.
- 5. Jeremy Gibson Bond, "Introduction to Game Design, Prototyping, and Development", Latest Edition Third, Publisher Addison-Wesley
- Alan Thorn, Unity Animation Essentials, Packt Publishing Limited, 24 June 2015.

#### WEBLINK:

1.https://docs.unity3d.com/560/Documentation/Manual/UnityBasics.html

2. https://unity.com/learn

#### **COURSE OUTCOMES:**

# Upon completion of this course, the students should be able to:

- 1. Apply quantitative and reasoning skills.(K3)
- 2. Improve verbal ability (K6)
- 3. Recognize Unity Interface such as panels, Tools and Components. (K1)
- 4. Understand foundational language and theory of game development technology(K2)

- 5. Define C# and its Role in Unity. (K1)
- 6. Apply problem solving, design and decision-making methodologies to develop components, systems and processes to meet specified requirements. (K3)

### CO-PO & PSO MAPPING:

	P01	P02	PO3	P04	P05	P06	P07	P08	PO9	PO10	P011	PO12	PSO1	PSO2
CO1	3	2	2	3	2	2	1	-	2	1	-	2	1	-
CO2	-	-	-	-	1	1	1	1	-	1	-	1	-	-
CO3	3	2	2	3	2	2	1	-	2	1	-	2	2	-
CO4	3	2	2	3	2	2	1	-	2	1	-	2	2	-
CO5	3	2	2	3	3	2	1	-	1	1	1	2	2	-
CO6	3	2	2	3	3	2	1	-	2	1	1	2	2	-

**TOTAL: 60 PERIODS** 

# **SEMESTER - VIII**

20CSPJ801	PROJECT PHASE-II	L	Т	P	С
SDG NO. 4,6,7,	,	_	^	0	4
8, 9,11,12,13&17		U	U	0	4

## **OBJECTIVES:**

- Identify and describe the problem and scope of project
- Collect, analyze and present data into meaningful information using relevant tools
- Select, plan and execute a proper methodology in problem solving, work independently and ethically
- Present the results in written and oral format effectively and identify basic entrepreneurship skills in project management

#### **GUIDELINES TO BE FOLLOWED:**

The students may be grouped into 2 to 3 and work under a project supervisor and prepare a comprehensive project report after completing the work to the satisfaction of the supervisor (faculty member). The progress of the project is evaluated based on a minimum of three reviews. The review committee may be constituted by the Head of the Department. A project report is required at the end of the semester. The project work is evaluated based on oral presentation and the project report jointly by external and internal examiners constituted by the Head of the Department. The Project Work Phase-II will have the following Sequence:

#### I. Problem Identification

- 1. List of possible solutions including alternatives and constraints
- 2. Cost benefit analysis
- 3. Time Line of activities

# II. A report highlighting the design finalization [based on functional, non-functional requirements and standards (if any)]

# III. A presentation including the following:

- 1. Implementation Phase (Hardware & Software)
- 2. Testing and Validation of the developed system
- 3. Learning in the Project and Future Enhancement

## IV. Consolidated report preparation

Syllabus	/ CSE	
----------	-------	--

### **OUTCOMES:**

# Upon completion of the course, the students should be able to

- 1. Comprehend an industrial or real life problem and identify right/ real issue with solution. (K2)
- 2. Analyze the necessary studies and review the literature, design a setup of equipment, complete the analysis. (K3)
- 3. Compose a project report based on the findings. (K6)

# **CO-PO, PSO MAPPING:**

	P01	PO2	PO3	P04	PO5	P06	P07	PO8	PO9	PO10	PO11	PO12	PSO1	PSO2
CO1	3	3	2	2	2	2	2	2	3	2	2	3	3	3
CO2	3	3	3	2	3	3	2	2	3	3	3	3	3	3
CO3	2	2	2	1	2	1	1	1	3	2	3	3	3	2

# **PROFESSIONAL ELECTIVES - I**

20CSEL501	DATA WAREHOUSING AND	L	Т	Р	С
SDG NO. 4 & 9	DATA MINING	3	0	0	3

## **OBJECTIVES:**

- To understand Data Warehouse concepts, Architecture, Business Analysis and Tools
- To understand Data Preprocessing and Data Visualization techniques
- To study algorithms for finding Hidden and Interesting patterns in Data
- To understand and apply various Classification and Clustering techniques

# UNIT I DATA WAREHOUSING, BUSINESS ANALYSIS AND ON-LINE ANALYTICAL PROCESSING

9

Basic Concepts – Data Warehousing Components – Building a Data Warehouse – Database Architectures for Parallel Processing – Parallel DBMS Vendors – Multidimensional Data Model – Data Warehouse Schemas for Decision Support - Concept Hierarchies - Characteristics of OLAP Systems – Typical OLAP Operations - OLAP and OLTP.

## UNIT II INTRODUCTION TO DATA MINING

9

Introduction to Data Mining Systems – Knowledge Discovery Process – Data Mining Techniques – Issues – Applications- Data Objects and Attribute Types - Statistical Description of Data - Data Preprocessing – Cleaning - Integration - Reduction - Transformation and Discretization - Data Visualization - Data Similarity and Dissimilarity Measures.

## UNIT III FREQUENT PATTERN ANALYSIS

9

Mining Frequent Patterns - Associations and Correlations – Mining Methods-Pattern Evaluation Method – Pattern Mining in Multilevel - Multi Dimensional Space – Constraint Based Frequent Pattern Mining - Classification Using Frequent Patterns.

## UNIT IV CLASSIFICATION AND CLUSTERING

9

Decision Tree Induction – Bayesian Classification – Rule Based Classification – Classification by Back propagation – Support Vector Machines – Lazy Learners – Model Evaluation and Selection - Techniques to improve Classification Accuracy - Clustering Techniques – Cluster Analysis - Partitioning Methods – Hierarchical Methods – Density Based Methods – Grid Based Methods – Evaluation of Clustering – Clustering High Dimensional Data - Clustering with Constraints - Outlier Analysis - Outlier Detection Methods.

#### UNIT V DATA ANALYSIS TOOL

Datasets – Introduction, Iris plants database, Breast cancer database, Auto Imports Database - Introduction to WEKA - Explorer – Getting started, Exploring the Explorer - Learning algorithms - Clustering algorithms - Association–Rule Learners.

**TOTAL: 45 PERIODS** 

#### **TEXT BOOKS:**

- 1. Jiawei Han and Micheline Kamber, "Data Mining Concepts and Techniques", Third Edition, Elsevier, 2012.
- 2. Alex Berson and Stephen J.Smith, "Data Warehousing, Data Mining & OLAP", Tata McGraw Hill Edition, 35<sup>th</sup> Reprint 2016.

#### REFERENCES:

- 1. K.P. Soman, ShyamDiwakar and V. Ajay, "Insight into Data Mining Theory and Practice", Eastern Economy Edition, Prentice Hall of India, 2006.
- 2. Ian H.Witten and Eibe Frank, "Data Mining: Practical Machine Learning Tools and Techniques", Elsevier, Second Edition, 2005.
- 3. Parteek Bhatia, "Data Mining and Data Warehousing: Principles and Practical Techniques", Cambridge University Press, 2019.
- 4. Pranjali Deshpande, Soudamini Patil, "Data Warehousing and Data Mining", First Edition, Technical Publications, 2020.
- 5. Dr. B. Shadaksharappa,Mr. P.Ramkumar,Dr. T.N. Prabakar, "Data Warehousing and Data Mining", First Edition, Book Rivers, 2022.

### **WEB REFERENCES:**

- 1. https://nptel.ac.in/courses/106/105/106105174/00
- $2. \ https://swayam.gov.in/nd1\_noc20\_cs12/preview$
- 3. https://freevideolectures.com/course/3609/data-warehousing

#### **ONLINE RESOURCES:**

- 1. https://www.tutorialspoint.com/data\_mining/index.htm
- 2. https://www.guru99.com/online-analytical-processing.html
- 3. https://www.cs.waikato.ac.nz/ml/weka/courses.html
- 4. https://www.tutorialspoint.com/weka/what\_is\_weka.htm

#### **OUTCOMES:**

# Upon completion of the course, the student should be able to

 Use a Data Warehouse system and perform Business Analysis with OLAP Tools. (K3)

- 2. Recognize and identify suitable Pre-processing and Visualization techniques for Data Analysis. (K1)
- 3. Apply frequent Pattern and Association Rule Mining techniques for Data Analysis. (K3)
- 4. Apply appropriate Classification techniques for Data Analysis. (K3)
- 5. Apply appropriate Clustering techniques for Data Analysis.(K3)
- 6. Use WEKA tools for feature selection, classification and clustering for real time data.(K3)

## CO-PO, PSO MAPPING:

	P01	PO2	P03	P04	PO5	P06	P07	P08	P09	PO10	PO11	PO12	PSO1	PSO2
CO1	2	3	3	2	2	1	1	-	2	2	2	2	3	3
CO2	3	3	3	2	2	2	1	-	2	2	2	3	3	2
CO3	3	3	3	3	2	1	1	-	2	2	2	3	3	3
CO4	3	3	3	3	2	2	1	-	2	3	3	3	2	2
CO5	3	2	3	2	3	2	2	-	2	2	2	3	2	3
C06	3	2	3	2	3	2	2	-	2	2	2	3	2	3

# **PROFESSIONAL ELECTIVES - I**

20CSEL502	CYBER FORENSICS	L	Т	Р	C	
SDG NO. 4&16		3	0	0	3	]

# **OBJECTIVES:**

- To learn Computer Forensics
- To become familiar with Forensics tools
- To learn to analyze and validate Forensics data
- To study about Ethical Hacking

#### UNIT I INTRODUCTION TO COMPUTER FORENSICS

Introduction to Traditional Computer Crime, Traditional problems associated with Computer Crime. Introduction to Identity Theft & Identity Fraud. Types of CF techniques – Incident and incident response methodology – Forensic

duplication and investigation. Preparation for IR: Creating response tool kit and IR team. – Forensics Technology and Systems – Understanding Computer Investigation – Data Acquisition.

#### UNIT II EVIDENCE COLLECTION AND FORENSICS TOOLS

9

Processing Crime and Incident Scenes – Working with Windows and DOS Systems. Current Computer Forensics Tools: Software/Hardware Tools.

#### UNIT III ANALYSIS AND VALIDATION

9

Validating Forensics Data – Data Hiding Techniques – Performing Remote Acquisition – Network Forensics – Email Investigations – Cell Phone and Mobile Devices Forensics

#### UNIT IV ETHICAL HACKING

9

Introduction to Ethical Hacking – Footprinting and Reconnaissance – Scanning Networks – Enumeration – System Hacking – Malware Threats – Sniffing

#### UNIT V ETHICAL HACKING IN WEB

9

Introduction to Ethical Hacking – Common methods used in Ethical hacking – Social Engineering - Vulnerability Analysis - Web Application Attacks - Cross-Site Scripting – Injection Attacks – Path traversal – Denial of Service – Man in the middle attack – Brute force attack – Phishing attack – Web Application Penetration Testing.

#### **TOTAL: 45 PERIODS**

#### **TEXT BOOKS:**

- 1. Bill Nelson, Amelia Phillips, Frank Enfinger, Christopher Steuart, "Computer Forensics and Investigations", Cengage Learning, Pearson India Edition. 2016.
- 2. "CEH official Certified Ethical Hacking Review Guide", Wiley India Edition, 2015.

#### REFERENCES:

- 1. John R.Vacca, "Computer Forensics", Cengage Learning, 2005.
- 2. Marjie T.Britz, "Computer Forensics and Cyber Crime: An Introduction", Third Edition, Prentice Hall of India, 2013.
- 3. Ankit Fadia, "Ethical Hacking", Second Edition, Macmillan India Ltd, 2006.
- 4. Kenneth C.Brancik, "Insider Computer Fraud Auerbach Publications", Taylor & Francis Group, 2008.

5. Marie-Helen Maras, "Computer Forensics: Cybercriminals, Laws, and Evidence", Jones & Bartlett Learning; 2nd Edition, 2014.

## **WEB REFERENCES:**

- 1. https://www.cs.nmt.edu/~df/home.html
- 2. https://www.cs.nmt.edu/~df/lectures.html
- 3. https://swayam.gov.in/nd2\_ugc19\_hs25/preview

## **ONLINE RESOURCES:**

1. https://freevideolectures.com/course/5045/udemy-course-network-security-course

#### **OUTCOMES:**

# Upon completion of the course, the student should be able to

- 1. Understand the basics of Computer Forensics. (K1)
- 2. Apply a number of different Computer Forensic tools to a given scenario. (K2)
- 3. Analyze and validate Forensics data. (K3)
- 4. Describe the concept of Ethical Hacking in different ways. (K2)
- 5. Identify the Vulnerabilities in a given Network Infrastructure. (K2)
- 6. Implement Real-world hacking techniques to test System security. (K3)

# **CO-PO, PSO MAPPING:**

	PO1	PO2	PO3	PO4	PO5	PO6	P07	PO8	PO9	PO10	PO11	PO12	PSO1	PSO2
CO1	3	1	2	2	-	2	-	-	-	-	2	2	3	1
CO2	2	1	3	3	-	2	-	-	-	-	2	2	2	1
CO3	3	2	3	2	-	2	-	-	-	-	2	2	3	2
CO4	3	2	2	2	1	-	-	1	-	2	2	2	3	2
CO5	3	1	3	2	3	3	-	-	-	-	2	2	3	1
C06	3	1	2	2	3	2	-	-	2	3	2	2	3	1

# **PROFESSIONAL ELECTIVES - I**

#### **OBJECTIVES:**

- Understand the foundations of Distributed Systems
- Introduce the idea of Peer-to-Peer services and File System
- Understand in detail the system level and support required for Distributed Systems
- Understand the issues involved in studying Process and Resource Management

#### UNIT I INTRODUCTION

7

Examples Of Distributed Systems-Trends In Distributed Systems - Focus on Resource Sharing - Challenges - Case Study: World Wide Web.

#### UNIT II COMMUNICATION IN DISTRIBUTED SYSTEM

10

System Model – Inter Process Communication - The API for Internet Protocols – External Data Representation and Multicast Communication. Network Virtualization: Overlay Networks. Case Study: MPI Remote Method Invocation and Objects: Remote Invocation – Introduction - Request-Reply Protocols - Remote Procedure Call - Remote Method Invocation. Case Study: Java RMI - Group Communication - Publish-Subscribe Systems - Message Queues - Shared Memory Approaches - Distributed Objects - Case Study: Enterprise Java Beans - From Objects to Components.

# UNIT III PEER TO PEER SERVICES AND FILE SYSTEM

10

Peer-to-Peer Systems – Introduction - Napster and Its Legacy - Peer-to-Peer – Middleware - Routing Overlays. Overlay Case Studies: Pastry, Tapestry-Distributed File Systems – Introduction - File Service Architecture – Andrew File System. File System: Features-File Model - File Accessing Models - File Sharing Semantics Naming: Identifiers, Addresses, Name Resolution – Name Space Implementation – Name Caches – LDAP.

#### UNIT IV SYNCHRONIZATION AND REPLICATION

9

Introduction - Clocks, Events and Process States - Synchronizing Physical Clocks- Logical Time and Logical Clocks - Global States - Coordination and Agreement - Introduction - Distributed Mutual Exclusion - Elections - Transactions and Concurrency Control - Transactions - Nested Transactions - Locks - Optimistic Concurrency Control - Timestamp Ordering - Atomic Commit Protocols - Distributed Deadlocks - Replication - Case Study - Coda.

#### UNITY PROCESS & RESOURCE MANAGEMENT

9

Process Management: Process Migration: Features, Mechanism - Threads: Models, Issues, Implementation - Resource Management: Introduction-Features of Scheduling Algorithms - Task Assignment Approach - Load Balancing Approach - Load Sharing Approach.

**TOTAL: 45 PERIODS** 

#### **TEXT BOOK:**

- 1. George Coulouris, Jean Dollimore and Tim Kindberg, "Distributed Systems Concepts and Design", Fifth Edition, Pearson Education India, 2012.
- 2. Brendan Burns," Designing Distributed Systems", O'Reilly Media, 2018.

#### REFERENCES:

- Andriy Luntovskyy, Josef Spillner, "Architectural Transformations in Network Services and Distributed Systems", Springer Fachmedien Wiesbaden GmbH, 2017.
- 2. Pradeep K Sinha, "Distributed Operating Systems: Concepts and Design", Prentice Hall of India, 2007.
- 3. Maarten van Steen Andrew S. Tanenbaum., "Distributed Systems", Published by Maarten van Steen This book was previously published by: Pearson Education, Inc. Edition: 3. Version: 02, 2018.
- 4. Ajay D. Kshemkalyani and Mukesh Singhal, "Distributed Computing Principles, Algorithms and Systems", Cambridge University Press, 2008.
- 5. Sukumar Ghosh, "Distributed Systems: An Algorithmic Approach", Second Edition, Chapman & Hall/CRC Computer and Information Science Series, 2014.

#### WEB REFERENCES:

- 1. https://link.springer.com/book/10.1007/978-3-658-14842-3#about
- 2. https://www.udemy.com/course/distributed-systems-cloud-computing-with-java/

#### **ONLINE RESOURCES:**

- https://books.google.co.in/books?id=-bJ3DgAAQBAJ&pg=Pr4&source =kp\_read\_button&redir\_esc=y#v=onepage&q&f=false
- https://books.google.co.in/books/about/Distributed\_Computing. html?id=G7SZ32dPuLgC&printsec=frontcover&source=kp\_read\_button&redir\_esc=y#v=onepage&q&f=false2.

#### **OUTCOMES:**

# Upon completion of the course, the student should be able to

- 1. Outline the foundations and issues of distributed systems (K1)
- 2. Understand the clock synchronisation and message ordering (K2)
- 3. Analyse the various Group Communication Techniques (K3)
- 4. Illustrate the distributed mutex and deadlock detection (K2)
- 5. Evaluating the various recovery and consensus techniques in distributed systems (K3)
- 6. Describe the concepts of P2P and distributed shared memory (K2)

## CO-PO, PSO MAPPING:

	P01	P02	PO3	PO4	PO5	PO6	P07	PO8	PO9	PO10	PO11	PO12	PSO1	PSO2
CO1	3	2	2	2	-	1	1	-	-	1	1	2	3	2
CO2	2	3	1	2	-	1	2	-	1	2	1	1	2	3
CO3	3	3	2	2	-	1	1	-	1	2	2	3	3	3
CO4	3	2	1	-	-	1	1	-	2	1	1	1	3	2
CO5	2	1	2	1	1	1	1	ı	2	2	1	2	2	1
C06	3	3	2	1	1	1	1	•	2	1	2	1	3	3

# **PROFESSIONAL ELECTIVES - I**

20CSEL504	FOUNDATION OF DATA SCIENCE	L	Т	Р	C	
SDG NO. 4	FOUNDATION OF DATA SCIENCE	3	0	0	3	

#### **OBJECTIVES:**

- $\bullet \ \ Able to apply fundamental algorithmic ideas to process data.$
- Learn to apply hypotheses and data into actionable predictions.
- Document and transfer the results and effectively communicate the findings using visualization techniques.

### UNIT I INTRODUCTION TO DATA SCIENCE

9

Data science process – roles, stages in data science project – working with data from files – working with relational databases – exploring data – managing data – cleaning and sampling for modeling and validation – introduction to NoSOL.

#### UNIT II MODELING METHOD

9

Choosing and evaluating models – mapping problems to machine learning, evaluating clustering models, validating models – cluster analysis – K-means algorithm, Naïve Bayes – Memorization Methods – Linear and logistic regression – unsupervised methods.

## UNIT III INTRODUCTION TO R

9

Reading and getting data into R – ordered and unordered factors – arrays and matrices – lists and data frames – reading data from files – probability distributions – statistical models in R - manipulating objects – data distribution.

#### UNITIV MAPREDUCE

9

Introduction – distributed file system – algorithms using map reduce, Matrix-Vector Multiplication by Map Reduce – Hadoop - Understanding the Map Reduce architecture- Writing Hadoop Map Reduce Programs - Loading data into HDFS - Executing the Map phase - Shuffling and sorting - Reducing phase execution.

### UNIT V DELIVERING RESULTS

9

Documentation and deployment – producing effective presentations – Introduction to graphical analysis – plot() function – displaying multivariate data – matrix plots – multiple plots in one window - exporting graph - using graphics parameters. Case studies

**TOTAL: 45 PERIODS** 

#### **TEXT BOOK:**

- 1. Nina Zumel, John Mount, "Practical Data Science with R", Manning Publications, 2014.
- 2. Jure Leskovec, Anand Rajaraman, Jeffrey D. Ullman, "Mining of Massive Datasets", Cambridge University Press, 2014.

#### **REFERENCES:**

- 1. Mark Gardener, "Beginning R The Statistical Programming Language", John Wiley & Sons, Inc., 2012.
- 2. W. N. Venables, D. M. Smith and the R Core Team, "An Introduction to R", Network Theory Ltd, Second Edition, 2013.
- 3. Tony Ojeda, Sean Patrick Murphy, Benjamin Bengfort, Abhijit Dasgupta, "Practical DataScience Cookbook", Packet Publishing Ltd., 2014.
- 4. Nathan Yau, "Visualize This: The FlowingData Guide to Design, Visualization, and Statistics", Wiley, 2011.
- 5. Boris lublinsky, Kevin t. Smith, Alexey Yakubovich, "Professional Hadoop

Solutions", Wiley, ISBN: 9788126551071, 2015.

#### WEB REFERENCES:

- 1. http://www.johndcook.com/R\_language\_for\_programmers.html
- 2. http://bigdatauniversity.com/
- 3. http://home.ubalt.edu/ntsbarsh/stat-data/topics.htm#rintroduction

#### **ONLINE RESOURCES:**

- 1. https://freevideolectures.com/search/foundation-of-data-science/
- 2. https://www.simplilearn.com/big-data-and-analytics/senior-data-scientist-masters-program-training

#### **OUTCOMES:**

# Upon completion of the course, the student should be able to

- 1. Develop to obtain, clean/process and transform data.(K1)
- 2. Analyze and interpret data using an ethically responsible approach. (K3)
- 3. Use appropriate models of analysis, assess the quality of input, derive insight from results, and investigate potential issues.(K3)
- 4. Apply computing theory, languages and algorithms, as well as mathematical and statistical models, and the principles of optimization to appropriately formulate and use data analyses. (K3)
- 5. Formulate and use appropriate models of data analysis to solve hidden solutions to business-related challenges.(K2)
- 6. Employ the techniques related to the area of data science in several statistical analysis methods. (K3)

### CO-PO, PSO MAPPING:

	P01	PO2	PO3	P04	PO5	P06	P07	P08	PO9	PO10	PO11	PO12	PSO1	PSO2
CO1	3	1	2	2	-	2	-	-	-	-	2	2	3	2
CO2	3	1	3	2	-	2	-	-	-	-	2	2	3	2
CO3	3	1	3	2	-	2	-	-	-	-	2	2	3	2
CO4	3	1	3	2	3	2	1	•	1	-	2	2	3	2
CO5	3	1	3	2	3	2	1	1	2	3	2	2	3	2
CO6	3	1	3	2	3	2	-	-	2	3	2	2	3	2

# **PROFESSIONAL ELECTIVES - I**

20CSEL505	NOSQL DATABASE	L	Т	Р	С
SDG NO. 4 & 9		3	0	0	3

## **OBJECTIVES:**

- To define, compare and use the four types of NoSQL Databases
- To demonstrate an understanding of the detailed architecture, define objects, load data, query data and performance tune Column-oriented NoSQL databases.
- To explain the detailed architecture define objects, load data, query data and performance tune Document-oriented NoSQL databases.

## UNIT I INTRODUCTION TO NoSQL DATABASES

9

Overview of NoSQL Databases -Comparison of relational databases to new NoSQL stores, MongoDB, Cassandra, HBASE, Neo4j use and deployment, Application, RDBMS approach, Challenges NoSQL approach, Key-Value and Document Data Models, Aggregate-Oriented Databases.

### UNIT II DATABASE FOR MODERN WEB

Q

Replication and sharding, Map Reduce on databases. Distribution Models, Single Server, Sharding, Master-Slave Replication, Peer-to-Peer Replication, Combining Sharding and Replication Document Databases ,Scaling, Suitable Use Cases,Web Analytics or Real-Time Analytics, E-Commerce Applications, Complex Transactions Spanning Different Operations, Queries against Varying Aggregate Structure

## UNIT III COLUMN-ORIENTED NOSQL DATABASES

9

Column- oriented NoSQL databases using Apache HBASE, Column-oriented NoSQL databases using Apache Cassandra, Architecture of HBASE, Column-Family Data Store, Features, Consistency, Transactions, Availability, Query Features, Scaling, Suitable Use Cases, Event Logging, Content Management Systems, Blogging Platforms, Counters, Expiring Usage.

#### UNIT IV KEY VALUE DATABASE DESIGNS

9

NoSQL Key/Value databases using Riak, Key-Value Databases, Key-Value Store, Key-Value Store Features, Consistency, Transactions, Query Features, Structure of Data, Scaling, Suitable Use Cases, Storing Session Information, User Profiles, Preferences, Shopping Cart Data, Relationships among Data, Multi operation Transactions, Query by Data, Operations by Sets.

9

#### UNIT V GRAPH DATABASE DESIGN

Graph NoSQL databases using Neo4,NoSQL database development tools and programming languages, Graph Databases, Features, Consistency, Transactions, Availability, Query Features, Scaling, Suitable Use Cases, Connected Data, Routing, Dispatch, and Location-Based Services, Recommendation Engines.

**TOTAL: 45 PERIODS** 

#### **TEXT BOOKS:**

- 1. Pramod J. Sadalage & Martin Fowler,"NoSQL Distilled: A Brief Guide to the Emerging World of Polyglot Persistence", Addison- Wesley, Fist Edition, 2013.
- 2. Andreas Meier & Michael Kaufmann, "SQL & NoSQL Databases: Models, Languages, Consistency Options and Architectures for Big Data Management", Springer 2019.

#### REFERENCES:

- 1. Redmond, E. & Jim Wilson R. "A Guide to Modern Databases and the NoSQL Movement Edition," Second Edition, 2018.
- 2. "MongoDB: The Definitive Guide (2nd ed.). Upper Saddle River", NJ: Pearson Education India, Inc. ISBN-13: 978-1449344689 ISBN-10: 1449344682.
- Andreas Meier, Michael Kaufmann, "SQL & NoSQL Databases Models, languages, Consistency options and architectures for big data management", Springer Vieweg, 2019.
- 4. Shashank Tiwari, "Professional NoSQL", Wrox, 2011.
- 5. Dan Sullivan, "NoSQL for Mere Mortals", Addison Wesley, 2015.

#### WEBREFERENCES:

- 1. https://www.mongodb.com/nosql-explained
- 2. https://en.wikipedia.org/wiki/NoSQL
- https://docs.microsoft.com/en-us/dotnet/architecture/ microservices/microservice-dddcqrs-patterns/nosql-databasepersistence-infrastructure

#### **ONLINE RESOURCES:**

- 1. https://www.w3resource.com/mongodb/nosql.php
- 2. https://www.couchbase.com/resources/why-nosql

#### **OUTCOMES:**

# Upon completion of the course, the student should be able to

- 1. Evaluate NoSQL database development tools and programming languages.(K1)
- 2. Demonstrate an understanding of the detailed architecture, define objects, load data, query data and performance tune Column-oriented NoSQL databases.(K1)
- 3. Define, compare and use the four types of NoSQL Databases (Document-oriented, KeyValue Pairs, Column-oriented and Graph).(K3)
- 4. Perform hands-on NoSql database lab assignments by using the four NoSQL database types via products such as Cassandra, Hadoop Hbase, MongoDB, and Neo4J.(K3)
- 5. Perform CRUD operations (create, read, update and delete) on data in NoSQL environment.(K5)
- 6. Explore the emergence, requirements and benefits of a NoSQL database. (K4)

# CO-PO, PSO MAPPING:

	P01	PO2	PO3	P04	P05	P06	P07	P08	PO9	PO10	P011	PO12	PSO1	PSO2
CO1	3	3	3	2	2	-	-	-	1	-	-	-	3	2
CO2	3	3	2	2	3	-	-	-	-	1	-	-	3	3
CO3	3	3	3	2	3	1	-	-	2	2	-	-	2	2
CO4	3	3	3	3	3	2	-	-	-	3	-	-	3	2
CO5	3	3	3	2	3	-	-	-	-	1	-	-	2	2
C06	3	3	2	2	2	2	-	-	2	3	-	-	3	2

# **PROFESSIONAL ELECTIVES - I**

20ITEL601	SOFTWARE TESTING	L	Т	Р	С	
SDG NO. 4 & 9	SOFTWARE TESTING	3	0	0	3	

# **OBJECTIVES:**

- To learn the criteria and design of Test Cases
- To learn the design of Test Cases
- To understand Test Management and Test Automation Techniques
- To apply Test Metrics and Measurements

#### UNIT I INTRODUCTION

Testing as an Engineering Activity – Testing as a Process – Testing Maturity Model - Basic Definitions – Software Testing Principles – The Tester's Role in a Software Development Organization – Origins of Defects – Cost of Defects – Defect Classes – The Defect Repository and Test Design – Defect Examples-Developer/Tester Support of Developing a Defect Repository.

# UNIT II TEST CASE DESIGN STRATEGIES

9

9

Test Case Design Strategies – Using Black Box Approach to Test Case Design – Boundary Value Analysis – Equivalence Class Partitioning – State Based Testing – Cause-Effect Graphing – Compatibility Testing – User Documentation Testing – Domain Testing - Random Testing – Requirements Based Testing – Using White Box Approach to Test design – Test Adequacy Criteria – Static Testing Vs. Structural Testing – Code Functional Testing – Coverage and Control Flow Graphs – Covering Code Logic – Paths – Code Complexity Testing – Additional White Box Testing Approaches.

#### UNIT III LEVELS OF TESTING

9

The Need for Levels of Testing – Unit Test – Unit Test Planning – Designing the Unit Tests – The Test Harness – Running the Unit Tests and Recording Results – Integration Tests – Designing Integration Tests – Integration Test Planning – Scenario Testing – Defect Bash Elimination System Testing – Acceptance Testing – Performance Testing – Regression Testing – Internationalization Testing – Ad Hoc Testing – Alpha, Beta Tests – Testing Object Oriented Systems – Usability and Accessibility Testing – Configuration Testing – Compatibility Testing – Testing the Documentation – Website Testing.

#### UNIT IV TEST MANAGEMENT

9

People and Organizational Issues in Testing – Organization Structures for Testing Teams – Testing Services – Test Planning – Test Plan Components – Test Plan Attachments – Locating Test Items – Test Management – Test Process – Reporting Test Results – Introducing the Test Specialist – Skills Needed by a Test Specialist – Building a Testing Group- The Structure of Testing Group - The Technical Training Program.

# UNITY TEST AUTOMATION

9

Software Test Automation – Skills needed for Automation – Scope of Automation – Design and Architecture for Automation – Requirements for a Test Tool – Challenges in Automation – Test Metrics and Measurements – Project, Progress and Productivity Metrics.

**TOTAL: 45 PERIODS** 

#### TEXT BOOKS:

- 1. Srinivasan Desikan and Gopalaswamy Ramesh, "Software Testing Principles and Practices", Pearson Education, 2006.
- 2. Ron Patton, "Software Testing Second Edition", Sams Publishing, Pearson Education, 2007.

#### REFERENCES:

- 1. Ilene Burnstein, "Practical Software Testing", Springer International Edition, 2003.
- 2. Edward Kit, "Software Testing in the Real World Improving the Process", Pearson Education, 1995.
- 3. Boris Beizer, "Software Testing Techniques" 2<sup>nd</sup> Edition, Van Nostrand Reinhold, New York, 1990.
- 4. Aditya P. Mathur "Foundations of Software Testing Fundamental Algorithms and Techniques", Dorling Kindersley (India) Pvt. Ltd., Pearson Education, 2008.
- 5. Naresh chauhan-software testing principles and practices,2nd edition,oxford University Press, 2017.

#### **WEB REFERENCES:**

1. https://nptel.ac.in/courses/106/105/106105150/

#### ONLINE RESOURCES:

- 1. https://www.javatpoint.com/software-testing-tutorial
- 2. https://www.toolsqa.com/software-testing-tutorial/

#### **OUTCOMES:**

# $Upon\,completion\,of\,the\,course, the\,student\,should\,be\,able\,to$

- 1. Understand about the Software Testing Principles and Defect Classes (K2)
- 2. Apply test cases suitable for software development for different domains(K3)
- 3. Discuss the various Levels of Testing (K2)
- 4. Identify suitable tests to be carried out.(K2)
- 5. Discuss the concepts of Test plan and its skill set(K2)
- 6. Apply automatic testing tools and discuss the various test metrics and measurements.(K3)

# CO-PO, PSO MAPPING:

	P01	P02	PO3	P04	PO5	P06	P07	P08	PO9	PO10	P011	PO12	PSO1	PSO2
CO1	2	1	-	-	-	-	-	-	1	-	2	-	2	3
CO2	2	3	3	-	-	-	-	-	2	-	1	-	3	3
CO3	2	3	3	-	-	-	-	-	3	-	1	2	3	3
CO4	2	3	3	-	-	-	-	-	3	-	3	3	3	3
CO5	-	2	1	1	1	1	1	1	2	-	2	1	3	3
C06	3	2	2	-	-	-	-	-	1	2	2	2	3	3

# **PROFESSIONAL ELECTIVES - I**

20ITEL706	COMPUTER GRAPHICS AND MULTIMEDIA	L	Т	Р	С	]
SDG NO. 4 & 9	COMPOTER GRAPHICS AND MOLTIMEDIA	3	0	0	3	]

# **OBJECTIVES:**

- To gain knowledge about Graphics Hardware Devices and Software used
- To understand the 2D/3D Graphics and their Transformations
- To get knowledge about various Object representation methods and Visible Surface Detection methods
- To study the Multimedia concepts and various I/O technologies

#### UNIT I OUTPUT PRIMITIVES AND 2D GRAPHICS

9

Graphics Devices- Line – Curve and Ellipse Drawing Algorithms – Examples – Applications – Attributes – Input Techniques - 2D Geometric Transformations – 2D Clipping And Viewing.

# **UNITII 3D GRAPHICS**

9

3D Geometric and Modeling Transformations – Translation - Rotation - Scaling- Composite Transformations - 3D Viewing – Viewing Pipeline - Viewing Coordinates - Projections - Clipping - Visible Surface Detection Methods.

# UNIT III ILLUMINATION, COLOR MODELS AND ANIMATION

9

Light Sources - Basic Illumination Models - Halftone Patterns and Dithering Techniques- Properties of Light - Standard Primaries and Chromaticity Diagram; Intuitive Colour Concepts - RGB Colour Model - YIQ Colour Model -

CMY Colour Model - HSV Colour Model - HLS Colour Model - Colour Selection-Virtual Reality - Animation.

# UNIT IV MULTIMEDIA SYSTEMS DESIGN AND FILE HANDLING 9

Multimedia Basics – Multimedia Applications – Multimedia System Architecture - Defining Objects for Multimedia Systems – Multimedia Data Interface Standards – Multimedia Databases - Compression and Decompression – Data and File Format Standards – Digital Voice and Audio – Video Image and Animation – Full Motion Video – Storage and Retrieval Technologies.

#### UNIT V HYPERMEDIA

9

Multimedia Authoring and User Interface - Hypermedia Messaging - Mobile Messaging - Hypermedia Message Component - Creating Hypermedia Message - Integrated Multimedia Message Standards - Integrated Document Management - Distributed Multimedia Systems - Case Study: Blender Graphics - Blender Fundamentals - Drawing Basic Shapes - Modelling - Shading & Textures

# **TOTAL: 45 PERIODS**

#### TEXT BOOKS:

- Donald Hearn and Pauline Baker M, "Computer Graphics", Prentice Hall, New Delhi, 2007
- Andleigh, P. K and KiranThakrar, "Multimedia Systems and Design", PHI, 2003.

#### REFERENCES:

- 1. Judith Jeffcoate, "Multimedia in practice: Technology and Applications", PHI, 1998.
- 2. Foley, Vandam, Feiner and Hughes, "Computer Graphics: Principles and Practice", 2nd Edition, Pearson Education, 2003.
- 3. Jeffrey McConnell, "Computer Graphics: Theory into Practice", Jones and Bartlett Publishers, 2006.
- 4. Hill FS Jr., "Computer Graphics", Maxwell Macmillan, 1990.
- Peter Shirley, Michael Ashikhmin, Michael Gleicher, Stephen R Marschner, Erik Reinhard, KelvinSung, and AK Peters, "Fundamentals of Computer Graphics", CRC Press, 2010.
- 6. William M. Newman and Robert F.Sproull, "Principles of Interactive Computer Graphics", McGraw Hill 1978.

#### **WEB REFERENCES:**

- 1. https://www.blender.org/support/tutorials
- 2. http://www.doc.ic.ac.uk/~dfg/graphics/graphics.html
- 3. http://www.nptelvideos.in/2012/11/computer-graphics.html
- 4. http://cs.wellesley.edu/~cs110/lectures/M01-color/graphics.pdf

#### **ONLINE RESOURCES:**

- 1. www.scratchapixel.com
- 2. http://dl.finebook.ir/book/9e/11032.pdf
- 3. https://www.blender.org/support/tutorials
- 4. https://ocw.mit.edu/courses/electrical-engineering-and-computer-science/6-837-computer-graphics-fall-2012/download-course-materials

#### **OUTCOMES:**

# Upon completion of the course, the student should be able to

- Understand the concept of various Output Primitives, Illumination and Color Models (K2)
- 2. Demonstrate 2D transformations, viewing and clipping techniques (K3)
- 3. Illustrate various 3D Object representations, transformations, Projections and detect the Visible surfaces. (K3)
- 4. Understand Multimedia System Architecture, Data Interface standards and Databases (K2)
- 5. Interpret various Multimedia design and File Formats. (K2)
- 6. Demonstrate basic 3D Scenes using Blender Graphics in hypermedia messages. (K3)

# CO-PO, PSO MAPPING:

	P01	PO2	PO3	PO4	PO5	P06	P07	P08	PO9	PO10	P011	PO12	PSO1	PSO2
CO1	2	-	-	-	-	-	-	-	-	-	-	-	-	-
CO2	2	2	-	-	-	-	-	-	-	-	-	-	-	-
CO3	1	2	-	-	-	2	-	-	1	1	-	1	-	-
CO4	-	-	-	-	-	-	-	-	2	2	1	2	-	1
CO5	-	-	1	-	-	-	-	-	2	2	1	2	-	1
C06	-	1	1	-	2	1	2	-	2	2	1	2	1	2

# **PROFESSIONAL ELECTIVES - I**

20ITEL702	WIRELESS ADHOC AND SENSOR	L	Т	Р	С
SDG NO. 4,7&9	NETWORKS	3	0	0	3

# **OBJECTIVES:**

- To introduce the concepts of Ad Hoc network
- To address the MAC protocol and its issues
- To explain the knowledge about Routing protocol and Transport layer
- To comprehend the concepts of WSN Routing and QoS

# UNIT I INTRODUCTION

9

Fundamentals of Wireless Communication Technology - The Electromagnetic Spectrum - Radio Propagation Mechanisms - Characteristics of the Wireless Channel Mobile Ad Hoc Networks (MANETs) - Wireless Sensor Networks (WSNs): Concepts and Architectures - Applications of Ad Hoc and Sensor Networks - Design Challenges in Ad Hoc and Sensor Networks.

# UNIT II MAC PROTOCOLS FOR ADHOC WIRELESS NETWORKS 9

Issues in Designing a MAC Protocol - Issues in Designing a MAC Protocol for Ad Hoc Wireless Networks - Design Goals of a MAC Protocol for Ad Hoc Wireless Networks - Classification of MAC Protocols - Contention Based Protocols - Contention Based Protocols with Reservation Mechanisms - Contention Based Protocols with Scheduling Mechanisms - Multi Channel MAC-IEEE 802.11.

# UNIT III ROUTING PROTOCOLS AND TRANSPORT LAYER IN AD HOC WIRELESS NETWORK

9

Routing Protocol: Issues in Designing a Routing Protocol for Ad Hoc Networks - Classification- Proactive Routing - Reactive Routing (On-Demand)-Hybridrouting-Transport Layer Protocol for Ad Hoc Networks - Design Goals of a Transport Layer Protocol for Ad Hoc Wireless Networks - Classification of Transport Layer Solutions - TCP over Ad Hoc Wireless - Network Security - Security in Ad Hoc Wireless Networks - Network Security Requirements

# UNIT IV WIRELESS SENSOR NETWORKS AND MAC PROTOCOLS 9

Single Node Architecture: Hardware and Software Components of a Sensor Node - WSN Network Architecture: Typical Network Architectures - Data Relaying and Aggregation Strategies - MAC Layer Protocols: Self-Organizing - Hybrid TDMA/FDMA and CSMA based MAC -IEEE 802.15.4.



# UNIT V WSN ROUTING, LOCALIZATION AND QoS

9

Issues in WSN Routing – OLSR - Localization – Indoor and Sensor Network Localization - Absolute and Relative Localization- Triangulation- QoS in WSN-Energy Efficient Design–Synchronization.

**TOTAL: 45 PERIODS** 

#### TEXT BOOKS:

- 1. C. Siva Ram Murthy, and B. S. Manoj, "Ad Hoc Wireless Networks: Architectures and Protocols", Pearson Education, 2008.
- 2. Labiod. H, "Wireless Ad Hoc and Sensor Networks", Wiley, 2008.

#### REFERENCES:

- Carlos De MoraisCordeiro, Dharma PrakashAgrawal "Ad Hoc & Sensor Networks: Theory and Applications", World Scientific Publishing Company, 2<sup>nd</sup> edition, 2011.
- 2. Holger Karl and Andreas Willig "Protocols and Architectures for Wireless Sensor Networks", Wiley, 2005 .
- 3. Kazem Sohraby, Daniel Minoli & Taieb Znati, "Wireless Sensor Networks Technology, Protocols and Application", John Wiley, 2007.
- 4. Li, X, "Wireless Ad Hoc and Sensor Networks: Theory and Applications", Cambridge University Press, 2008.

#### WEB REFERENCES:

- 1. www.wirelessnetworksonline.com
- 2. www.securityinwireless.com
- 3. www.ida.liu.se/~petel71/SN/lecture-notes/sn.pdf

#### ONLINE RESOURCES:

- 1. https://nptel.ac.in/courses/106105160/
- https://www.classcentral.com/course/swayam-wireless-ad-hoc-and-sensor-networks-7888

### OUTCOMES:

# Upon completion of the course, the student should be able to

- 1. Understand the fundamental concepts and applications of Ad Hoc and wireless sensor networks. (K1)
- 2. Explain the MAC protocol of Ad Hoc networks. (K2)
- 3. Explain Routing protocols for Ad Hoc Wireless networks with respect to TCP design issues. (K3)
- 4. Explain the concepts of Network architecture and MAC layer protocol for WSN in different scenarios. (K3)

- 5. Explore the WSN routing issues by considering QoS measurements. (K3)
- 6. Apply Routing protocols in the different scenarios of WSN and compare the performance metrics. (K3)

# CO-PO, PSO MAPPING:

	P01	PO2	PO3	P04	PO5	P06	P07	P08	PO9	PO10	P011	PO12	PSO1	PSO2
CO1	3	2	2	1	-	1	-	-	-	-	1	1	3	1
CO2	3	2	2	1	1	2	-	-	-	-	2	1	3	1
CO3	3	2	2	2	1	1	-	-	-	-	1	1	3	1
CO4	3	2	2	2	1	2	-	-	-	-	1	1	3	1
CO5	3	2	2	2	1	1	-	-	-	-	1	1	3	1
CO6	3	3	2	3	1	2	-	-	-	-	1	1	3	1

# **PROFESSIONAL ELECTIVES - I**

20ITEL804	DIGITAL IMAGE PROCESSING	L	Т	Р	C	
SDG NO. 4 & 9	DIGITAL IMAGE PROCESSING	3	0	0	3	

# **OBJECTIVES:**

- To get exposed to simple Image Enhancement techniques in Spatial and Frequency domain
- To learn concepts of Degradation function and Restoration techniques
- $\bullet \ \ To \ study \ the \ Image \ Segmentation \ and \ Representation \ techniques$
- $\bullet \ \ To become familiar with Image Compression and Recognition methods$

#### UNIT I DIGITAL IMAGE FUNDAMENTALS

9

Steps in Digital Image Processing – Components – Elements of Visual Perception – Image Sensing and Acquisition – Image Sampling and Quantization – Relationships Between Pixels - Color Image Fundamentals - RGB - HSI Models - Two Dimensional Mathematical Preliminaries - 2D transforms - DFT - DCT.

#### UNIT II IMAGE ENHANCEMENT

9

Spatial Domain: Gray Level Transformations – Histogram Processing – Basics of Spatial Filtering – Smoothing and Sharpening Spatial Filtering - Frequency Domain: Introduction to Fourier Transform – Smoothing and Sharpening Frequency Domain Filters – Ideal - Butterworth and Gaussian Filters - Homomorphic Filtering - Color Image Enhancement.

#### UNIT III IMAGE RESTORATION

Image Restoration - Degradation Model - Properties - Noise Models - Mean Filters - Order Statistics - Adaptive Filters - Band Reject Filters - Band Pass Filters - Notch Filters - Optimum Notch Filtering - Inverse Filtering - Wiener Filtering.

#### UNIT IV IMAGE SEGMENTATION

9

9

Edge Detection - Edge Linking Via Hough Transform - Thresholding - Region Based Segmentation - Region Growing - Region Splitting and Merging - Morphological Processing - Erosion and Dilation - Segmentation by Morphological Watersheds - Basic Concepts - Dam Construction - Watershed Segmentation Algorithm.

#### UNIT V IMAGE COMPRESSION AND RECOGNITION

9

Need For Data Compression - Huffman - Run Length Encoding - Shift Codes - Arithmetic Coding - JPEG Standard - MPEG - Boundary Representation - Boundary Description - Fourier Descriptor - Regional Descriptors - Topological Feature, Texture - Patterns and Pattern Classes - Recognition Based on Matching.

#### **TOTAL: 45 PERIODS**

#### **TEXT BOOKS:**

- 1. Rafael C. Gonzalez, Richard E. Woods, "Digital Image Processing", Pearson, Third Edition, 2010.
- 2. Anil K. Jain, "Fundamentals of Digital Image Processing", Pearson, 2002

#### REFERENCES:

- 1. Kenneth R. Castleman, "Digital Image Processing", Pearson, 2006.
- 2. Rafael C. Gonzalez, Richard E. Woods, Steven Eddins, "Digital Image Processing using MATLAB", Pearson Education, Inc., 2011.
- 3. D.E. Dudgeon and RM. Mersereau, "Multidimensional Digital Signal Processing", Prentice Hall Professional Technical Reference, 1990
- 4. Wlliam K. Pratt, "Digital Image Processing", John Wiley, New York, 2002
- 5. Milan Sonka, Vaclav Hlavac, Roger Boyle, "Image Processing, Analysis, and Machine Vision", Fourth Edition, Cengage Learning, 2013.
- $6. \hspace{0.5cm} S. Sridhar, "Digital Image Processing", Oxford University Press, 2016. \\$

#### WEB REFERENCES:

- 1. https://www.geeksforgeeks.org/digital-image-processing-basics/
- https://towardsdatascience.com/introduction-to-imagesc9c7abe6bfd2

#### **OUTCOMES:**

# Upon completion of the course, the student should be able to

- 1. Summarize the fundamentals of Digital Image Processing (K2)
- 2. Use spatial domain and frequency domain filters for Image Enhancement (K3)
- 3. Distinguish all the image restoration methods (K2)
- 4. Demonstrate various image segmentation algorithms (K3)
- 5. Interpret various image compression and recognition techniques (K3)
- 6. Experiment the real world images with all the digital image processing techniques (K3)

## CO-PO, PSO MAPPING:

	P01	P02	PO3	P04	P05	P06	P07	P08	P09	PO10	P011	PO12	PSO1	PSO2
CO1	2	1	-	-	-	-	-	-	1	1	-	1	1	1
CO2	3	2	1	-	-	-	-	-	-	1	-	1	1	2
CO3	2	1	-	-	-	-	-	-	-	-	1	1	1	1
CO4	3	2	1	-	-	-	-	-	-	-	-	1	1	2
CO5	3	2	1	-	-	-	-	-	-	-	-	1	1	2
C06	3	2	1	-	1	-	-	1	-	1	1	1	1	2

# **PROFESSIONAL ELECTIVES - I**

20ITEL709	INTERNET OF THINGS	L	Т	Р	С	
SDG NO. 4,9,11&12	INTERNET OF THINGS	3	0	0	3	

# **OBJECTIVES:**

- To understand Smart Objects, IoT Architectures and IoT protocols
- To build simple IoT Systems using Arduino and Raspberry Pi
- To understand Data Analytics and Cloud in the context of IoT
- To develop IoT infrastructure for popular applications

#### UNIT I FUNDAMENTALS OF INTERNET OF THINGS

9

Evolution of Internet of Things - Enabling Technologies – IoT Architectures: oneM2M - IoT World Forum (IoTWF) and Alternative IoT models – Simplified IoT Architecture and Core IoT Functional Stack - Fog, Edge and Cloud in IoT – Functional Blocks of an IoT Ecosystem – Sensors - Actuators - Smart Objects and Connecting Smart Objects.

#### UNIT II IOT PROTOCOLS

9

IoT Access Technologies - Physical and MAC Layers - Topology and Security of IEEE 802.15.4,802.15.4g, 802.15.4e, 1901.2a, 802.11ah and LoRaWAN - Network Layer - IP Versions - Constrained Nodes and Constrained Networks - Optimizing IP for IoT - From 6LoWPAN to 6Lo - Routing Over Low Power and Lossy Networks - Application Transport Methods - Supervisory Control and Data Acquisition - Application Layer Protocols - CoAP and MQTT.

#### UNIT III DESIGN AND DEVELOPMENT

9

Design Methodology - Embedded Computing Logic - Microcontroller - System on Chips - IoT System Building Blocks - Arduino - Board Details - IDE Programming - Raspberry Pi - Interfaces and Raspberry Pi with Python Programming.

# UNIT IV DATA ANALYTICS AND SUPPORTING SERVICES

9

Structured Vs Unstructured Data and Data in Motion Vs Data in Rest – Role of Machine Learning – No SQL Databases – Hadoop Ecosystem – Apache Kafka, Apache Spark – Edge Streaming Analytics and Network Analytics – Xively Cloud for IoT, Python Web Application Framework – Django – AWS for IoT – System Management with NETCONF-YANG

# UNIT V CASE STUDIES/INDUSTRIAL APPLICATIONS

9

Cisco IoT System - IBM Watson IoT Platform - Manufacturing - Converged Plantwide Ethernet Model (CPwE) - Power Utility Industry - GridBlocks Reference Model - Smart and Connected Cities - Layered Architecture - Smart Lighting - Smart Parking Architecture and Smart Traffic Control

**TOTAL: 45 PERIODS** 

#### TEXT BOOK:

- 1. David Hanes, Gonzalo Salgueiro, Patrick Grossetete, Rob Barton and Jerome Henry, "IoT Fundamentals: Networking Technologies, Protocols and Use Cases for Internet of Things", Cisco Press, 2017.
- 2. Rajkamal,"Internet of Things: Architecture, Design Principles And Applications",McGraw Hill HigherEducation, 2017.

#### REFERENCES:

- 1. ArshdeepBahga, VijayMadisetti, "Internet of Things A Hands-on approach", Universities Press, 2011.
- 2. Olivier Hersent, David Boswarthick, Omar Elloumi, "The Internet of Things Key Applications and Protocols", Wiley, 2012.
- 3. Jan Holler, Vlasios Tsiatsis, Catherine Mulligan, Stamatis, Karnouskos, Stefan Avesand and David Boyle, "From Machine-to-Machine to the

- Internet of Things and Introduction to a New Age of Intelligence", Elsevier, 2014.
- 4. Dieter Uckelmann, Mark Harrison, Michahelles, Florian (Eds), "Architecting the Internet of Things", Springer, 2011.
- 5. Michael Margolis, Arduino Cookbook, "Recipes to Begin, Expand and Enhance Your Projects, 2<sup>nd</sup> Edition, O'Reilly Media, 2011.

#### WEB REFERENCES:

- https://www.arenasolutions.com/blog/10-valuable-iot-web-resources/
- 2. https://nevonprojects.com/iot-projects/
- 3. https://www.skyfilabs.com/blog/list-of-latest-iot-projects-for-engineering-students

# **ONLINE RESOURCES:**

- https://www.arenasolutions.com/blog/10-valuable-iot-web-resources/
- 2. https://nevonprojects.com/iot-projects/

#### **OUTCOMES:**

# Upon completion of the course, the student should be able to

- 1. Interpret the concept of IoT, its Components and its architecture.(K2)
- 2. Learn the design methods of various protocols.(K2)
- 3. Build the design methodology for a IoT system using Raspberry. (K3)
- $4. \quad Apply the \, Data \, analytics \, and \, Support \, servicing \, tool \, related \, to \, IoT. (K3)$
- 5. Experiment the case study and application of IoT in real time scenario.(K3)
- 6. Illustrate the solutions for various distributed applications using the Big data technologies.(K3)

# **CO-PO,PSO MAPPING:**

	P01	PO2	PO3	P04	PO5	P06	P07	P08	PO9	PO10	PO11	PO12	PSO1	PSO2
CO1	2	3	1	2	1	0	0	0	0	0	2	3	2	2
CO2	2	3	1	2	1	0	0	0	0	0	2	3	2	2
CO3	3	2	3	0	3	0	0	0	0	0	2	1	3	3
CO4	2	3	2	3	2	0	0	0	0	0	1	1	3	3
CO5	2	3	3	3	2	2	2	2	1	2	1	2	3	3
CO6	2	3	3	3	3	2	3	2	1	2	1	2	3	3

# PROFESSIONAL ELECTIVES - I

20MGEL501	INTELLECTUAL PROPERTY RIGHTS	L	Т	Р	С
SDG NO. 4,8,9,12	INTELLECTUAL PROPERTY RIGHTS	3	0	0	3

# **OBJECTIVES:**

- To get an introductory insight about the IPR in national and international context.
- To understand the procedures for IPR, registration and its eforcement.

#### UNITIINTRODUCTION

9

Intellectual property: Introduction, Meaning, Nature and significance types of intellectual property, importance of intellectual property rights, Protection of human innovations by IPR such as Patents, Trademarks, Copyright, Industrial Designs Geographical Indications, and Trade Secrets

#### **UNIT II AGREEMENTS AND TREATIES**

9

International Treaties and Conventions on IPRs, TRIPS Agreement, PCT Agreement, Patent Act of India, General agreement on trade and tariff (GATT), Ben convention, Rome convention, Role of WTO and WIPO

UNIT III PATENTS 9

Concept of Patent – Historical view of Patent system in India and International Scenario, patent searching process, ownership rights and transfer, compulsory licenses, Procedure for filing of patents, Grants of patent , Benchmarks for patentability of inventions, Recent key changes and development.

#### UNIT IV TRADEMARKS AND COPYRIGHTS

9

Concept of Trademarks and copyrights – Rationale behind the protection-Purpose, function and acquisition, ownership issues, Procedure for Registration, Industrial design and integrated circuits, protection of geographical indications and plant varieties, Recent Trends in copyrights and Trademark., Trade secrets -liability for misappropriations of trade secrets

#### UNIT V LEGAL ASPECTS AND NEW DEVELOPMENTS

9

Infringements of patents- Criteria of Infringement - Modes of Infringement-remedies and modification Protection against unfair competition, enforcement of intellectual property rights, Intellectual property audits, New developments of intellectual property, Impact of international instruments

relating to the protection of intellectual properties Future of IPR in National and International levels.

**TOTAL: 45 PERIODS** 

#### **TEXT BOOKS:**

- 1. S.V. Satarkar, Intellectual Property Rights and Copy Rights, Ess Ess Publications, New Delhi, 2002.
- 2. V. Scople Vinod, Managing Intellectual Property, Prentice Hall of India pvt Ltd, 2012
- 3. P.Narayanan, Intellectual property rights Eastern law house-2018 3rd Edition (revised and updated)
- 4. Deborah, E. Bouchoux, Intellectual property right, Cengage learning-2018 5th Edition

#### REFERENCES

- Sterling, J. L. A., World copyright law, (2008) 3rd Edition, London, Sweet & Maxwell
- 2. GP Reddy, Intellectual property rights & other laws, Gogia law agency
- 3. Barrett, Margreth, Intellectual Property, (2009) 3rd Edition, New York Aspen publishers
- 4. Inventing the Future: An introduction to Patents for small and medium sized Enterprises; WIPO publication
- 5. Cornish, William Intellectual Property: Patents, Copyright, Trademarks and allied rights, (2010) 7th Edition, London Sweet & Maxwell.
- 6. Kankanala and Kalyan.C: Indian Patent Law and Practice (2010), India, Oxford University Press

#### WEB RESOURCES:

- 1. https://www.wipo.int/edocs/lexdocs/laws/en/ws/ws020en.pdf
- 2. http://caaa.in/Image/34\_Hb\_on\_IPR.pdf
- 3. http://www.ipindia.nic.in/patents.htm
- 4. http://www.ipindia.nic.in/trade-marks.htm
- 5. https://assets.publishing.service.gov.uk/government/uploads/system/uploads/attachment\_data/file/627956/IP-Rights-in-India.pdf
- 6. https://economictimes.indiatimes.com/small-biz/resources/startup-handbook/intellectual-property-rights- registration/articleshow/ 59126802.cms?from=mdr

#### ONLINE RESOURCES:

- 1. https://www.coursera.org/learn/introduction-intellectual-property
- 2. https://www.edx.org/course/intellectual-property-law-and-policy-part-1
- 3. https://www.classcentral.com/tag/intellectual-property
- 4. https://swayam.gov.in/nd1\_noc19\_mg58/preview

# **OUTCOMES:**

# Upon completion of the course, the students will be able to:

- 1 Describe the concepts of Intellectual property rights. (K2)
- 2 Explain the agreements and treaties of Intellectual property rights. (K2)
- 3 Identify the needs and avenues for patents. (K2)
- 4 Discuss the necessity of Trade marks and Copy rights. (K2)
- 5 Explain the legal context and developments of Intellectual property rights. (K2)

# CO - PO, PSO MAPPING

	P01	PO2	PO3	PO4	PO5	PO6	P07	PO8	PO9	PO10	P011	PO12	PSO1	PSO2
CO1	1	1	1	-	1	1	1	1	1	-	-	1	2	1
CO2	3	1	3	1	2	-	1	1	-	-	-	1	2	1
CO3	1	1	2	2	2	-	1	1	-	-	-	1	1	1
CO4	2	1	1	2	2	1	1	1	1	-	1	1	1	2
CO5	1	1	1	2	2	2	1	1	1	-	1	1	2	2

# **PROFESSIONAL ELECTIVES - II**

20CSEL601	SOFTWARE PROJECT MANAGEMENT	L	Т	Р	С
SDG NO. 4	SOFTWARE PROJECT MANAGEMENT	3	0	0	3

# **OBJECTIVES:**

- To understand the Software Project Planning and Evaluation techniques
- To plan and manage projects at each stage of the Software Development Life Cycle (SDLC)
- To learn about the Activity Planning and Risk management principles
- To manage Software Projects and control Software deliverables

# UNIT I PROJECT EVALUATION AND PROJECT PLANNING

9

Importance of Software Project Management – Activities - Methodologies – Categorization of Software Projects – Setting Objectives – Management Principles – Management Control – Project Portfolio Management – Cost-Benefit Evaluation Technology – Risk Evaluation – Strategic Program Management – Stepwise Project Planning.

# UNIT II PROJECT LIFE CYCLE AND EFFORT ESTIMATION

9

Software Process and Process Models – Choice of Process Models - Rapid Application Development – Agile Methods – Dynamic System Development Method – Extreme Programming– Managing Interactive Processes – Basics of Software Estimation – Effort and Cost Estimation Techniques – COSMIC Full Function Points - COCOMO II - a Parametric Productivity Model.

#### UNIT III ACTIVITY PLANNING AND RISK MANAGEMENT

9

Objectives of Activity Planning – Project Schedules – Activities – Sequencing and Scheduling – Network Planning Models – Formulating Network Model – Forward Pass & Backward Pass Techniques – Critical Path (CPM) Method – Risk Identification – Assessment – Risk Planning –Risk Management – PERT Technique – Monte Carlo Simulation – Resource Allocation – Creation of Critical paths – Cost Schedules.

#### UNIT IV PROJECT MANAGEMENT AND CONTROL

9

Framework for Management and Control – Collection of Data – Visualizing Progress – Cost Monitoring – Earned Value Analysis – Prioritizing Monitoring – Project Tracking – Change Control – Software Configuration Management – Managing Contracts – Contract Management.



# UNIT V STAFFING IN SOFTWARE PROJECTS

Managing People – Organizational Behavior – Best Methods of Staff Selection – Motivation – The Oldham – Hackman Job Characteristic Model – Stress – Health and Safety – Ethical and Professional Concerns – Working in Teams – Decision Making – Organizational Structures – Dispersed and Virtual Teams – Communications Genres – Communication Plans – Leadership.

TOTAL: 45 PERIODS

#### **TEXT BOOKS:**

- 1. Bob Hughes, Mike Cotterell and Rajib Mall, "Software Project Management", Tata McGraw Hill, New Delhi, Fifth Edition, 2012.
- 2. Robert K. Wysocki, "Effective Software Project Management", Wiley Publication, 2011."

#### REFERENCES:

- 1. Walker Royce, "Software Project Management", Addison-Wesley, 1998.
- 2. Gopalaswamy Ramesh, "Managing Global Software Projects", McGraw Hill Education (India), Fourteenth Reprint 2013.
- 3. Royce, "Software Project Management", Pearson Education, 1999.
- 4. Jalote, "Software Project Manangement in Practive", Pearson Education, 2002.
- 5. Shailesh Mehta, "Project Management and Tools & Technologies An overview", SPD First Edition, 2017

#### **WEB REFERENCES:**

- 1. https://swayam.gov.in/nd2\_cec20\_mg07/preview
- $2. \quad https://online courses.nptel.ac.in/noc19\_cs70/preview$

#### **ONLINE RESOURCES:**

- 1. https://www.edx.org/learn/project-management
- 2. https://opentextbc.ca/projectmanagement/chapter/chapter-16-risk-management-planning-project-management/

#### **OUTCOMES:**

# Upon completion of the course, the students should be able to

- Understand Project Management principles while developing software. (K2)
- 2. Gain extensive knowledge about the basic project management concepts, framework and the process models. (K3)
- 3. Obtain adequate knowledge about software process models and software effort estimation techniques. (K3)
- 4. Estimate the risks involved in various project activities. (K3)

- 5. Define the checkpoints, project reporting structure, project progress and tracking mechanisms using project management principles (K1)
- 6. Learn the staff selection process and the issues related to people management and determine an appropriate project management approach through an evaluation of the business context and scope of the project.(K3)

## CO-PO, PSO MAPPING:

	P01	P02	PO3	P04	P05	P06	P07	P08	PO9	PO10	P011	PO12	PSO1	PSO2
CO1	3	3	3	1	-	-	-	-	1	1	2	2	3	2
CO2	3	3	3	1	-	-	-	-	1	1	2	2	3	2
CO3	3	3	3	2	-	-	-	-	2	2	2	2	3	2
CO4	3	3	3	2	2	-	-	-	2	2	2	2	3	2
CO5	3	3	3	2	2	-	-	-	2	3	2	2	3	2
C06	3	3	3	1	1	-	-	-	2	3	3	3	2	2

# **PROFESSIONAL ELECTIVES - II**

20CSEL602	DIGITAL FORENSICS	L	Т	Р	C	
SDG NO. 4	DIGITAL FORENSICS	3	0	0	3	

# **OBJECTIVES:**

- To learn the fundamental concepts of forensic science
- To understand the application of forensic science principles to digital evidence examinations.
- To articulate the steps of the forensic process as applied to digital evidence
- To analyze and validate the computer forensics data

# UNIT I INTRODUCTION

9

Introduction - Digital Forensics - Digital Evidence - Increasing Awareness of Digital Evidence - Digital Forensics: Past, Present, and Future - Principles - Challenging Aspects of Digital Evidence - Cyber trail - Language of Computer Crime Investigation - Role of Computers in Crime

#### UNIT II EVIDENCE AND INVESTIGATIONS

9

Evidence in the Courtroom - Duty of Experts - Admissibility - Levels of Certainty in Digital Forensics - Direct versus circumstantial evidence -Scientific Evidence - Presenting Digital Evidence - Conducting Digital



Investigations - Digital Investigation Process Models - Scaffolding for Digital Investigations - Applying the Scientific Method in Digital Investigations - Investigative Scenario - Security Breach

#### UNIT III DISK AND FILE SYSTEM ANALYSIS

9

Imaging- Internet Artifacts- Browser & Mail Artifacts- File Analysis- Image-Audio- Video- Archives- Documents- Graphical Investigation Environments-PyFLAG- Fiwalk- Forensic Ballistics and Photography- Face, Iris and Fingerprint Recognition.

# UNITIV LAWS AND ACTS

9

Laws and Ethics- Digital Evidence Controls- Evidence Handling Procedures-Basics of Indian Evidence- ACT IPC and CrPC - Electronic Communication Privacy ACT- Legal Policies.

# UNITY NETWORK FORENSICS

9

Network Basics for Digital Investigators- Applying Forensic Science to Networks- Digital Evidence on the Internet- Digital Evidence on Physical and Data-Link Layers- Digital Evidence at the Network and Transport Layers

**TOTAL: 45 PERIODS** 

#### **TEXT BOOKS:**

- 1. Eoghan Casey ,"Digital Evidence and Computer Crime, Forensic Science, Computers, and the Internet", Elsevier, 3rd Edition, 2011
- 2. Elsevier, 3rd Edition, 2011"Handbook of Digital Forensics and Investigation", Elsevier Publication, 2010

#### REFERENCES:

- 1. Adrian Farrel," The Internet And Its Protocols", Elsevier Publications, 2011.
- 2. Cory Altheide and Harlan Carvey,"Digital Forensics with Open Source Tools" Elsevier publication, 3rd Edition, April 2011.
- 3. Kevin Mandia, Chris Prosise, Matt Pepe,"Incident Response and Computer Forensics", TataMcGraw Hill, New Delhi, 2006.
- 4. Nelson Phillips and Enfinger Steuart, "Computer Forensics and Investigations", Cengage Learning, New Delhi, 2009
- 5. Robert M Slade," Software Forensics", Tata McGraw Hill, New Delhi, 2005.

#### **WEB REFERENCES:**

- 1. https://www.forensicnotes.com/dfir-articles-software/
- 2. https://www.ncjrs.gov/app/publications/alphalist.aspx.

#### ONLINE RESOURCES:

- 1. https://resources.infosecinstitute.com/category/computerforensics/introduction/online-resources/#gref.
- 2. https://www.classcentral.com/course/edx-computer-forensics-7857

# **OUTCOMES:**

# On completion of this laboratory course, the student should be able to

- 1. Understand the basics and Principles of digital forensics.(K2)
- 2. Apply the digital investigation process models to collect evidence. (K3)
- 3. Apply the Scientific Method in Digital Investigations.(K3)
- 4. Understand how to use the forensic concepts in an open platform.(K2)
- 5. Recall the Standard Operating Procedure.(K1)
- 6. Interpret the techniques and technologies in Network Forensics.(K2)

# CO-PO, PSO MAPPING:

	P01	P02	PO3	P04	P05	P06	P07	P08	P09	PO10	P011	PO12	PSO1	PSO2
CO1	3	3	3	2	3	-	-	2	3	3	2	3	3	3
CO2	3	3	3	2	3	-	-	2	3	3	3	3	3	3
CO3	3	3	3	2	3	-	-	2	3	3	3	3	3	3
CO4	3	3	3	2	3	-	-	2	3	3	2	3	3	3
CO5	3	3	3	-	3	-	2	2	3	3	1	3	3	3
CO6	3	3	3	2	2	-	-	-	3	3	-	3	3	2

# **PROFESSIONAL ELECTIVES - II**

20CSEL603	VIRTUALIZATION TECHNOLOGIES	L	Т	Р	C	
SDG NO. 4	VIRTUALIZATION TECHNOLOGIES	3	0	0	3	

# **OBJECTIVES:**

- $\bullet \ \ To \, acquire \, knowledge \, of \, Virtualization \, and \, its \, basic \, principles$
- $\bullet \ \ Ability to \ \ use commercial software for Virtualization$
- Ability to set up virtual networks, provisioning the memory, and I/O systems
- To apply the concepts of Virtualization techniques on applications

#### UNIT I INTRODUCTION

9

Overview: Why server virtualization –History and re-emergence – Classic virtual machines; VMware, VSphere, KVM, Xen; Taxonomy and basic principles, Architectures comparison - CPU virtualization -Privileged instructions handling - Hypervisor – Para virtualization. Hardware-assisted virtualization. Booting up. Time keeping. CPU scheduling. Commercial examples.

#### UNIT II MEMORY MANAGEMENT IN VIRTUALIZATION

9

Memory management in virtualization: Virtual Storage, partitioning –reclamation – ballooning. Memory sharing. OS-level virtualization –VMWare–Red Hat Enterprise Virtualization.

# UNIT III I/O VIRTUALIZATION

9

I/O virtualization: Virtualizing I/O devices -Monolithic model -virtual I/O server. Virtual networking -Tunneling -overlay networks. Commercial examples. Virtual storage: Granularity -Centralized and Distributed File system, system level, Blocks level.

# UNIT IV VIRTUALIZED COMPUTING

9

Virtualized computing: Virtual machine based distributed computing, Elastic cloud computing, clustering, Cold and hot migration. Commercial examples. Challenges and future trends.

#### UNITY APPLICATIONS

9

Applications: In distributed computing: Grid and Cloud, Virtual Machine Provisioning, Desktop Virtualization, Application Virtualization, Security for virtualized environments, Business Continuity in virtual environments.

TOTAL: 45 PERIODS

#### **TEXT BOOK:**

- 1. Jim Smith, Ravi Nair, Morgan, Kaufmann, "Virtual Machines: Versatile Platforms for Systems and Processes "(1st Ed): (2005).
- 2. "Applied Virtualization Technology Usage models for IT professionals and Software Developers" (1st Ed): Sean Campbell Intel Press (2006).

#### REFERENCES:

- 1. Robert P. Goldberg, Proc. "Architecture of Virtual Machines", Workshop on Virtual Computer Systems, Cambridge, MA, 1973, pp 74-112.
- 2. Gerald J. Popek, Robert P. Goldberg, "Formal Requirements for Virtualizable Third Generation Architectures", Communications of the

- ACM, 17(7), July 1974, pp 413-421.
- 3. Paul Barham, Boris Dragovic, Keir Fraser, Steven Hand, Tim Harris, Alex Ho, Rolf Neugebauer, Ian Pratt and Andrew Warfield -"Xen and the Art of Virtualization", Proceedings of the ACM Symposium on Operating Systems Principles (SOSP), October 2003.
- 4. William von Hagen, "Professional Xen Virtualization", Wrox Publications, January, 2008.
- 5. Amy Newman, Kenneth Hess, "Practical Virtualization Solutions: Virtualization from the Trenches", Prentice Hall, October 2009.

#### WEB REFERENCES:

- 1. www.xenproject.org
- 2. https://nptel.ac.in/courses/106/106/106106144/

#### **OUTCOMES:**

# Upon completion of the course, the student should be able to

- 1. Understand the basic concepts of server virtualization. (K2)
- 2. Recall the concepts of privileged instructions handling and hypervisor.(K1)
- 3. Understand the concepts of virtual networks, memory provisioning.(K2)
- 4. Define the concepts of Virtualized Computing.(K3)
- 5. Understand the concepts of I/O virtualization and Virtual Storage. (K2)
- 6. Apply the concepts of Virtualization techniques on applications. (K3)

# CO-PO, PSO MAPPING:

	P01	PO2	PO3	PO4	PO5	PO6	P07	PO8	PO9	PO10	P011	PO12	PSO1	PSO2
CO1	3	2	1	-	2	-	1	-	1	-	2	3	2	1
CO2	3	2	2	-	1	-	1	-	-	-	1	3	2	1
CO3	3	2	2	-	1	-	1	-	-	-	2	3	2	1
CO4	3	2	2	-	1	-	1	-	ı	1	1	3	2	1
CO5	3	2	1	1	2	1	1	1	1	1	2	3	2	1
CO6	3	2	2	-	1	-	1	2	2	2	2	3	2	1

# PROFESSIONAL ELECTIVES - II

20CSEL604	BIO INFORMATICS	L	Т	Р	С
SDG NO. 4 & 15	BIO INFORMATICS	3	0	0	3

## **OBJECTIVES:**

- To analyze the need for Bioinformatics Technologies
- To be familiar with the modeling techniques
- To learn microarray analysis
- To implement Pattern Matching and Visualization

#### UNIT I INTRODUCTION

9

Need for Bioinformatics Technologies – Overview of Bioinformatics Technologies - Structural Bioinformatics – Data Format and Processing – Secondary Resources and Applications – Role of Structural Bioinformatics - Biological Data Integration System.

#### UNIT II DATAWAREHOUSING AND DATAMINING IN BIOINFORMATICS 9

Bioinformatics Data – Data Warehousing Architecture – Data Quality – Biomedical Data Analysis – DNA Data Analysis – Protein Data Analysis – Machine Learning – Neural Network Architecture - Applications in Bioinformatics.

#### UNIT III MODELING FOR BIOINFORMATICS

9

Hidden Markov Modeling for Biological Data Analysis – Sequence Identification –Sequence Classification – Multiple Alignment Generation – Comparative Modeling – Protein Modeling – Genomic Modeling – Probabilistic Modeling – Bayesian Networks – Boolean Networks - Molecular Modeling – Computer Programs for Molecular Modeling.

#### UNIT IV PATTERN MATCHING AND VISUALIZATION

9

Gene Regulation – Motif Recognition – Motif Detection – Strategies for Motif Detection – Visualization – Fractal Analysis – DNA Walk Models – One Dimension – Two Dimension – Higher Dimension – Game Representation of Biological Sequences – DNA – Protein - Amino Acid Sequences.

#### UNIT V MICRO ARRAY ANALYSIS

9

Microarray Technology for Genome Expression Study – Image Analysis for Data Extraction – Preprocessing – Segmentation – Gridding – Spot Extraction – Normalization – Filtering – Cluster Analysis – Gene Network Analysis

-Scientific Data Management Systems - Cost Matrix - Evaluation Model - Benchmark - Tradeoffs.

**TOTAL: 45 PERIODS** 

#### **TEXT BOOKS:**

- 1. Yi-Ping Phoebe Chen (Ed), "BioInformatics Technologies", First Indian Reprint, Springer Verlag, 2007.
- 2. Jin Xiong, "Essential Bioinformatics", Cambridge University Press, 2012.

#### REFERENCES:

- 1. Bryan Bergeron, "Bio Informatics Computing", Second Edition, Pearson Education India, 2003.
- 2. Arthur M Lesk, "Introduction to Bioinformatics", Second Edition, Oxford University Press, 2005.
- 3. David W.Mount, "Bioinformatics: Sequence and Genome Analysis", Second Edition, Cold Spring Harbor Laboratory Press, U.S., 2004.
- 4. Andreas D. Baxevanis, B. F. Francis Ouellette, "Bioinformatics: A Practical Guide to the Analysis of Genes and Proteins", Second Edition, Wiley Interscience, 2001.
- 5. Mitchell L Model, "Bioinformatics Programming Using Python", O'Reilly Media, 2009.

#### **ONLINE RESOURCES:**

- 1. https://www.classcentral.com/subjects/bioinformatics
- 2. https://mooc-list.com/tags/bioinformatis?\_cf\_chi\_jschi\_tk
- 3. https://www.udemy.com/topic/bioinformatics/?utm\_source=adwords?

#### **OUTCOMES:**

# Upon completion of the course, the students should be able to

- 1. Understand the basic concepts of Bioinformatics and its significance in biological data analysis.(K2)
- 2. Describe the history, scope and importance of Bioinformatics and role of the internet in bioinformatics. (K1)
- 3. Elaborate the methods to characterize and manage the different types of biological data.(K2)
- 4. Discuss the classification of biological databases.(K1)
- 5. Explore the basics of sequence alignment and analysis. (K3)
- 6. Describe how bioinformatics methods can be used to relate sequence, structure and functions.(K3)

#### CO-PO, PSO MAPPING:

	P01	PO2	PO3	P04	PO5	PO6	P07	P08	PO9	PO10	P011	PO12	PSO1	PSO2
CO1	2	2	2	1	1	2	1	-	1	-	-	2	2	2
CO2	2	3	3	2	2	2	2	1	1	-	1	2	2	2
CO3	3	3	3	3	3	2	2	1	3	1	2	3	2	2
CO4	3	3	3	3	3	2	2	1	3	1	2	3	2	2
CO5	2	3	1	2	3	2	2	1	3	1	2	3	2	2
CO6	3	1	1	2	-	-	-	-	1	2	-	1	2	1

# **PROFESSIONAL ELECTIVES - II**

20CSEL605	PREDICTIVE MODELING	L	Т	Р	С
SDG NO. 4	PREDICTIVE MODELING	3	0	0	3

# **OBJECTIVES:**

- To understand the terms and terminologies of predictive modeling.
- To study the various predictive models, their merits, demerits and application.
- To get exposure to various analytical tools available for predictive modeling.
- To learn the predictive modeling markup language.
- To get familiar with the technologies in predictive modeling.

#### UNIT I INTRODUCTION TO PREDICTIVE MODELING

9

Core ideas in data mining - Supervised and unsupervised learning Classification vs Prediction - Steps in data mining- SEMMA Approach - Sampling -Pre-processing - Data cleaning - Data Partitioning - Building a model Statistical models - Statistical models for predictive analytics.

#### UNIT II PREDICTIVE MODELING BASICS

9

Data splitting – Balancing- Over fitting –Oversampling –Multiple Regression Artificial neural networks (MLP) - Variable importance- Profit/loss/prior probabilities - Model specification - Model selection - Multivariate Analysis.

#### UNIT III PREDICTIVE MODELS

9

Association Rules-Clustering Models -Decision Trees- Ruleset Models-KNearest Neighbors - Naive Bayes - Neural Network Model - Regression



Models – Regression Trees – Classification & Regression Trees (CART) – Logistic Regression - Multiple Linear Regression Scorecards – Support Vector Machines – Time Series Models - Comparison between models - Lift chart Assessment of a single model.

#### UNIT IV PREDICTIVE MODELING MARKUP LANGUAGE

9

Introduction to PMML – PMML Converter - PMML Structure – Data Manipulation in PMML – PMML Modeling Techniques - Multiple Model Support – Model Verification.

#### UNITY TECHNOLOGIES AND CASE STUDIES

9

Weka – RapidMiner – IBM SPSS Statistics- IBM SPSS Modeler – SAS Enterprise Miner – Apache Mahout – R Programming Language.-Real time case study with modeling and analysis.

**TOTAL: 45 PERIODS** 

#### **TEXT BOOKS:**

- 1. Kattamuri S. Sarma, "Predictive Modeling with SAS Enterprise Miner: Practical Solutions for Business Applications", 2nd Edition, SAS Publishing, 2007.
- 2. Alex Guazzelli, Wen-Ching Lin, Tridivesh Jena, James Taylor, "PMML in Action Unleashing the Power of Open Standards for Data Mining and Predictive Analytics", 2nd Edition, Create Space Independent Publishing Platform, 2012.

#### REFERENCES:

- 1. Ian H. Witten, EibeFrank, "Data Mining: Practical Machine Learning Tools and Techniques", Morgan Kaufmann Series in Data Management Systems, Morgan Kaufmann, 3rd Edition, 2011.
- 2. Eric Siegel, "Predictive Analytics: The Power to Predict Who Will Click, Buy, Lie, or Die", 1st Edition, Wiley, 2013
- 3. Conrad Carlberg, "Predictive Analytics: Microsoft Excel", 1st Edition, Que Publishing, 2012.
- 4. Jeremy Howard, Margit Zwemer, Mike Loukides, "Designing Great Data Products-Inside the Drive train Approach, a Four-Step Process for Building Data Products Ebook", 1st Edition, O'Reilly Media, March 2012.
- 5. Max Kuhn, Kjell Johnson, "Applied Predictive Modeling", First Edition, Springer, 2018.

# WEB REFERENCES:

- 1. https://nptel.ac.in/courses/108108111/
- 2. https://www.coursera.org/learn/predictive-modeling-analytics

#### **ONLINE RESOURCES:**

- 1. https://bookdown.org/egarpor/PM-UC3M/
- 2. https://cics.nd.edu/research/applications/materials/

#### **OUTCOMES:**

# Upon completion of the course, the student should be able to

- 1. Design and analyze appropriate predictive models. (K2)
- 2. Define the predictive models using PMML. (K1)
- 3. Apply statistical tools for analysis.(K3)
- 4. Use various analytical tools available for predictive modeling.(K3)
- 5. Apply predictive modeling markup language in data manipulation. (K2)
- 6. Apply regression and classification model on applications for decision making and evaluate the performance. (K3)

# CO-PO, PSO MAPPING:

	P01	PO2	PO3	P04	PO5	P06	P07	PO8	PO9	PO10	PO11	PO12	PSO1	PSO2
CO1	2	1	1	2	-	1	-	-	-	-	1	1	1	2
CO2	2	1	1	1	-	2	-	-	-	-	2	2	1	2
CO3	2	2	1	2	-	2	-	-	-	-	2	2	2	2
CO4	2	2	2	2	3	2	-	-	1	-	2	2	2	2
CO5	2	2	3	2	3	2	-	-	2	3	2	2	2	2
CO6	3	2	2	-	3	3	-	-	-	-	1	1	1	2

# **PROFESSIONAL ELECTIVES - II**

20CSEL606	IOT ARCHITECHTURE, NETWORK AND	اــ	T	Р	С
SDG NO. 4	SECURITY	3	0	0	3

# **OBJECTIVES:**

- Understand the fundamentals of the Internet of Things.
- Learn about the basics of IOT protocols.
- Build a small low cost embedded system using Raspberry Pi.
- Apply the concept of Internet of Things in the real world.

#### UNIT I INTRODUCTION TO IOT

9

Internet of Things - Physical Design- Logical Design- IoT Enabling Technologies-IoT Levels & Deployment Templates - Domain Specific IoTs - IoT and M2M - IoT System Management with NETCONF-YANG- IoT Platforms Design Methodology.

#### UNIT II IOT ARCHITECTURE

9

M2M High-level ETSI Architecture - IETF Architecture for IoT - OGC Architecture - IoT Reference Model - Domain Model - Information Model - Functional Model - Communication Model - IoT Reference Architecture.

# **UNIT III IOT PROTOCOLS**

9

Protocol Standardization for IoT – Efforts – M2M and WSN Protocols – SCADA and RFID Protocols – Unified Data Standards – Protocols – IEEE 802.15.4 – BACNet Protocol – Modbus – Zigbee Architecture – Network layer – 6LoWPAN - CoAP – Security.

#### UNIT IV BUILDING IOT WITH RASPBERRY PI & ARDUINO

9

Building IOT with RASPBERRY PI- IoT Systems - Logical Design using Python –IoT Physical Devices & Endpoints - IoT Device - Building blocks - Raspberry Pi - Board - Linux on Raspberry Pi - Raspberry Pi Interfaces - Programming Raspberry Pi with Python - Other IoT Platforms - Arduino.

### UNIT V IOT REAL-WORLD APPLICATIONS AND TOOLS

9

Real World Design Constraints - Applications - Asset Management, Industrial Automation, Smart Grid, Commercial Building Automation, Smart Cities - Participatory Sensing - Data Analytics for IoT - Software & Management Tools for IoT Cloud Storage Models & Communication APIs - Cloud for IoT - Amazon Web Services for IoT.

**TOTAL:45 PERIODS** 

#### **TEXT BOOK:**

- 1. David Hanes, Gonzalo Salgueiro, Patrick Grossetete, Rob Barton and Jerome Henry, "IoT Fundamentals: Networking Technologies, Protocols and Use Cases for Internet of Things", Cisco Press, 2017.
- 2. Arshdeep Bahga, Vijay Madisetti, "Internet of Things A hands-on approach", WordPress, 2015

#### REFERENCES:

- 1. Olivier Hersent, David Boswarthick, Omar Elloumi, "The Internet of Things Key applications and Protocols", Wiley, 2012 (for Unit 2).
- 2. Jan Ho¨ller, Vlasios Tsiatsis, Catherine Mulligan, Stamatis, Karnouskos, Stefan Avesand. David Boyle, "From Machine-to-Machine to the Internet of Things Introduction to a New Age of Intelligence", Elsevier, 2014.
- 3. Honbo Zhou, "The Internet of Things in the Cloud: A Middleware Perspective", CRC Press, 2012.
- Dieter Uckelmann, Mark Harrison, Michahelles, Florian (Eds), "Architecting the Internet of Things", Springer, 2011.
- 5. Michael Margolis, Arduino Cookbook, "Recipes to Begin, Expand, and Enhance Your Projects", 2nd Edition, O'Reilly Media, 2011.

#### **ONLINE RESOURCES:**

- 1. https://www.arduino.cc/
- 2. https://www.ibm.com/smarterplanet/us/en/?ca=v\_smarterplanet
- 3. https://www.cisco.com/c/en/us/solutions/internet-of-things/resources/case-studies.html

#### **OUTCOMES:**

# Upon completion of the course, the student should be able to

- 1. Understand the fundamentals of the Internet of Things (K2)
- 2. Discuss various networking protocols for IoT (K2)
- 3. Interpret web services to access/control IoT devices (K2)
- 4. Construct a small low cost embedded system using Raspberry Pi (K3)
- 5. Extend an IoT application and connect to the cloud (K2)
- 6. Demonstrate applications of IoT in real time scenarios (K3)

#### **CO-PO, PSO MAPPING:**

	P01	P02	PO3	P04	P05	P06	P07	P08	PO9	PO10	P011	PO12	PSO1	PSO2
CO1	2	2	2	1	-	-	-	-	-	-	-	-	-	1
CO2	2	2	2	1	-	-	-	-	-	-	-	-	-	1
CO3	3	2	2	1	1	-	-	-	-	-	-	-	-	1
CO4	3	3	3	1	2	1	-	-	-	-	-	-	1	2
CO5	3	3	3	1	2	1	-	-		-	1	-	1	2
CO6	3	3	3	2	2	1	1	1	1	1	1	1	1	2

# **PROFESSIONAL ELECTIVES - II**

20CSEL607	AGILE METHODOLOGIES	L	Т	Р	С	
SDG NO. 4 & 16	Adile Methodologies	3	0	0	3	

# **OBIECTIVES:**

- To provide students with a theoretical as well as practical understanding of agile software development practices and how small teams can apply them to create high-quality software
- To provide a good understanding of software design and a set of software technologies and APIs
- To do a detailed examination and demonstration of Agile development and testing techniques
- To understand Agile development and testing

#### UNIT I AGILE METHODOLOGY

9

Theories for Agile Management – Agile Software Development – Traditional Model Vs Agile Model – Classification of Agile Methods – Agile Manifesto and Principles – Agile Project Management – Agile Team Interactions – Ethics in Agile Teams – Agility in Design - Testing – Agile Documentations – Agile Drivers - Capabilities and Values.

#### UNIT II AGILE PROCESSES

9

Lean Production – SCRUM, Crystal - Feature Driven Development - Adaptive Software Development – Extreme Programming - Method Overview – Lifecycle – Work Products - Roles and Practices.

# UNIT III AGILITY AND KNOWLEDGE MANAGEMENT

9

Agile Information Systems – Agile Decision Making – Earl's Schools of KM – Institutional Knowledge Evolution Cycle – Development - Acquisition - Refinement - Distribution - Deployment - Leveraging – KM in Software Engineering – Managing Software Knowledge – Challenges of Migrating to Agile Methodologies – Agile Knowledge Sharing – Role of Story Cards – Story-Card Maturity Model (SMM).

# UNIT IV AGILITY AND REQUIREMENTS ENGINEERING

9

Impact of Agile Processes in RE-Current Agile Practices – Variance – Overview of RE Using Agile – Managing Unstable Requirements – Requirements Elicitation – Agile Requirements Abstraction Model – Requirements Management in Agile Environment - Agile Requirements Prioritization – Agile Requirements Modeling and Generation – Concurrency in Agile Requirements Generation.

# UNIT V AGILITY AND QUALITY ASSURANCE

9

Agile Product Development – Agile Metrics – Feature Driven Development (FDD) – Financial and Production Metrics in FDD – Agile Approach to Quality Assurance – Test Driven Development – Agile Approach in Global Software Development.

**TOTAL: 45 PERIODS** 

#### **TEXT BOOKS:**

- 1. David J. Anderson and Eli Schragenheim, "Agile Management for Software Engineering: Applying the Theory of Constraints for Business Results", Prentice Hall, 2003.
- 2. Hazza and Dubinsky, "Agile Software Engineering, Series: Undergraduate Topics in Computer Science", Springer, 2009.

#### REFERENCES:

- 1. Craig Larman, "Agile and Iterative Development: A Manager's Guide", Addison-Wesley, 2004.
- 2. Kevin C. Desouza, "Agile Information Systems: Conceptualization, Construction, and Management", Butterworth-Heinemann, 2007.
- 3. Jorgen Hesselberg, "Unlocking Agility: An Insider's Guide to Agile Enterprise Transformation", Addison Wesley Signature Series, First Edition, 2018.
- 4. Mike Cohn, "Agile Estimating & Planning", Pearson Education India, First Edition, 2006.
- 5. Roman Pichler, "Agile Product Management with Scrum", Pearson Education India, 2011

#### WEB REFERENCES:

- http://www.umsl.edu/~sauterv/analysis/6840\_f09\_papers/Nat/ Agile.html
- https://www.classcentral.com/help/section/edx
- 3. https://nptel.ac.in/courses/110/104/110104073/
- 4. https://www.coursera.org/learn/software-processes-and-agile-practices

#### ONLINE RESOURCES:

- https://www.udacity.com/course/software-development-process-ud805
- 2. https://www.edx.org/course/agile-software-development

#### **OUTCOMES:**

# Upon completion of the course, the students should be able to

- 1. Realize the importance of interacting with business stakeholders in determining the requirements for a software system.(K3)
- 2. Perform iterative software development processes.(K2)
- 3. Point out the impact of social aspects on software development success.(K2)
- 4. Develop techniques and tools for improving team collaboration and software quality.(K3)
- 5. Perform Software process improvement as an ongoing task for development teams. (K3)
- 6. Show how agile approaches can be scaled up to the enterprise level.(K2)

# **CO-PO, PSO MAPPING:**

	P01	PO2	PO3	PO4	PO5	P06	P07	P08	PO9	PO10	PO11	PO12	PSO1	PSO2
CO1	3	3	2	2	1	-	1	1	-	-	-	1	2	2
CO2	2	2	1	2	2	-	3	1	-	-	-	1	2	2
CO3	2	2	3	2	2	1	1	2	-	-		1	2	3
CO4	1	1	3	2	2	1	1	1	1	1	1	1	2	2
CO5	3	3	1	2	2	-	1	1	-	-		1	2	2
CO6	3	2	2	1	-	-	-	1	1	2	-	1	2	2

# PROFESSIONAL ELECTIVES - II

20CSEL608 SDG NO. 4	SOFT COMPUTING	L	Т	Р	С
	30F1 COMPOTING	3	0	0	3

## **OBJECTIVES:**

- To classify the various Soft Computing Frameworks
- To learn the design of Neural Networks
- To understand about Fuzzy logic, Fuzzy systems and Decision making
- To be exposed to Hybrid Soft Computing systems and applications

#### UNIT I INTRODUCTION TO SOFT COMPUTING

9

Soft Computing Constituents - From Conventional AI to Computational Intelligence - Artificial Neural Network - Introduction - Characteristics-Learning Methods – Taxonomy – Evolution of Neural Networks - Basic Models - Important Technologies – Applications - Introduction to Fuzzy Logic – Classical Sets – Fuzzy Sets – Introduction to Genetic Algorithm and Genetic Programming - Traditional Optimization and Search Techniques.

#### UNIT II NEURAL NETWORKS

9

Mcculloch-Pitts Neuron - Linear Separability - Hebb Network - Supervised Learning Network:Perceptron Networks - Adaptive Linear Neuron, Multiple Adaptive Linear Neuron, BPN, RBF- Associative Memory Network: BAM, Hopfield Networks - Unsupervised Learning Networks: Kohonen Self-Organizing Feature Maps - CP Networks, ART Network.

#### UNIT III FUZZY LOGIC

9

Membership Functions: Features, Fuzzification, Methods of Membership Value Assignments-Defuzzification: Lambda Cuts - Methods - Fuzzy Arithmetic and Fuzzy Measures: Fuzzy Arithmetic - Fuzzy Measures - Measures of Fuzziness - Fuzzy Integrals - Fuzzy Rule Base and Approximate Reasoning: Truth Values and Tables, Fuzzy Propositions, Formation of Rules-Decomposition of Rules, Aggregation of Fuzzy Rules, Fuzzy Reasoning-Fuzzy Inference Systems Overview of Fuzzy Expert System-Fuzzy Decision Making.

#### UNITIV GENETICALGORITHM

9

Genetic Algorithm- Genetic Basic Concepts - Operators - Encoding Scheme - Fitness Evaluation - Crossover - Mutation - Genetic Programming - Multilevel Optimization - Advances in GA.

# UNIT V HYBRID SOFT COMPUTING TECHNIQUES & APPLICATIONS 9

Neuro-Fuzzy Hybrid Systems - Genetic Neuro Hybrid Systems - Genetic Fuzzy Hybrid and Fuzzy Genetic Hybrid Systems - Applications: A Fusion Approach of Multispectral Images with SAR, Optimization of Traveling Salesman Problem using Genetic Algorithm Approach, Soft Computing Based Hybrid Fuzzy Controllers.

**TOTAL: 45 PERIODS** 

#### **TEXT BOOKS:**

- 1. S.N.Sivanandam and S.N.Deepa, "Principles of Soft Computing", Wiley India Pvt. Ltd, 2011.
- 2. J.S.R.Jang, C.T. Sun and E.Mizutani, "Neuro-Fuzzy and Soft Computing", PHI/ Pearson Education, 2004.

### REFERENCES:

- 1. S.Rajasekaran and G.A.Vijayalakshmi Pai, "Neural Networks, Fuzzy Logic and Genetic Algorithm: Synthesis & Applications", Prentice-Hall ofIndia Pvt. Ltd., 2006.
- 2. David E. Goldberg, "Genetic Algorithm in Search Optimization and Machine Learning", Pearson Education India, 2013.
- 3. George J. Klir, Ute St. Clair, Bo Yuan, "Fuzzy Set Theory: Foundations and Applications", Prentice Hall, 1997.
- 4. Simon Haykin, "Neural Networks Comprehensive Foundation", Second Edition, Pearson Education, 2005.
- 5. B.K. Tripathy and J. Anuradha, "Soft Computing-Advances and Applications", First edition, Cengage Learning, 2015.

# **WEB REFERENCES:**

1. https://nptel.ac.in/courses/106105173/

#### **ONLINE RESOURCES:**

 $1. \quad https://cse.iitkgp.ac.in/{\sim} dsamanta/courses/sca/index.html\\$ 

# **OUTCOMES:**

# Upon completion of the course, the student should be able to

- 1. Illustrate various soft computing concepts for practical applications. (K2)
- 2. Apply suitable neural networks for real time problems. (K3)
- 3. Use fuzzy rules and reasoning to create decision making and an expert system. (K3)
- 4. Explain the importance of optimization techniques and genetic

- programming. (K2)
- 5. Develop suitable soft computing techniques for various applications. (K3)
- 6. Classify the various hybrid soft computing techniques and apply in real time problems. (K3)

## CO-PO, PSO MAPPING:

	P01	P02	PO3	P04	P05	P06	P07	P08	PO9	PO10	P011	PO12	PSO1	PSO2
CO1	2	2	-	-	-	-	-	-	-	-	-	-	3	2
CO2	2	3	3	-	-	-	-	-			-		3	2
CO3	2	3	3	3	3	-	-	-	-	-	-	-	3	2
CO4	2	2	2	-	-	-	-	-	-	-	-	-	3	2
CO5	2	3	3	3	3	-	-	-	2	-	-	-	3	2
C06	2	3	3	-	3		-	-	-	-	-	-	3	2

# **PROFESSIONAL ELECTIVES - II**

20ITEL607	EMBEDDED SYSTEMS	L	Т	Р	С
SDG NO. 4 & 7	EMDEDDED STSTEMS	3	0	0	3

# **OBJECTIVES:**

- To introduce the building blocks of Embedded System
- To Educate in various Embedded development strategies
- To Introduce bus communication in Processors, Input/Output interfacing
- $\bullet \ \ To impart \, knowledge \, in \, various \, Processor \, Scheduling \, algorithms$

#### UNIT I INTRODUCTION TO EMBEDDED SYSTEMS

9

Introduction to Embedded Systems – The Build Process for Embedded Systems- Structural Units in Embedded Processor - Selection of Processor & Memory Devices- DMA – Memory Management Methods- Timer and Counting Devices - Watchdog Timer - Real Time Clock - In Circuit Emulator - Target Hardware Debugging.

#### UNIT II EMBEDDED NETWORKING

9

**Embedded Networking:** Introduction - I/O Device Ports & Buses – Serial Bus Communication Protocols – RS232 Standard – RS422 – RS485 – CAN Bus - Serial Peripheral Interface (SPI) – Inter Integrated Circuits (I2C) – Need for Device Drivers.

#### UNIT III EMBEDDED FIRMWARE DEVELOPMENT ENVIRONMENT 9

Embedded Product Development Life Cycle - Objectives - Different Phases of EDLC - Modelling of EDLC - Issues in Hardware - Software Co-design - Data Flow Graph - State Machine Model - Sequential Program Model - Concurrent Model - Object Oriented Model.

#### UNIT IV RTOS BASED EMBEDDED SYSTEM DESIGN

9

Introduction to Basic Concepts of RTOS - Task - Process & Threads - Interrupt Routines in RTOS - Multiprocessing and Multitasking - Preemptive and Non-Preemptive Scheduling - Task Communication Shared Memory - Message Passing - Inter Process Communication - Synchronization between Processes-Semaphores - Mailbox - Pipes - Priority Inversion - Priority Inheritance.

#### UNIT V EMBEDDED SYSTEM APPLICATION AND DEVELOPMENT 9

Case Study of Washing Machine - Automotive Application - Smart Card System Application-ATM Machine - Digital Camera.

**TOTAL: 45 PERIODS** 

#### **TEXT BOOKS:**

- 1. Peckol, "Embedded System Design", John Wiley & Sons, 2010.
- Shibu. K.V, "Introduction to Embedded Systems", Second Edition, Mc Graw Hill, 2017.

## **REFERENCES:**

- 1. Raj Kamal, "Embedded System-Architecture, Programming, Design", Mc Graw Hill. 2013.
- 2. Lyla B Das," Embedded Systems An Integrated Approach", Pearson, 2013.
- 3. C.R.Sarma, "Embedded Systems Engineering", University Press (India) Pvt. Ltd, 2013.
- 4. Tammy Noergaard, "Embedded Systems Architecture", Elsevier, 2006.
- 5. Han-Way Huang, "Embedded System Design Using C8051", Cengage Learning, 2009.

### **WEB REFERENCES:**

1. https://nptel.ac.in/courses/108102045/

#### **OUTCOMES:**

# Upon completion of the course, the student should be able to

- Understand the Building Blocks of Embedded System and Networking Concepts (K2)
- 2. Examine the various Embedded Development Environment (K4)

- 3. Explain the Basic Concepts of Realtime Operating System (K2)
- 4. Summarize the important aspects of multiprocessing and multitasking (K2)
- 5. Examine the issues in Hardware and Software CoDesign (K4)
- 6. State the Embedded systems applications and Development in Real time Applications (K1)

#### CO-PO, PSO MAPPING:

	P01	P02	PO3	P04	P05	P06	P07	P08	P09	PO10	P011	PO12	PSO1	PSO2
CO1	1	1	1	-	-	-	1	-	-	1	-	1	1	1
CO2	3	1	-	-	3	3	3	-	-	-	3	1	3	1
CO3	2	2	2	-	2	2	2	-	-	3	1	1	2	2
CO4	3	1	-	3	2	1	1	-	2	1	1	1	3	1
CO5	2	2	1	2	2	-	1	1	1	-	1	1	2	2
CO6	3	1	- 1	3	2	1	1	-	2	1	1	1	3	1

# **PROFESSIONAL ELECTIVES - II**

20ITEL806	PATTERN RECOGNITION TECHNIQUES	L	Т	Р	С	
SDG NO. 4	PATTERN RECOGNITION TECHNIQUES	3	0	0	3	

# **OBJECTIVES:**

- To understand about Unsupervised algorithms suitable for pattern classification
- To familiarize with the Feature Selection algorithms and method of implementing them in applications
- To learn about the basis of algorithm used for training and testing the dataset
- To learn basic Fuzzy System and Neural Network architectures, for applications in Pattern Recognition, Image Processing and Computer Vision

#### UNIT I PATTERN CLASSIFIER

9

Overview of Pattern Recognition – Discriminant Functions – Supervised Learning – Parametric Estimation – Maximum Likelihood Estimation – Bayes Theorem – Bayesian Belief Network–Naive Bayesian Classifier.

#### UNIT II CLUSTERING

9

Clustering Concept – Hierarchical Clustering Procedures – Partitional Clustering – Clustering of Large Data Sets – EM Algorithm – Grid Based Clustering–Density Based Clustering.

#### UNIT III FEATURE SELECTION AND GENERATION

9

Feature Selection-Introduction-Preprocessing -The Peaking Phenomenon-Feature Selection Based on Statistical Hypothesis Testing-The Receiver Operating Characteristics (ROC) Curve-Class Separability Measures-Feature Subset Selection-Feature Generation - Introduction - Regional Features - Features for Texture Characterization - Moments - Parametric Models-Optimal Feature Generation.

# UNIT IV HIDDEN MARKOV MODELS AND SUPPORT VECTOR MACHINE

9

State Machines – Hidden Markov Models - Maximum Likelihood for the HMM, Forward-Backward Algorithm - Sum and Product Algorithm for the HMM-Scaling Factors - Viterbi Algorithm - Extensions of the Hidden Markov Model – Support Vector Machines - Maximum Margin Classifiers - Relevance Vector Machines.

# UNIT V RECENT ADVANCES

9

Fuzzy Classification - Fuzzy Set Theory - Fuzzy and Crisp Classification - Fuzzy Clustering - Fuzzy Pattern Recognition - Introduction to Neural Networks: Elementary Neural Network for Pattern Recognition - Hebbnet - Perceptron - ADALINE and Back Propagation.

**TOTAL: 45 PERIODS** 

#### **TEXT BOOKS:**

- 1. R O Duda, P.E. Hart and D.G. Stork, "Pattern Classification and Scene Analysis", John Wiley, First Edition, 2000.
- 2. Rajasekaran, G. A. Vijayalakshmi Pai, "Neural Networks, Fuzzy Logic and Genetic Algorithm: Synthesis and Applications", Prentice Hall, 2010.

#### REFERENCES:

- 1. C. M. Bishop, "Pattern Recognition and Machine Learning", Springer, 2006.
- M. Narasimha Murthy, V. Susheela Devi, "Pattern Recognition", Springer, 2011.
- 3. Andrew Webb, "Statistical Pattern Recognition", Arnold Publishers, 1999.
- 4. Robert J. Schalkoff, "Pattern Recognition: Statistical, Structural and Neural Approaches", John Wiley & Sons Inc., 2007.

5. S.Theodoridis and K.Koutroumbas, "Pattern Recognition", Fourth Edition, Academic Press, 2009.

#### WEB REFERENCES:

- 1. https://nptel.ac.in/courses/106106046
- 2. https://www.cse.iitm.ac.in/course\_details.php?arg=Mjc=

#### **ONLINE REFERENCES:**

1. https://freevideolectures.com/course/3194/pattern-recognition

#### **OUTCOMES:**

# Upon completion of the course, the student should be able to

- 1. Understand basic Pattern Classification algorithms (K2)
- 2. Discuss different types of Clustering techniques (K2)
- 3. Perceive the recent advancement in Pattern Recognition (K3)
- 4. Acquire knowledge about various Feature Extraction techniques (K2)
- 5. Apply SVM and HMM algorithms for Real time applications (K3)
- 6. Describe basic Fuzzy System and Neural Network architectures, for applications in Pattern Recognition, Image Processing and Computer Vision (K2)

## CO-PO, PSO MAPPING:

	PO1	PO2	PO3	PO4	PO5	PO6	P07	PO8	PO9	PO10	P011	PO12	PSO1	PSO2
CO1	3	3	3	3	1	1	1	-	1	-	1	-	2	2
CO2	3	3	3	3	3	1	1	-	2	-	1	-	2	2
CO3	3	3	3	3	3	1	1	-	2	-	1	-	2	2
CO4	3	3	3	3	3	1	1	-	2	-	1	-	2	2
CO5	3	3	3	3	3	1	1	1	2	3	1	-	2	2
CO6	3	3	2	3	3	2	-	-	-	-	-	-	1	1

# **PROFESSIONAL ELECTIVES - II**

20MGEL601	TOTAL QUALITY MANAGEMENT	L	T	Р	С
SDG NO. 4 & 9	TOTAL QUALITY MANAGEMENT	3	0	0	3

#### **OBJECTIVES:**

- To understand the concepts and philosophies of Quality Management
- To know the impact and siginificance of TQM principles on organizations in recent times.

#### UNIT 1 INTRODUCTION

8

Need and Evolution of Quality, Quality-Definitions, statements and dimensions of product and service quality TQM-concepts, Elements and Framework, Benefits & Obstacles of TQM , TQM-Culture, Stategic Quality Management, Costs of Quality.

# UNIT II CONTRIBUTIONS AND APPROACHES TO QUALITY MANAGEMENT

9

Renowned quality gurus- Deming, Juran, Crosby and Ishikawa, Contributions of Taguchi – Loss Function, Signal to Noise Ratio and design of experiments, Kaizen -principles and practices-5 S tools, Poka Yoke-8Discipline Methodology, Just in time, Continous process improvement-PDCA cycle and 5 why analysis

#### UNIT III CUSTOMER FOCUS AND TEAMWORK

8

Identifying Customer Needs, QFD - Process, Building HoQ, Customer Satisfaction Measurement Techniques. Employee Involvement Practices. Individual Participation - Suggestion Systems & Empowerment, Motivation, Leadership, Partnerships - Cross-Functional Teams, Supplier/Customer Partnerships, Problem - Solving Teams - Quality Circles.

#### UNIT IV STATISTICAL TOOLS & TECHNIQUES

11

SQC - Tools For Data Collection And Analysis – Seven tools (old and new ), Statistical Process Control (SPC) – Construction of Control Chart – Variables and Attributes. Process Capability – concepts and measurement. Six Sigma models, Lean six sigma, BPR, TPM, FMEA and Benchmarking.

#### UNIT V QUALITY SYSTEMS AND STANDARDS

9

Need for ISO 9000- ISO 9001: 2015 quality system-guidelines and clausewise requirements, Quality audits-types and responsibilities, ISO 14001:2004

EMS, ISO / TS 16949:2002, ISO 27001:2005 ISMS, SEI – CMMIand Awards - Demings Prize, MBNQA and criteria.

#### TOTAL:45PERIODS

#### **TEXT BOOKS:**

- 1. Besterfield, Total Quality Management, 3rd Edition, Pearson India
- 2 Shridhara K Bhat, Total Quality Management. Himalaya Publishing House, 2010.

#### REFERENCE BOOKS:

- 1. Bedi Kanishka, Quality Management, Oxford University Press
- 2. Kiran D.R., Total Quality Management Key Concepts and Case Studies, Butterworth-Heinemann, 2016.
- Poornima M Charantimath, Total Quality Management. Pearson India, 2017
- 4. Sharma DD, Total Quality Management, Principles, Practice and Cases, Sultan Chand and Sons.
- 5. Douglas C. Montgomory, Introduction to Statistical Quality Control, Wiley Student Edition, 4th Edition, Wiley India Pvt Limited, 2008

#### **MOOC REFERENCES:**

- 1. https://www.coursera.org/lecture/supply-chain-management/total-quality-management-wLrvy
- 2. https://swayam.gov.in/nd1\_noc20\_mg34/preview
- 3. https://www.openlearning.com/courses/total-quality-management/
- 4. https://www.udemy.com/course/tqm-in-academics/

#### **MOOC REFERENCES:**

- 1. https://www.unido.org/sites/default/files/2009-04/A\_roadmap\_to\_quality\_volume\_1\_0.pdf
- $2. \quad https://www.investopedia.com/terms/t/total-quality-management-tqm.asp$
- 3. https://www.researchgate.net/publication/237006071\_Total\_Quality\_Management\_in\_Academic\_Libraries\_A\_Study
- 4. https://www.isixsigma.com/methodology/total-quality-management-tqm/introduction-and-implementation-total-quality-management-tqm/
- 5. https://study.com/academy/lesson/five-principles-of-total-quality-management-tqm.html

#### OUTCOMES:

# Upon completion of the course, the student should be able to

- 1. Understand quality concepts and philosophies of TQM. (K2)
- 2. Apply TQM principles and concepts of continuous improvement. (K3)
- 3. Explain the quality tools, management tools and statistical fundamentals to improve quality. (K2)
- 4. Demonstrate the various TQM tools as a means to improve quality. (K2)
- 5. Illustrate quality tools and procedures for better quality output. (K3)

# CO-PO, PSO MAPPING:

	PO1	PO2	PO3	PO4	PO5	PO6	PO7	PO8	PO9	PO10	PO11	PO12
CO1	1	3	1	-	1	-	1	1	-	-	-	1
CO2	3	3	3	2	2	-	1	1	-	1	-	1
CO3	3	3	2	2	2	-	1	1	-	-	-	1
CO4	2	2	3	2	2	-	1	1	-	-	-	1
CO5	3	3	3	2	2	2	1	1	-	-	-	1

# **PROFESSIONAL ELECTIVES - III**

| 20CSEL701 | SDG NO. 4 & 8 | SOCIAL NETWORK ANALYSIS | L T P C | 3 0 0 3

#### **OBJECTIVES:**

- To understand the concept of Semantic Web and related applications
- To learn knowledge representation using Ontology
- To understand human behaviour in social web and related communities
- To learn visualization of Social Networks

#### UNIT I INTRODUCTION

9

Introduction to Semantic Web - Limitations of Current Web - Development of Semantic Web - Emergence of the Social Web - Social Network Analysis: Development of Social Network Analysis - Key Concepts and Measures in Network Analysis - Electronic Sources for Network Analysis: Electronic Discussion Networks - Blogs and Online Communities - Web-based Networks - Applications of Social Network Analysis.

# UNIT II MODELLING, AGGREGATING AND KNOWLEDGE REPRESENTATION

9

Ontology and their role in the Semantic Web - Ontology-based Knowledge Representation - Ontology Languages for the Semantic Web - Resource Description Framework - Web Ontology Language - Modelling and Aggregating Social Network Data: State-of-the-art in Network Data Representation - Ontological Representation of Social Individuals - Ontological Representation of Social Relationships - Aggregating and Reasoning with Social Network Data - Advanced Representations.

# UNIT III EXTRACTION AND MINING COMMUNITIES IN WEB SOCIAL NETWORKS

q

Web Archive – Detecting Communities in Social Networks – Definition of Community – Evaluating Communities – Methods for Community Detection and Mining – Applications of Community Mining Algorithms – Tools for Detecting Communities Social Network Infrastructures and Communities – Decentralized Online Social Networks – Multi-Relational characterization of dynamic social network communities.

#### UNIT IV PREDICTING HUMAN BEHAVIOUR AND PRIVACY ISSUES 9

Understanding and Predicting Human Behaviour for Social Communities – User Data Management – Inference and Distribution – Enabling New Human Experiences – Reality Mining – Context – Awareness – Privacy in Online Social

Networks – Trust in Online Environment – Trust Models Based on Subjective Logic – Trust Network Analysis – Trust Transitivity Analysis – Combining Trust and Reputation – Trust Derivation based on Trust Comparisons – Attack Spectrum and Counter Measures.

#### UNIT V VISUALIZATION AND APPLICATIONS OF SOCIAL NETWORKS 9

Graph Theory – Centrality – Clustering – Node-Edge Diagrams – Matrix Representation – Visualizing Online Social Networks - Visualizing Social Networks with Matrix-based Representations – Matrix and Node-Link Diagrams – Hybrid Representations – Applications – Cover Networks – Community Welfare – Collaboration Networks – Co-Citation Networks.

**TOTAL: 45 PERIODS** 

#### **TEXT BOOKS:**

- 1. Peter Mika, "Social Networks and the Semantic Web", First Edition, Springer, 2007.
- 2. BorkoFurht, "Handbook of Social Network Technologies and Applications", 1st Edition, Springer, 2010.

#### REFERENCES:

- 1. GuandongXu, Yanchun Zhang and Lin Li, "Web Mining and Social Networking Techniques and Applications", First Edition, Springer, 2011.
- 2. Dion Goh and Schubert Foo, "Social information Retrieval Systems: Emerging Technologies and Applications for Searching the Web Effectively", IGI Global Snippet, 2008.
- 3. Max Chevalier, Christine Julien and Chantal Soulé-Dupuy, "Collaborative and Social Information Retrieval and Access: Techniques for Improved user Modelling", IGI Global Snippet, 2009.
- 4. John G. Breslin, Alexander Passant and Stefan Decker, "The Social Semantic Web", Springer, 2009.
- 5. Przemyslaw Kazienko, Nitesh Chawla, "Applications of Social Media and Social Network Analysis", Springer, 2015.

#### WEB REFERENCES:

- https://www.sagepub.com/sites/default/files/upm-binaries/ 35208\_Chapter1.pdf
- 2. http://www.orgnet.com/sna.html
- 3. http://www.analytictech.com/networks/whatis.htm

## **ONLINE RESOURCES:**

1. http://www.mjdenny.com/workshops/SN\_Theory\_I.pdf

#### **OUTCOMES:**

# Upon completion of the course, the students should be able to

- 1. Understand a broad range of Network concepts and theories. (K1)
- 2. Appreciate how Network analysis can contribute to increasing knowledge about diverse aspects of society. (K1)
- 3. Use a relational approach to answer questions of interest to them (i.e. be able to apply 'Network Thinking'). (K2)
- 4. Analyse Social Network data using various software packages. (K3)
- Present results from Social Network Analysis, both orally and in writing.(K2)
- 6. Use software to simulate the dynamics of networks based on social network models.(K3)

# CO-PO, PSO MAPPING

	P01	P02	PO3	P04	P05	P06	P07	P08	PO9	PO10	P011	PO12	PSO1	PSO2
CO1	3	3	3	1	1	-	-	-	-	-	2	3	3	2
CO2	3	3	3	2	2	-	-	-	-	-	2	3	3	2
CO3	3	3	1	2	2	2	1	-	-	-	2	3	3	2
CO4	3	3	1	3	3	3	2	-	-	-	2	3	3	2
CO5	3	3	3	3	1	2	3	-	-	-	2	3	3	2
C06	2	2	2	1	3	3	3	-	-	-	1	2	2	2

# PROFESSIONAL ELECTIVES - III

20CSEL702	SOFTWARE DEFINED NETWORKS	L	Т	Р	С
SDG NO. 4	SOFTWARE DEFINED NETWORKS	3	0	0	3

# **OBJECTIVES:**

- To appreciate the need for Software Defined Networks
- To learn working of Software Defined Networking
- To know the Open Flow Specifications
- To know the applications of Software Defined Networking in Data Centers

#### UNIT I INTRODUCTION

9

Basic Packet Switching Terminology - The Modern Data Center - Traditional Switch Architecture - Autonomous and Dynamic Forwarding Tables - Open Source and Technological Shifts - SDN - Evolution of Switches - Control Planes -

Cost - SDN Implications for Research and Innovation - Data Center Innovation - Data Center Needs.

#### UNIT II THE GENESIS OF SDN

9

The Evolution of Networking Technology - Sustaining SDN Interoperability - Open Source Contributions - Legacy Mechanisms Evolve Toward SDN - Network Virtualization - Fundamental Characteristics of SDN - SDN Operation - SDN Devices - SDN Controller - SDN Applications - Alternate SDN Methods.

#### UNIT III THE OPENFLOW SPECIFICATION

9

OpenFlow Overview - OpenFlow 1.0-1.1-1.2-1.3 - OpenFlow - Limitations - Alternative Definitions of SDN - Potential Drawbacks of Open SDN - SDN via APIs - SDN via Hypervisor - Based Overlays - SDN via Opening Up the Device - Network Functions Virtualization - Alternatives Overlap and Ranking.

# UNIT IV SDN IN THE DATA CENTER

9

Data Center Definition - Data Center Demands - Tunneling Technologies for the Data Center, Path Technologies in the Data Center - Ethernet Fabrics in the Data Center - SDN Use Cases in the Data Center - Open SDN versus Overlays in the Data Center - Real-World Data Center Implementations.

**SDN IN OTHER ENVIRONMENTS:** Consistent Policy Configuration - Global Network View - Wide Area Networks - Service Provider and Carrier Networks - Campus Networks - Hospitality Networks - Mobile Networks - In-Line Network Functions - Optical Networks - SDN vs P2P/Overlay Networks.

#### UNITY SDN APPLICATIONS

9

Reactive versus Proactive Applications - Reactive SDN Applications - Proactive SDN Applications - Analyzing Simple SDN Applications - Creating Network Virtualization Tunnels - Offloading Flows in the Data Center - Access Control for the Campus - Traffic Engineering for Service Providers.

**SDN FUTURES:** Potential Novel Applications of Open SDN - Applying Programming Techniques to Networks - Security Applications - Hiding IP Addresses - Segregating IPSec Traffic in Mobile Networks - Roaming in Mobile

**TOTAL: 45 PERIODS** 

#### **TEXT BOOKS:**

- 1. Paul Goransson, Chuck Black, "Software Defined Networks A Comprehensive Approach", Elsevier, 2014.
- 2. Siamak Azodolmolky, "Software Defined Networking with Open Flow", Second Edition, Packt Publishing, 2013.

#### REFERENCES:

- 1. Thomas D.Nadeau & Ken Gray, "SDN Software Defined Networks", O'Reilly publishers, First edition, 2013.
- 2. Sreenivas Voruganti, Sriram Subramanian, "Software Defined Networking (SDN) with Open Stack", First Edition, Packt Publishing, 2016.
- 3. William Stallings, "Foundations of Modern Networking", First Edition, Pearson education limited, 2016.
- 4. Vivek Tiwari, "SDN and Open Flow for Beginners", Amazon Digital Services, Inc., 2013.
- 5. Fei Hu, Editor, "Network Innovation through Open Flow and SDN: Principles and Design", Chemical Rubber Company Press, 2014.

#### WEB REFERENCES:

- https://users.cs.fiu.edu/~fortega/storage/tcn6430/SDN\_ 9780124166844.pdf
- 2. https://www.cs.rutgers.edu/~sn624/552-F18/papers/p4.pdf
- $3. \quad https://www.cs.rutgers.edu/{\sim}sn624/552\text{-}F18/papers/road.pdf \\$

#### **ONLINE RESOURCES:**

- 1. https://sdn.ieee.org/outreach/resources
- $2. \quad https://www.coursera.org/learn/sdn$

#### **OUTCOMES:**

# Upon completion of the course, the student should be able to

- 1. Explain the key benefits of SDN by the separation of data and control planes (K1)
- 2. Interpret the SDN data plane devices and Openflow Protocols.(K2)
- 3. Implement the operation of SDN control plane with different controllers.(K2)
- 4. Apply techniques that enable applications to control the underlying network using SDN.(K3)
- 5. Appreciate the applications of Software Defined Networking in Data Centers (K2)
- 6. Describe Network Functions Virtualization components and their roles in SDN(K3)

### CO-PO, PSO MAPPING

	P01	P02	PO3	P04	P05	P06	P07	P08	P09	PO10	P011	PO12	PSO1	PSO2
CO1	3	-	3	2	-	2	2	2	3	3	3	3	3	1
CO2	1	3	1	2	-	1	-	3	1	-	1	1	1	3
CO3	3	3	3	3	1	-	-	-	3	1	3	3	3	3
CO4	3	3	3	3	3	2	-	2	2	1	3	2	3	3
CO5	3	3	3	3	3	1	-	-	1	1	3	2	3	3
C06	3	3	3	2	3	2	-	2	2	1	3	2	3	3

# **PROFESSIONAL ELECTIVES - III**

20CSEL703	INFORMATION RETRIEVAL	L	Т	Р	С
SDG NO. 4 &12	TECHNIQUES	3	0	0	3

# **OBJECTIVES:**

- To understand the basics of Information Retrieval
- To apply Machine Learning techniques for Text Classification and Clustering
- To implement various Search engine system operations
- To learn different techniques of Recommender system

#### UNIT I INTRODUCTION

9

Information Retrieval – Early Developments – The IR Problem – The Users Task – Information Vs Data Retrieval - The IR System – The Software Architecture of the IR System – The Retrieval and Ranking Processes - The Web – The e-Publishing Era – How the Web Changed Search – Practical Issues on the Web – How People Search – Search Interfaces Today – Visualization in Search Interfaces

## UNIT II MODELING AND RETRIEVAL EVALUATION

9

Basic IR Models - Boolean Model - TF / IDF (Term Frequency/Inverse Document Frequency) Weighting - Vector Model - Probabilistic Model - Latent Semantic Indexing Model - Neural Network Model - Retrieval Evaluation - Retrieval Metrics - Precision and Recall - Reference Collection - User-Based Evaluation - Relevance Feedback and Query Expansion - Explicit Relevance Feedback.

#### UNIT III TEXT CLASSIFICATION AND CLUSTERING

A Characterization of Text Classification – Unsupervised Algorithms - Clustering – Naïve Text Classification – Supervised Algorithms – Decision Tree – KNN Classifier – SVM Classifier – Feature Selection or Dimensionality Reduction – Evaluation Metrics – Accuracy and Error – Organizing the Classes – Indexing and Searching – Inverted Indexes – Sequential Searching – Multi-Dimensional Indexing.

#### UNIT IV WEB RETRIEVAL AND WEB CRAWLING

9

The Web – Search Engine Architectures – Cluster based Architecture – Distributed Architectures – Search Engine Ranking – Link based Ranking – Simple Ranking Functions – Learning to Rank – Evaluations - Search Engine Ranking – Search Engine User Interaction – Browsing – Applications of a Web Crawler – Taxonomy – Architecture and Implementation – Scheduling Algorithms – Evaluation.

#### UNIT V RECOMMENDER SYSTEM

9

Recommender Systems Functions – Data and Knowledge Sources – Recommendation Techniques – Basics of Content-Based Recommender Systems – High Level Architecture – Advantages and Drawbacks of Content-Based Filtering – Collaborative Filtering – Matrix factorization models – Neighborhood models.

**TOTAL: 45 PERIODS** 

#### TEXT BOOKS:

- 1. Ricardo Baeza-Yates and Berthier Ribeiro-Neto, "Modern Information Retrieval: The Concepts and Technology behind Search", Second Edition, ACM Press Books, 2011.
- 2. Ricci, F, Rokach, L. Shapira, B.Kantor, "Recommender Systems Handbook", First Edition, 2011.

#### REFERENCES:

- 1. C. Manning, P. Raghavan, and H. Schütze, "Introduction to Information Retrieval", Cambridge University Press, 2008.
- 2. Stefan Buettcher, Charles L. A. Clarke and Gordon V. Cormack, "Information Retrieval: Implementing and Evaluating Search Engines", The MIT Press, 2010.
- 3. ChengXiang Zhai, "Statistical Language Models for Information Retrieval (Synthesis Lectures Series on Human Language Technologies)", Morgan & Claypool Publishers, 2008.
- 4. Gerald J. Kowalski, Mark T. Maybury, "Information Storage and Retrieval Systems Theory and Implementation", Second Edition, Springer 2013.

5. Frakes, W.B., Ricardo Baeza-Yates, "Information Retrieval Data Structures and Algorithms", Prentice Hall, 2007.

#### WEB REFERENCES:

1. https://libguides.lamk.fi/informationretrieval/techniques

## ONLINE RESOURCES:

- 1. www.informationretrieval.org
- 2. https://nlp.stanford.edu/IR-book/html/htmledition/irbook.html

#### **OUTCOMES:**

# Upon completion of the course, the students should be able to

- 1. Identify and design the various components of an Information Retrieval system. (K1)
- 2. Use an open source Search engine framework and explore its capabilities. (K3)
- 3. Apply appropriate method of Classification or Clustering. (K3)
- 4. Design and implement innovative features in a Search engine. (K2)
- 5. Design and implement a Recommender system. (K2)
- 6. Demonstrate Information visualization technologies like Cognition and perception in the Internet or Web search engine.(K3)

# CO-PO, PSO MAPPING:

	P01	P02	PO3	P04	P05	P06	P07	P08	PO9	PO10	P011	PO12	PSO1	PSO2
CO1	3	3	3	2	3	1	1	1	2	1	1	2	1	2
CO2	3	3	3	3	3	1	2	2	3	2	1	2	1	2
CO3	3	3	3	3	3	1	1	1	1	2	1	2	1	2
CO4	3	3	3	2	3	1	2	2	2	2	1	2	2	2
CO5	3	3	3	3	3	1	2	2	3	3	2	2	2	2
C06	3	3			2	2					1	1	2	2

# **PROFESSIONAL ELECTIVES - III**

20CSEL704 SDG NO. 4

**NATURAL LANGUAGE PROCESSING** 

L T P C 3 0 0 3

# **OBJECTIVES:**

- To learn the techniques in natural language processing
- To be familiar with the natural language generation
- To be exposed to machine translation
- To understand the information retrieval techniques

#### UNIT I OVERVIEW AND LANGUAGE MODELING

9

Overview: Origins and Challenges of NLP-Language and Grammar - Processing Indian Languages - NLP Applications - Information Retrieval - Language Modeling - Various Grammar - Based Language Models-Statistical Language Model.

#### UNIT II WORD LEVEL AND SYNTACTIC ANALYSIS

9

Word Level Analysis - Regular Expressions-Finite-State Automata-Morphological Parsing-Spelling Error Detection and Correction-Words and Word Classes-Part-of Speech Tagging - Syntactic Analysis - Context-Free Grammar-Constituency-Parsing-Probabilistic Parsing.

# UNIT III SEMANTIC ANALYSIS AND DISCOURSE PROCESSING

9

Semantic Analysis: Meaning Representation-Lexical Semantics - Ambiguity-Word Sense Disambiguation - Discourse Processing - Cohesion-Reference Resolution-Discourse Coherence and Structure.

# UNIT IV NATURAL LANGUAGE GENERATION AND MACHINE TRANSLATION

10

Natural Language Generation - Architecture of NLG Systems- Generation Tasks and Representations- Application of NLG - Machine Translation - Problems in Machine Translation - Characteristics of Indian Languages - Machine Translation Approaches - Translation Involving Indian Languages.

# UNIT V INFORMATION RETRIEVAL AND LEXICAL RESOURCES

8

Information Retrieval - Design features of Information Retrieval Systems-Classical - Non-classical - Alternative Models of Information Retrieval - Valuation Lexical Resources - World Net-Frame Net- Stemmers - POS Tagger-

**TOTAL: 45 PERIODS** 

# **TEXT BOOK:**

- 1. Tanveer Siddiqui, U.S. Tiwary, "Natural Language Processing and Information Retrieval", Oxford University Press, 2008.
- 2. Steven Bird, Ewan Klein and Edward Loper, "Natural Language Processing with Python", First Edition,  $O_Reilly Media$ , 2009.

#### REFERENCES:

- DanielJurafsky and James H Martin, "Speech and Language Processing: An introduction to Natural Language Processing, Computational Linguistics and Speech Recognition", 2<sup>nd</sup> Edition, Prentice Hall, 2008.
- 2. James Allen, "Natural Language Understanding", 2<sup>nd</sup> edition, Benjamin / Cummings publishing company, 1995.
- 3. Hobson lane, Cole Howard, Hannes Hapke, "Natural language processing in action" MANNING Publications, 2019.
- 4. Alexander Clark, Chris Fox, Shalom Lappin, "The Handbook of Computational Linguistics and Natural Language Processing", Wiley-Blackwell, 2012.
- 5. Anne Kao and Stephen R. Poteet (Eds), "Natural Language Processing and Text Mining", Springer-Verlag London Limited, 2007.

#### **WEB REFERENCES:**

- https://www.tutorialspoint.com/natural\_language\_processing/ natural\_language\_processing\_information\_retrieval.htm
- 2. https://towardsdatascience.com/your-guide-to-natural-language-processing-nlp-48ea2511f6e1
- 3. https://machinelearningmastery.com/natural-language-processing/
- 4. https://becominghuman.ai/a-simple-introduction-to-natural-language-processing-ea66a1747b32

#### ONLINE RESOURCES:

- 1. https://www.coursera.org/learn/language-processing
- https://www.youtube.com/playlist?list=PLoROMvodv4rOhcu XMZkNm7j3fVwBBY42z

#### **OUT COMES:**

# Upon completion of the course, the student should be able to

- 1. Learn the approaches of syntax and semantics in NLP. (K1)
- 2. Understand approaches to discourse, generation, dialogue and summarization within NLP. (K1)
- 3. Implement current methods for statistical approaches to machine translation. (K3)
- 4. Analyse machine learning techniques used in NLP. (K3)
- 5. Apply information retrieval techniques. (K2)
- 6. Develop a Statistical Methods for Real World Applications and explore deep learning based NLP. (K3)

### CO-PO, PSO MAPPING:

	P01	P02	PO3	P04	P05	P06	P07	P08	P09	PO10	P011	PO12	PSO1	PSO2
CO1	3	3	3	3	3	-	-	-	1	2	-	1	2	2
CO2	2	3	3	2	3	2	-	1	3	1	2	2	3	2
CO3	3	3	2	2	-	-	-	1	2	1	3	2	1	1
CO4	3	3	1	-	3	-	-	2	1	1	-	1	2	1
CO5	3	3	3	3	3	-	-	1	1	1	2	1	1	1
CO6	2	2	1	-	1	1	-	-	-	-	1	1	2	2

# PROFESSIONAL ELECTIVES - III

20CSEL705	ETHICAL HACKING	L	Т	Р	С
SDG NO. 4 & 16	ETHICAL HACKING	3	0	0	3

# **OBJECTIVES:**

- To teach students how to think like a hacker providing them with a deep understanding of security issues and concerns
- To provide the students with specialist knowledge and experience of advanced hacking techniques and their countermeasures
- To critically evaluate the potential countermeasures to advanced hacking techniques
- To analyze and critically evaluate techniques used to break into an insecure web application and identify relevant countermeasures

# UNIT I INTRODUCTION

9

Understanding the Importance of Security - Concept of Ethical Hacking and Essential Terminologies-Threat - Attack - Vulnerabilities - Target of Evaluation - Exploit - Phases Involved In Hacking - Foot Printing - Scanning - System Hacking - Session Hijacking.

## UNIT II BUFFER OVERFLOWS AND SNIFFERS

9

Significance of Buffer Overflow Vulnerability - Why Programs/Applications is Vulnerable - Reasons for Buffer Overflow Attacks - Methods of Ensuring that Buffer Overflows are Trapped - Sniffers - Active and Passive Sniffing - ARP Poisoning and Counter measures - Man in the Middle Attacks - Spoofing and Sniffing Attacks - Sniffing Countermeasures.

# UNIT III SQL INJECTION

9

Attacking SQL Servers - Sniffing - Brute Forcing and Finding Application Configuration Files - Input Validation Attacks - Preventive Measures - Web Application Threats - Web Application Hacking - Cross Site Scripting / XSS Flaws / Countermeasures Correct Web Application Set-up.

#### UNIT IV WEB APPLICATION SECURITY AND TECHNOLOGIES

Core Defence Mechanisms - Handling User Access - Authentication - Session Management - Access Control - Web Application Technologies - HTTP Protocol - Requests - Responses and Methods - Encoding Schemes - Server Side Functionality Technologies (Java, ASP, PHP).

#### UNIT V ATTACKING AUTHENTICATION

9

Attacking Session Management - Design Flaws in Authentication Mechanisms Attacking Forgotten Password Functionality - Attacking Password Change Functions - Countermeasures to Authentication Attacks - Attacking Other Users - Reflected XSS Vulnerabilities - Stored XSS Vulnerabilities - DOM-Based XSS Vulnerabilities - HTTP Header Injection, Counter Measures to XSS.

**TOTAL: 45 PERIODS** 

#### **TEXT BOOKS:**

- 1. Patrick Engebretson, "The Basics of Hacking and Penetration Testing", Elsevier, 2013.
- 2. Rajat Khare, "Network Security and Ethical Hacking", Luniver Press, 2006.

#### REFERENCES:

 AnkitFadia, Manu Zacharia, Thomson "Network Intrusion Alert: An Ethical Hacking Guide to Intrusion Detection", Course Technology PTR, 2007.

- 2. Thomas Mathew, "Ethical Hacking", OSB Publisher, 2003.
- 3. Stuart McClure, Joel Scambray and George Kurtz, "Hacking Exposed: Network Security Secrets & Solutions", McGraw-Hill, 2005.
- 4. Jon Erickson, "Hacking: The Art of Exploitation", Second Edition, No Starch Press, 2008.
- 5. Dafydd Stuttard, "The Web Application Hacker's Handbook", Second Edition, Wiley, 2011.

# **WEB REFERENCES:**

- 1. https://swayam.gov.in/nd1\_noc19\_cs68/preview
- 2. https://nptel.ac.in/courses/106105217/
- 3. https://medium.com/quick-code/the-best-ethical-hacking-video-tutorials-for-everyone-e0cbd465b03c

## **ONLINE RESOURCES:**

- https://www.oreilly.com/library/view/ethical-hacking/ 9781491978375/
- 2. https://www.guru99.com/ethical-hacking-tutorials.html

#### **OUTCOMES:**

# Upon completion of the course, the students should able to

- 1. Obtain knowledge about Ethical hacking and basics of web application attacks(K3)
- 2. Learn about various types of attacks, attackers and security threats and vulnerabilities present in the computer system. (K1)
- 3. Examine how social engineering can be done by attacker to gain access of useful & sensitive information about the confidential data.(K2)
- 4. Review and practice computer and network etiquette and ethics found in working environments.(K3)
- 5. Acquire knowledge of the tools, techniques and ethical issues likely to face the domain of ethical hacking and ethical responsibilities (K3)
- 6. Evaluate best practices in security concepts to maintain confidentiality, integrity and availability of computer systems (K3)

# **CO-PO, PSO MAPPING:**

	P01	P02	PO3	P04	P05	P06	P07	P08	P09	PO10	P011	PO12	PSO1	PSO2
CO1	3	2	2	-	3	-	-	-	-	-	-	-	2	1
CO2	2	3	1	-	2	-	-	-	-	-	1	-	3	2
CO3	1	-	3	2	-	-	-	-	1	-	-	-	3	2
CO4	1	-	2	3	-	3	-	-	-	2	-	-	2	1
CO5	2	1	2	-	-	-	2	2	1	-	-	3	2	3
CO6	3	2	2	1	-	-	-	1	1	2	-	1	2	2

# **PROFESSIONAL ELECTIVES - III**

20CSEL706	MULTI-CORE ARCHITECTURES	L	Т	P	С	
SDG NO. 4 & 9	AND PROGRAMMING	3	0	0	3	

# **OBJECTIVES:**

- To understand the need for Multi-core processors and their architectures
- To understand the challenges in Parallel and Multi-threaded programming
- To learn about the various Parallel Programming paradigms
- To develop Multi-core programs and design parallel solutions

#### UNIT I MULTI-CORE PROCESSORS

9

Single core to Multi-core Architectures - SIMD and MIMD Systems-Interconnection Networks-Symmetric and Distributed Shared Memory Architectures- Cache Coherence - Performance Issues - Parallel Program Design.

# UNIT II PARALLEL PROGRAM CHALLENGES

q

Performance - Scalability - Synchronization and Data Sharing - Data Races - Synchronization Primitives (Mutexes, Locks, Semaphores, Barriers) - Deadlocks and LiveLocks - Communication between Threads (Condition Variables - Signals - Message Queues and Pipes).

# UNIT III SHARED MEMORY PROGRAMMING WITH OpenMP 9

OpenMP Execution Model - Memory Model - OpenMP Directives - Worksharing Constructs - Library functions - Handling Data and Functional Parallelism - Handling Loops - Performance Considerations

## UNIT IV DISTRIBUTED MEMORY PROGRAMMING WITH MPI

MPI Program Execution - MPI Constructs - Libraries - MPI Send and Receive - Point-to-Point and Collective Communication - MPI Derived Data Types - Performance Evaluation.

#### UNIT V PARALLEL PROGRAM DEVELOPMENT

9

9

Case studies - n-body Solvers - Tree Search - OpenMP and MPI Implementations and Comparison.

**TOTAL: 45 PERIODS** 

### **TEXT BOOKS:**

- 1. Peter S. Pacheco, "An Introduction to Parallel Programming", Morgan-Kauffman/Elsevier, 2011.
- 2. Darryl Gove, "Multicore Application Programming for Windows, Linux, and Oracle Solaris", Pearson, 2011 (Unit 2).

#### REFERENCES:

- 1. Michael J Quinn, "Parallel programming in C with MPI and OpenMP", Tata McGraw Hill, 2003.
- 2. Shameem Akhter and Jason Roberts, "Multi-core Programming", Intel Press, 2006.
- 3. Yan Solihin, "Fundamentals of Parallel Multicore Architecture" CRC press, 2015.
- 4. John L. Hennessey and David A. Patterson, "Computer Architecture A Quantitative Approach", Morgan Kaufmann / Elsevier, 5th edition, 2012.
- 5. Richard Y. Kain, "Advanced Computer Architecture a Systems Design Approach", Prentice Hall, 2011.

#### WEB REFERENCES:

1. https://swayam.gov.in/nd1\_noc19\_cs45/preview

# **ONLINE RESOURCES:**

- 1. https://youtube.be/FauseE2FtUsY
- 2. https://slideplayer.com/slide/7106313/&9784375

#### **OUTCOMES:**

# Upon completion of the course, the student should be able to:

- 1. Understand the basics of Multi-core Architectures. (K2)
- 2. Understand the challenges in Parallel and Multithreaded programming. (K2)

- 3. Explain about the various Parallel Programming paradigms and solutions.(K2)
- 4. Identify the issues in programming Parallel Processors.(K2)
- 5. Write programs using Open MP and MPI. (K3)
- 6. Compare and contrast programming for Serial Processors and programming for Parallel Processors.(K2)

# CO-PO, PSO MAPPING:

	P01	P02	PO3	P04	P05	P06	P07	P08	PO9	PO10	PO11	PO12	PSO1	PSO2
CO1	2	2	1	2	2	1	2	-	1	2	-	1	3	1
CO2	2	3	1	2	2	1	2	-	1	2	-	1	3	1
CO3	2	1	2	2	2	1	1	1	1	1	2	2	3	1
CO4	3	2	1	1	2	1	-	-	1	2	2	3	3	1
CO5	2	2	1	2	2	1	-	-	1	2	2	3	3	1
C06	2	2	-	1	2	1	-	-	1	2	2	3	3	1

# **PROFESSIONAL ELECTIVES - III**

20CSEL707	WEB ANALYTICS	L	Т	Р	С	
SDG NO. 4	WED AWALYTICS	3	0	0	3	

# **OBJECTIVES:**

- To know the importance of qualitative data, get insights and techniques.
- To develop customer-centric approach in dealing with data.
- To know the principles, tools and methods of web intelligence.
- To apply analytics for business situations.

## UNIT I INTRODUCTION

9

Web Analytics – Basics – Traditional Ways – Expectations – Data Collection – Click stream Data – Weblogs – Beacons – JavaScript Tags – Packet Sniffing – Outcomes data – Competitive data – Search Engine Data.

## UNIT II STRATEGIES FOR ANALYTICS

9

Qualitative Analysis – Customer Centricity – Site Visits – Surveys – Questionnaires – Website Surveys – Post visits – Creating and Running-Benefits of surveys – Critical components of successful strategy.

## UNIT III CONCEPTS OF WEB ANALYTICS

Web Analytic concepts – URLS – Cookies – Time on site – Page views – Understand standard reports – Website content quality – Navigation reports (top pages, top destinations, site overlay). – Search Analytics – Internal search, SEO and PPC – Measuring Email and Multichannel Marketing - Competitive intelligence and Web 2.0 Analytics – Segmentation – Connectable reports.

#### UNITIV GOOGLE ANALYTICS

9

9

Analytics - Cookies - Accounts vs Property - Tracking Code - Tracking Unique Visitors - Demographics - Page Views & Bounce Rate Acquisitions - Custom Reporting.

#### UNIT V ADVERTISING AND PROMOTION

9

Goals & Funnels – Filters - Ecommerce Tracking - Real Time Reports - Customer Data Alert - Adwords Linking - Adsense Linking - Attribution Modeling - Segmentation - Campaign Tracking - Multi-Channel Attribution.

**TOTAL: 45 PERIODS** 

#### **TEXT BOOKS:**

- 1. Avinash Kaushik, "Web Analytics 2.0: The Art of Online Accountability and Science Of Customer Centricity", 1st edition, Sybex, 2009.
- 2. Jason Burby, Shane Atchison, Jim Sterne, "Actionable Web Analytics: Using Data to Make Smart Business Decisions", 1st edition, Sybex, 29 May 2007

#### REFERENCES:

- 1. Michael Beasley, "Practical Web Analytics for User Experience: How Analytics can help you Understand your Users", Morgan Kaufmann, 2013.
- 2. Magy Seif El-Nasr, Anders Drachen, Alessandro Canossa, eds., "Game Analytics: Maximizing the Value of Player Data", Springer, 2013.
- 3. Bing Liu, "Web Data Mining: Exploring Hyperlinks, Content, and Usage Data", 2nd Edition, Springer, 2011.
- 4. Justin Cutroni, "Google Analytics", O'Reilly, 2010.
- 5. Eric Fettman, Shiraz Asif, FerasAlhlou, "Google Analytics Breakthrough", John Wiley & sons, 2016.

#### WEB REFERENCES:

- 1. https://www.simplilearn.com/web-analytics-guide-for-newbies-article
- 2. https://www.tutorialspoint.com/web\_analytics/web\_analytics\_tutorial.pdf

#### ONLINE RESOURCES:

- 1. https://www.techtarget.com/searchbusinessanalytics/definition/Web-analytics
- 2. https://www.optimizely.com/optimization-glossary/web-analytics/

#### **OUTCOMES:**

# Upon completion of the course, the student should be able to:

- 1 Know the concepts and terminologies related to web analytics. (K1)
- 2 Explore various parameters used for web analytics and their impact. (K3)
- 3 Explore the use of tools and techniques of web analytics. (K3)
- 4 Get experience on websites, web data insights and conversions. (K2)
- 5 Find out the applications of IoT in real time scenario.(K3)
- 6 List the quantifiable and measurable data of your website with the aim of understanding and optimizing the web usage. (K2)

# **CO-PO, PSO MAPPING:**

	P01	PO2	PO3	P04	PO5	P06	P07	P08	PO9	PO10	P011	PO12	PSO1	PSO2
CO1	3	2	3	2	-	-	-	-	2	-	-	3	3	2
CO2	3	3	3	2	-	-	-	-	2	-	-	2	3	2
CO3	3	3	3	2	-	2	-	-	2	-	-	2	3	2
CO4	3	3	3	3	-	-	-	-	2	-	-	3	3	2
CO5	3	3	3	3	-	-	-	-	- 1	-	- 1	-	3	2
C06	3	3	3	3	-	-	-	-	-	-	-	-	3	2

# **PROFESSIONAL ELECTIVES - III**

20CSEL708	IT SECURITY COMPLIANCE AND	L	T	Р	С	
SDG NO. 4	FORENSICS	3	0	0	3	

# **OBJECTIVES:**

- To understand the current security landscape, including the nature of threat and vulnerabilities
- To justify the need for appropriate strategies and processes for disaster recovery and fault tolerance
- To Know about the emerging security solutions for Web and Email
- To assess the current information security compliance and network forensics security tools, evidence and investigations

#### UNIT I INFORMATION SECURITY FUNDAMENTALS

Importance of Computer and Network Security – Confidentiality – Integrity-Availability-Accountability – Non-repudiation - Threats and Countermeasures- Policies and Standards – Authentication overview – Authentication credentials & protocols – Authentication services: LDAP, RADIUS, TACACS –Best practices for secure authentication – Authorization and access control models – Implementing access control on Windows and Unix

## UNIT II NETWORK SECURITY & SERVER SECURITY

9

9

Best Practices for Network Security - Securing Network Transmission - Analyzing Security Requirements for Network Traffic- Defining Network Perimeters - Data Transmission Protection Protocols - Server Roles and Baselines - Securing Network Infrastructure Servers- Securing Domain Controllers - Securing File, Print and Application Servers.

# UNITIII APPLICATION SECURITY AND DISASTER RECOVERY ASSURANCE 9

Web Browser Security - Email Security - Planning for the worst - Creating a Backup Strategy - Designing for Fault Tolerance.

# UNIT IV INFORMATION SECURITY COMPLIANCE

9

Develop an Information System Strategy - Integrate security into an organization - Security compliance management and auditing - Information security program metrics.

## UNITY FORENSICS AND SECURITY

9

Managing Updates - Auditing and Logging- Secure Remote Administration - Intrusion Detection - Honeypots - Forensics: Understanding Evidence - Gathering Evidence on a Live System - Preparing a Hard Drive Image - Searching for Data on a Hard Drive - Forensic Laboratories - Forensics Tools - Network Forensics: Network Security Tools - Incidence response - Network evidence and investigation.

**TOTAL: 45 PERIODS** 

#### TEXT BOOKS:

- 1. Cole, Eric, Rachelle Reese, Ronald L. Krutz, and James Conley, "Network Security Fundamentals", United Kingdom: Wiley, John Sons, 2008. (ISBN No.:978-0-470-10192-6).
- 2. Jason Andress, Mark Leary, "Building a Practical Information Security Program", Syngress Publication, 2017,

#### REFERENCES:

- 1. John Sommons, "The Basics of Digital Forensics The Primer for Getting Startedin Digital Forensics", Syngress Publication, 2012.
- 2. Joshi, James, Bruce S. Davie, and Saurabh Bagchi, "Network Security: Know It All", United States: Morgan Kaufmann Publishers In, 2008. (ISBN No.: 978-0-12-374463-0).
- 3. Ciampa, Mark. "Security Guide to Network Security Fundamentals". 4th edition, Boston, MA:Course Technology, Cengage Learning, 2011. (ISBN No.: 978-1-111-64012-5)
- 4. Thomas R, "Information Security Fundamentals", 2nd edition, CRC Press.Boca Raton, FL: Auerbach Publications, 2014. (ISBN No.: 978-1-4398-1063-7)
- 5. Vacca, John R., ed. "Network and System Security" UnitedStates:SyngressMedia,U.S., 2010. (ISBN No.: 978-1-59749-535-6).

#### WEB REFERENCES:

- 1. https://www.google.com/search?q=information+security+fundamentals +pdf&oq=INFORMATION+SECURITY+FUNDAMENTALS+&aqs=chrome.2. 69i57j0i512l9.21467j0j7&sourceid=chrome&ie=UTF-8
- 2. https://www.cgi.com/sites/default/files/2019-08/cgi-understandingcybersecurity-standards-white-paper.pdf
- 3. https://www.google.com/search?q=forensics+and+security&oq=FOREN SICS+AND+SECURITY&aqs=chrome.0.0i512j0i22i30l7j0i22i30i457j0i22i 30.6488j1j7&sourceid=chrome&ie=UTF-8

#### **OUTCOMES:**

# Upon completion of the course, the student should be able to

- 1. Remember various vulnerabilities of computer network systems, as well as the different modes of attack. (K1)
- 2. Understand design techniques to prevent security attacks. (K2)
- $3. \quad Summarize about the emerging security solutions for Web and Email. (K2)\\$
- 4. Apply and Build disaster recovery and fault tolerance systems.(K3)
- 5. Identify the need for information security compliance, forensics and security.(K3)
- 6. Understand Network Security Tools and Applications.(K2)

#### CO-PO, PSO MAPPING:

	P01	PO2	PO3	P04	PO5	P06	P07	PO8	PO9	PO10	P011	PO12	PSO1	PSO2
CO1	3	1	1	1	3	2	-	2	1	-	1	3	2	2
CO2	3	2	1	1	3	2	-	1	1	-	1	3	3	1
CO3	3	3	3	3	3	3	-	2	3	-	3	3	3	3
CO4	3	3	3	3	3	3	-	2	3	-	3	3	3	3
CO5	3	1	2	2	3	2	-	2	1	-	2	3	2	2
C06	3	1	2	1	3	2	-	2	1	-	1	3	3	2

# **PROFESSIONAL ELECTIVES - III**

20MEPC70	ROBOTICS AND APPLICATIONS	L	Т	Р	С	
SDG NO. 4 & 9	ROBOTICS AND APPLICATIONS	3	0	0	3	]

# **OBJECTIVES:**

- Learn the basics of Robotics and their applications
- Study the need for various Sensors and Drives in robotics
- Gain thorough knowledge about the Robot Kinematics and Path Planning and different Trajectories
- Apply the programming of Robots in contemporary use

#### UNIT I INTRODUCTION TO ROBOTICS

9

Basics - Types - Mobility - Terrain - Components Classification and Performance Characteristics.

#### **UNIT II WORKING COMPONENTS FOR ROBOTS**

9

Drives - Electric - Hydraulic and Pneumatic Drives - Tactile sensors - Proximity and Range Sensors - Acoustic Sensors - Vision Sensor Systems - Image Processing and Analysis - Image Data Reduction - Segmentation - Feature Extraction - Object Recognition.

### UNIT III ROBOT KINEMATICS AND DYNAMICS

9

Kinematics of Manipulators - Rotational - Translation and Transformation - Homogeneous Transformations - Denavat Hartenberg Representation - Inverse Kinematics - Linearization of Robot Dynamics, State Variable Continuous and Discrete Models.

## UNIT IV PATH PLANNING

Types of Trajectories - Trajectory Planning and Avoidance of Obstacles - Path Planning - Skew Motion - Joint Integrated Motion and Straight Line Motion.

#### UNITY APPLICATION OF ROBOTS

9

9

Industrial Automation - Robots for Nuclear - Thermal and Chemical Plants - Remote Controlled Robots - Typical Examples of Automated Industries.

**TOTAL: 45 PERIODS** 

#### TEXT BOOKS:

- 1. Mikell P. Groover, "Industrial Robotics: Technology, Programming and Applications", 2012, 2<sup>nd</sup> Edition, McGraw-Hill Publishers.
- John J. Craig, "Introduction to Robotics, Mechanics and Control", 2010, 3<sup>rd</sup> Edition, Pearson Education.

#### REFERENCES:

- 1. M.W. Spong and M. Vidyasagar, "Robot Dynamics and Control," 2<sup>nd</sup> Edition, John Wiley & Sons, New York, 2012.
- Lorenzo Sciavicco Bruno Siciliano, "Modelling and Control of Robot Manipulators", 1<sup>st</sup> Edition, Springer Science & Business Media, Berlin, 2012.
- Deb.S.R and Sankha Deb, "Robotics Technology and Flexible Automation", Tata McGraw Hill Publishing Company Limited, 2010.
- 4. Klafter.R.D, Chmielewski.T.A, and Noggin's., "Robot Engineering: An Integrated Approach", Prentice Hall of India Pvt. Ltd., 1994.

#### WEB REFERENCES:

- 1. https://nptel.ac.in/courses/112/105/112105249/
- 2. https://www.coursera.org/learn/mobile-robot

#### OUTCOMES:

# Upon completion of the course, the student should be able to

- 1. Understand the necessity and basics of Robotics in real time applications.(K2)
- 2. Explain the components and working principle in Robots. (K2)
- 3. Apply the use of Image Processing, Obstacle detection and Path planning in Robotic applications. (K3)
- 4. Demonstrate the mathematical model of Robotic systems. (K3)
- 5. Apply mathematical modeling in Kinematic behavior. (K3)

#### CO-PO.PSO MAPPING:

	P01	P02	PO3	P04	P05	P06	P07	PO8	PO9	PO10	P011	PO12	PSO1	PSO2
CO1	3	2	2	2	-	2	-	-	-	-	-	1	2	2
CO2	3	2	2	2	-	-	-	-	-	-	-	1	2	2
CO3	3	3	3	3	2	-	-	-	-	-	-	1	3	2
CO4	3	3	3	3	1	-	-	-	-	-	1	2	3	2
CO5	3	3	3	3	1	-	-	-	-	-	-	1	2	2

# **PROFESSIONAL ELECTIVES - IV**

20ITEL803	INTRUSION DETECTION SYSTEMS	L	Т	Р	С	
SDG NO. 4 & 9	INTRUSION DETECTION SYSTEMS	3	0	0	3	]

# **OBJECTIVES:**

- To Compare alternative tools and approaches for Intrusion Detection through quantitative analysis
- To determine the best tool or approach to reduce risk from intrusion.
- To Identify and describe the parts of all intrusion detection systems and characterize new
- To merge IDS technologies according to the basic capabilities all intrusion detection systems share.

#### UNIT I INTRODUCTION

q

The state of threats against computers, and networked systems-Overview of computer security solutions and why they fail-Vulnerability assessment, firewalls, VPN's -Overview of Intrusion Detectionand Intrusion Prevention, Network and Host-based IDS

# UNIT II CLASSES OF ATTACKS AND ITS LAYERS

9

Classes of attacks - Network layer: scans, denial of service, penetration Application layer:software exploits, code injection-Human layer: identity theft, root access-Classes of attackers-Kids/hackers/sopHesitated groups-Automated: Drones, Worms, Viruses

### **UNIT III IDS MODELS**

a

A General IDS model and taxonomy, Signature-based Solutions, Snort, Snort rules, Evaluation of IDS, Cost sensitive IDS

# UNIT IV DETECTION SYSTEMS AND VULNERABILITIES

9

Anomaly Detection Systems and Algorithms-Network Behaviour Based Anomaly Detectors (ratebased)-Host-based Anomaly Detectors-Software Vulnerabilities-State transition, Immunology, Payload Anomaly Detection

## UNIT V ATTACKS AND THREATS

9

Attack trees and Correlation of alerts- Autopsy of Worms and Botnets-Malware detection -Obfuscation, polymorphism- Document vectors. Email/IM security issues-Viruses/Spam-From signatures to thumbprints to zero day detection-InsiderThreat issues-Taxonomy-Masquerade and Impersonation Traitors, Decoys and Deception-Future: Collaborative Security

**TOTAL: 45 PERIODS** 

#### **TEXT BOOKS:**

- Peter Szor, "The Art of Computer Virus Research and Defense", Symantec Press, 2005
- 2. Markus Jakobsson and Zulfikar Ramzan, "Crimeware, Understanding New Attacks and Defenses", 2008

#### REFERENCES:

- 1. Saiful Hasan, "Intrusion Detection System, Kindle Edition", 2018
- 2. Ankit Fadia, "Intrusion Alert: An Ethical Hacking Guide to Intrusion Detection",2007
- 3. Ali A. Ghorbani, Wei Lu, "Network Intrusion Detection and Prevention: Concepts and Techniques", Springer, 2010.
- 4. Carl Enrolf, Eugene Schultz, Jim Mellander, "Intrusion detection and Prevention", McGraw Hill, 2004
- 5. Paul E. Proctor, "The Practical Intrusion Detection Handbook ",Prentice Hall, 2001.

#### **WEB REFERENCES:**

- 1. https://www.intechopen.com/books/intrusion-detection-systems/
- 2. https://www.sans.org/course/intrusion-detection-in-depth
- 3. https://www.cybrary.it/skill-certification-course/ids-ips-certification-raining-course

#### OUTCOMES:

# Upon completion of the course, the student should be able to

- 1. Understand fundamental knowledge of Cyber Security. [K2]
- 2. Analyze various vulnerability and its implementation. [K2]
- 3. Understand basic and fundamental risk management principles as it relates to Cyber Security and Mobile Computing. [K2]

- 4. Implement safer computing to safeguard information using Digital Forensics. [K3]
- 5. Describe basic technical controls in use today, such as firewalls and Intrusion Detection Systems. [K2]
- 6. Illustrate legal perspectives of Cyber Crimes and Cyber Security.[K3]

# CO-PO, PSO MAPPING:

	P01	P02	PO3	P04	P05	P06	P07	P08	PO9	PO10	PO11	PO12	PSO1	PSO2
CO1	1	1	-	-	3	2	-	-	-	-	-	2	3	3
CO2	2	2	2	2	3	1	-	-	-	-	-	2	3	3
CO3	2	2	2	2	3	1	-	-	-	-	-	2	3	3
CO4	2	2	2	2	3	2	-	-	-	-	-	2	3	3
CO5	2	2	2	2	3	2	2	2	1	-	-	2	3	3

# **PROFESSIONAL ELECTIVES - III**

20MGEL701	FOUNDATION SKILLS IN	L	T	P	C	
SDG NO. 9 & 12	INTEGRATED PRODUCT DEVELOPMENT	3	0	0	3	

## **OBJECTIVES:**

- To understand the global trends and development methodologies of various types of products and services.
- To conceptualize, prototype and develop product management plan for a new product based on the type of the new product and development methodology integrating the hardware, software, controls, electronics and mechanical systems.
- To understand requirement engineering and know how to collect, analyze and arrive at requirements for new product development and convert them into design specification.
- To understand system modeling for system, sub-system and their interfaces and arrive at the optimum system specification and characteristics.
- To develop documentation, test specifications and coordinate with various teams to validate and sustain up to the EoL (End of Life) support activities for engineering customer.

## UNIT I FUNDAMENTALS OF PRODUCT DEVELOPMENT

9

Global Trends Analysis and Product decision - Social Trends - Technical Trends-Economical Trends - Environmental Trends - Political/Policy Trends - Introduction to Product Development Methodologies and Management - Overview of Products and Services - Types of Product Development - Overview of Product Development methodologies - Product Life Cycle - Product Development Planning and Management.

# UNIT II REQUIREMENTS AND SYSTEM DESIGN

9

Requirement Engineering - Types of Requirements - Requirement Engineering - traceability Matrix and Analysis - Requirement Management - System Design & Modeling - Introduction to System Modeling - System Optimization - System Specification - Sub-System Design - Interface Design.

#### UNIT III DESIGNAND TESTING

9

Conceptualization - Industrial Design and User Interface Design - Introduction to Concept generation Techniques – Challenges in Integration of Engineering Disciplines - Concept Screening & Evaluation - Detailed Design - Component Design and Verification – Mechanical, Electronics and Software Subsystems - High Level Design/Low Level Design of S/W Program - Types of Prototypes, S/W Testing- Hardware Schematic, Component design, Layout and Hardware Testing – Prototyping - Introduction to Rapid Prototyping and Rapid Manufacturing - System Integration, Testing, Certification and Documentation

# UNIT IV SUSTENANCE ENGINEERING AND END-OF-LIFE (EOL) SUPPORT 9

Introduction to Product verification processes and stages - Introduction to Product Validation processes and stages - Product Testing Standards and Certification - Product Documentation - Sustenance - Maintenance and Repair - Enhancements - Product EoL - Obsolescence Management - Configuration Management - EoL Disposal.

#### UNIT V BUSINESS DYNAMICS - ENGINEERING SERVICES INDUSTRY 9

The Industry - Engineering Services Industry - Product Development in Industry versus Academia –The IPD Essentials - Introduction to Vertical Specific Product Development processes -Manufacturing/Purchase and Assembly of Systems - Integration of Mechanical, Embedded and Software Systems – Product Development Trade-offs - Intellectual Property Rights and Confidentiality – Security and Configuration Management.

**TOTAL: 45 PERIODS** 

#### TEXT BOOK:

- 1. Book specially prepared by NASSCOM as per the MoU.
- 2. Karl T Ulrich and Stephen D Eppinger, "Product Design and Development", Tata McGraw Hill, 5th Edition, 2011.
- 3. John W Newstorm and Keith Davis, "Organizational Behavior", Tata McGraw Hill, 11th Edition, 2005.

#### **REFERENCES:**

- 1. Hiriyappa B, "Corporate Strategy Managing the Business", Author House, 2013.
- 2. Peter F Drucker, "People and Performance", Butterworth Heinemann [Elsevier], Oxford, 2004.
- 3. Vinod Kumar Garg and Venkita Krishnan N K, "Enterprise Resource Planning Concepts", 2nd Edition, Prentice Hall, 2003.
- 4. Mark S Sanders and Ernest J McCormick, "Human Factors in Engineering and Design", McGraw Hill Education, 7th Edition, 2013.

#### WEB REFERENCES:

- 1. https://www.udemy.com/course/strategic-product-management-and-leadership/
- 2. https://www.udemy.com/course/building-insanely-great-products/
- 3. https://www.coursera.org/learn/customer-insights-orientation

#### **ONLINE RESOURCES:**

- 1. https://pursuite-production.s3-ap-southeast-1.amazonaws.com/media/cms\_page\_media/162/FSIPD+0BF+-+2012+F0\_1.pdf
- 2. https:// futureskillsnasscom. edcast. com/ pathways/ product-management-primer-pathway/cards/5603673#

#### **OUTCOMES:**

# Upon completion of the course, the students should be able to

- $1. \ Explain \ the \ basic \ essentials \ of \ product \ development. \ (K2)$
- 2. Discuss the learnings to incorporate effective design for product development. (K2)
- 3. Describe the various tools of innovation & product development process in the Business context. (K2)
- 4. Identify the various process and choose the appropriate tools for designing, development and testing. (K2)

5. Discuss disruptive models / process to manage a product development from start to finish. (K2)  $\,$ 

# CO-PO, PSO MAPPING:

	PO1	PO2	PO3	PO4	PO5	PO6	PO7	PO8	PO9	PO10	PO11	PO12
CO1	3	3	1	2	2	1	1	-	-	2	-	-
CO2	3	3	3	3	2	1	1	-	3	-	2	-
CO3	3	2	3	3	3	1	2	1	3	-	2	3
CO4	3	3	2	3	2	-	-	-	-	2	-	-
CO5	3	3	3	3	2	1	2	1	3	-	3	-

20CSEL801	GREEN COMPUTING	L	Т	Р	С
SDG NO. 4 & 10	GREEN COMPOTING	3	0	0	3

# **OBJECTIVES:**

- To learn the fundamentals of Green Computing
- To analyze the Green computing Grid Framework
- To understand the issues related with Green compliance
- To study and develop various case studies

# UNITI FUNDAMENTALS

9

Green IT Fundamentals: Business - IT and the Environment - Green Computing: Carbon Foot Print - Scoop on Power - Green IT Strategies - Drivers - Dimensions and Goals - Environmentally Responsible Business - Policies - Practices and Metrics

# UNIT II GREEN ASSETS AND MODELING

9

Green Assets: Buildings - Data Centers - Networks and Devices - Green Business Process Management - Modeling - Optimization and Collaboration - Green Enterprise Architecture - Environmental Intelligence - Green Supply Chains - Green Information Systems - Design and Development Models

# UNIT III GRID FRAMEWORK

9

Virtualization of IT systems – Role of Electric Utilities - Telecommuting - Teleconferencing and Teleporting – Materials recycling – Best ways for Green PC – Green Data center – Green Grid framework

# UNIT IV GREEN COMPLIANCE

9

Socio cultural aspects of Green IT – Green Enterprise Transformation Roadmap – Green Compliance: Protocols - Standards and Audits – Emergent Carbon Issues - Technologies and Future.

# UNITY CASE STUDIES

9

The Environmentally Responsible Business Strategies (ERBS) – Case Study Scenarios for Trial Runs – Case Studies – Applying Green IT Strategies and Applications to a Home - Hospital - Packaging Industry and Telecom Sector

**TOTAL: 45 PERIODS** 

# **TEXT BOOKS:**

- 1. Bhuvan Unhelkar "Green IT Strategies and Applications" Using Environmental Intelligence, CRC Press, June 2014.
- 2. Woody Leonhard, Katherine Murray "Green Home computing for dummies", August 2012.

# REFERENCES:

- 1. Alin Gales, Michael Schaefer, Mike Ebbers, "Green Data Center: steps for the Journey", Shroff IBM/rebook, 2011.
- 2. John Lamb, "The Greening of IT" Pearson Education, 2009.
- 3. Jason Harris "Green Computing and Green IT Best Practices on regulations & industry", Lulu.com, 2008
- 4. Carl Speshocky "Empowering Green Initiatives with IT" John Wiley & Sons, 2010.
- 5. Wu Chun Feng (editor) "Green computing: Large Scale energy efficiency", CRC Press

# **WEB REFERENCES:**

- 1. https://www.tutorialspoint.com/environmental\_studies/environmental\_studies\_towards\_sustainable\_future.htm
- 2. https://www.javatpoint.com/green-computing

# **OUTCOMES:**

# Upon completion of the course, the students should be able to

- 1. Understand green computing fundamentals to minimize negative impacts on the environment (K2)
- 2. Discuss Green Assets, Green Process Management towards optimization and collaboration (K2)
- 3. Develop models that can reduce paper waste and carbon footprint for Green Information System (K3)
- 4. Explain different ways towards green PC, green Data Centre and green Grid (K2)
- 5. Summarize cultural aspects, protocols and standards of green computing (K2)
- 6. Apply Green IT Strategies to various sectors to create green society (K3)

# CO-PO, PSO MAPPING:

	P01	PO2	PO3	P04	PO5	P06	P07	P08	PO9	PO10	PO11	PO12	PSO1	PSO2
CO1	3	2	2	2	-	1	1	-	-	1	1	2	3	2
CO2	2	3	1	2	-	1	2	-	1	2	1	1	2	2
CO3	3	3	2	2	-	1	1	-	1	2	2	3	2	1
CO4	3	2	1	-	-	1	1	-	2	1	1	1	2	2
CO5	2	1	2	1	-	1	-	-	2	2	1	2	1	1
CO6	3	3	2	1	-	1	1	-	2	1	2	1	3	2

# PROFESSIONAL ELECTIVES - IV

20CSEL802	DEEP LEARNING PRINCIPLES	L	Т	Р	С
SDG NO. 4 & 9	AND PRACTICES	3	0	0	3

# **OBJECTIVES:**

- To study the concepts of Deep Learning
- To introduce Dimensionality Reduction techniques
- To illustrate Deep Learning techniques to support Real-time applications
- To examine the case studies of Deep Learning techniques

# **UNIT I INTRODUCTION**

9

Introduction to Machine Learning-Linear Models - SVMs - Perceptrons - Logistic Regression -Introduction to Neural Networks - Shallow Network - Training a Network - Loss Functions - Back Propagation and Stochastic Gradient Descent-Neural Networks as Universal Function.

# UNIT II CONCEPTS OF DEEP LEARNING

9

History of Deep Learning - Probabilistic Theory of Deep Learning - Back Propagation -Regularization -Batch Normalization-VC Dimension - Neural Networks-Deep Vs Shallow Networks- Convolutional Networks-Generative Adversarial Networks (GAN) - Semi-supervised Learning.

# **UNIT III METRIC LEARNING**

9

Principle Component Analysis – Linear Discriminant Analysis- Manifolds - Metric Learning -Auto Encoders -Dimensionality Reduction in Networks - Introduction to Convolution Network - Architectures –AlexNet – Visual Geometry Group –Inception–Residual Network.

# UNIT IV OPTIMIZATION

Optimization in Deep Learning-Non-Convex Optimization for Deep Networks-Stochastic optimization-Generalization in Neural Networks-Spatial Transformer Networks-Recurrent networks – Long Short Term Memory-Recurrent Neural Network Language Models-Word Level.

# **UNIT VADVANCED TECHNIQUES**

9

ImageNet - Object Detection - Audio WaveNet - Natural Language Processing - Word2Vec Model - Joint Detection-Bio Informatics-Face Recognition-Scene Understanding-Gathering Image Captions.

**TOTAL: 45 PERIODS** 

#### **TEXT BOOKS:**

- 1. Cosma Rohilla Shalizi, "Advanced Data Analysis from an Elementary Point of View", Carnegie Mellon University, Cambridge University Press (March 21, 2021); eBook.
- 2. Deng and Yu, "Deep Learning: Methods and Applications", Now Publishers, 2013.

# **REFERENCES:**

- 1. Ethem Alpaydin, "Introduction to Machine Learning (Adaptive Computation and Machine Learning)", The MIT Press 2004.
- 2. Stephen Marsland, "Machine Learning: An Algorithmic Perspective", CRC Press, 2009.
- 3. Richard O. Duda, Peter E. Hart, David G. Stork, "Pattern Classification", Wiley, Second Edition.
- 4. Christopher Bishop, "Pattern Recognition and Machine Learning", illustrated Edition, Springer, 2006.
- 5. Ian Goodfellow and Yoshua Bengio and Aaron Courville, "Deep Learning (Adaptive Computation and Machine Learning series)", An MIT Press book, 2016.

#### **WEB REFERENCES:**

- 1. https://nptel.ac.in/courses/106105215/
- 2. https://nptel.ac.in/courses/106106201/
- 3. https://www.coursera.org/specializations/deep-learning

#### **ONLINE RESOURCES:**

- 1. https://www.simplilearn.com/deep-learning-tutorial
- 2. https://www.tutorialspoint.com/machine\_learning/deep\_machine\_learning.htm

# **OUTCOMES:**

# Upon completion of the course, the students should be able to

- 1. Differentiate various learning approaches and to interpret the concepts of Machine Learning. (K2)
- 2. Understand the history of Deep Learning and theory behind Deep Learning techniques and analyze it.(K2)
- 3. Compare the different Dimensionality Reduction techniques and study about Convolution network technique.(K2)
- 4. Illustrate the working of Optimization techniques in Deep Learning.(K3)
- 5. Identify the case studies in Deep Learning and identify its applicability in real life problems.(K3)
- 6. Examine advanced techniques in Deep Learning like image detection, Bio Informatics-Face Recognition.(K3)

# CO-PO, PSO MAPPING:

	P01	P02	PO3	P04	PO5	P06	P07	P08	PO9	PO10	PO11	PO12	PSO1	PSO2
CO1	3	-	1	-	2	-	-	-	2	1	-	3	3	1
CO2	2	-	1	-	3	-	-	-	2	1	-	2	3	1
CO3	3	-	1	-	2	-	-	-	2	1	-	3	3	1
CO4	3	-	1	-	2	-	-	-	2	1	-	2	3	1
CO5	3	-	1	-	3	-	-	-	2	1	1	2	3	1
C06	3	-	1	-	2	-	-	-	2	1	-	2	2	1

# **PROFESSIONAL ELECTIVES - IV**

20CSEL803	<b>BLOCK CHAIN AND CRYPTO CURRENCY</b>	ш	Т	Р	С
SDG NO. 4&9	TECHNOLOGIES	3	0	0	3

# **OBJECTIVES:**

- Understand how Block Chain systems (Bitcoin and Ethereum) work
- To securely interact with them
- Design, build, deploy Smart Contracts and Distributed applications
- Integrate ideas from Block Chain technology into their own projects



UNIT I BASICS 9

Distributed Database - Two General Problem - Byzantine General Problem and Fault Tolerance - Hadoop Distributed File System - Distributed Hash Table - ASIC Resistance - Turing Complete - Cryptography - Hash Function - Digital Signature - ECDSA - Memory Hard Algorithm-Zero Knowledge Proof.

# UNIT II BLOCKCHAIN

9

Introduction, Advantage Over Conventional Distributed Database - Block Chain Network - MiningMechanism - DistributedConsensusMerkle Patricia Tree - Gas Limit - Transactions and Fee - Anonymity - Reward - Chain Policy - Life of Block Chain Application - Soft & Hard Fork - Private and Public Block Chain.

# UNIT III DISTRIBUTED CONSENSUS

9

Nakamoto Consensus - Proof of Work - Proof of Stake - Proof of Burn - Difficulty Level- Sybil Attack - Energy Utilization and Alternate.

# **UNIT IV CRYPTOCURRENCY**

9

Crypto Currency: History - Distributed Ledger - Bit coin Protocols - Mining Strategy and Rewards - Ethereum - Construction, - DAO - Smart Contract - GHOST - Vulnerability - Attacks - Side Chain, Name coin

# UNIT V CRYPTO CURRENCY REGULATION AND BLOCK CHAIN APPLICATIONS

9

Crypto Currency Regulation: Stakeholders - Roots of Bit coin- Legal Aspects - Crypto Currency Exchange-Black Market and Global Economy-Block chainApplications: Internet of Things-Medical Record Management System-Domain Name Service - Future of Block Chain.

**TOTAL: 45 PERIODS** 

#### TEXT BOOK:

- 1. Arvind Narayanan, Joseph Bonneau, Edward Felten, Andrew Miller and Steven Goldfeder, "Bitcoin and Crypto Currency Technologies: A Comprehensive Introduction", Princeton University Press (July 19,2016).
- 2. Narayanan et al., "Bit coin and Crypto currency Technologies: A Comprehensive Introduction," Princeton University Press, 2016.

#### **REFERENCES:**

- Antonopoulos, "Mastering Bit coin: Unlocking Digital Crypto currencies", O'Reilly Media Inc., 2015.
- 2. Dr. Gavin Wood, "ETHEREUM: A Secure Decentralized Transaction Ledger," Yellowpaper, 2014.

- 3. Mastering Bitcoin: Unlocking Digital Crypto currencies, by Andreas M Antonopoulos 2018.
- 4. Henning Diedrich, Ethereum: Block chains, Digital Assets, Smart Contracts, and Decentralized Autonomous Organizations-2016.
- 5. Don and Alex Tapscott, "Block chain Revolution". Portfolio Penguin 2016.

# WEB REFERENCES:

1. https://www.blockchain.com/

# ONLINE RESOURCES:

- 1. https://www.pwc.com/us/en/industries/financial-services/ fintech/bitcoin-blockchain-cryptocurrency.html
- 2. https://www.investopedia.com/terms/b/blockchain.asp

#### **OUTCOMES:**

# Upon completion of the course, the student should be able to

- 1 Understand Design principles of Bit coin and Ethereum. (K2)
- 2 Ability to extract the knowledge of Nakamoto consensus. (K2)
- 3 List and describe differences between proof-of-work and proof-of-stake consensus. (K1)
- 4 Design, build and deploy a Distributed application. (K3)
- 5 Ability to analyze the algorithms developed for bit coin mining. (K2)
- 6 Identify the security, privacy and efficiency of a given Block Chain system.(K1)

# CO-PO, PSO MAPPING:

	P01	PO2	PO3	P04	PO5	P06	P07	PO8	PO9	PO10	PO11	PO12	PSO1	PSO2
CO1	3	2	2	2	2	2	-	-	1	-	2	3	3	2
CO2	3	2	3	2	-	2	-	-	-	-	3	2	3	2
CO3	3	1	3	2	1	2	-	-	-	-	2	3	3	2
CO4	3	2	2	2	3	2	-	-	1	-	2	2	3	2
CO5	3	1	2	2	3	2	1	-	2	3	2	2	3	2
C06	3	2	2	1	2	2	-	-	1	-	2	3	3	2

20CSEL804 SDG NO. 4 & 9

**SOFTWARE QUALITY ASSURANCE** 

L T P C 3 0 0 3

# **OBJECTIVES:**

- Understand the basic tenets of software quality and quality factors.
- Be exposed to the Software Quality Assurance (SQA) architecture and the details of SQA components.
- Understand how the SQA components can be integrated into the project life cycle.
- Be familiar with the software quality infrastructure and exposed to the management components of software quality.

# UNIT I INTRODUCTION TO SOFTWARE QUALITY & ARCHITECTURE

9

Need for Software quality – Quality Challenges – Software Quality Assurance (SQA) – Definition and Objectives – Software Quality Factors- McCall's Quality Model – SQA System and Architecture – Software Project Life Cycle Components – Pre Project Quality Components – Development and Quality Plans.

# UNIT II SQA COMPONENTS AND PROJECT LIFE CYCLE

9

Software Development Methodologies – Quality Assurance Activities in the Development Process-Verification & Validation – Reviews – Software Testing – Software Testing Implementations – Quality of Software Maintenance – Pre-Maintenance of Software Quality Components – Quality Assurance Tools – CASE Tools for Software Quality – Software Maintenance Quality – Project Management.

# UNIT III SOFTWARE QUALITY INFRASTRUCTURE

9

Procedures and work instructions – Templates – Checklists – 3S Developmenting – Staff Training and Certification Corrective and Preventive Actions – Configuration Management – Software Change Control – Configuration Management Audit - Documentation Control – Storage and Retrieval.

# **UNIT IV SOFTWARE QUALITY MANAGEMENT & METRICS**

9

Project Process Control – Computerized Tools - Software Quality Metrics – Objectives of Quality Measurement – Process Metrics – Product Metrics –

Implementation – Limitations of Software Metrics – Cost of Software Quality – Classical Quality Cost Model – Extended Model – Application of Cost Model.

# UNIT V STANDARDS, CERTIFICATIONS & ASSESSMENTS 9

Quality Management Standards – ISO 9001 and ISO 9000-3 – Capability Maturity Models – CMM and CMMI Assessment Methodologies - Bootstrap Methodology – SPICE Project – SQA Project Process Standards – IEEE st 1012 & 1028 – Organization of Quality Assurance – Department Management Responsibilities – Project Management Responsibilities – SQA Units and Other Actors in SQA Systems.

**TOTAL: 45 PERIODS** 

#### **TEXT BOOK:**

- 1. Daniel Galin, "Software Quality Assurance", Pearson Publication, 2009.
- 2. Alan C. Gillies, "Software Quality: Theory and Management", International Thomson Computer Press, 1997.

#### REFERENCES:

- 1. Alan C. Gillies, "Software Quality: Theory and Management", International Thomson Computer Press, 1997.
- 2. Milind Limaye, "Software Quality Assurance", TMH, New Delhi, 2011
- 3. Claude Y. Laporte, Alain April, "Software Quality Assurance", Wiley-IEEE Computer Society Pr, 1st Edition (January 4, 2018)
- 4. G. Gordon Schulmeyer, James I. McManus, "Handbook of Software Quality Assurance", Prentice Hall, 3rd Edition (8 September 1998).
- 5. R. Chopra, "Software Quality Assurance: A Self-Teaching Introduction", Mercury Learning & Information, Illustrated Edition (13 April 2018)

# WEB REFERENCES:

- 1. https://nptel.ac.in/courses/110105039/
- 2. https://nptel.ac.in/courses/106105087/

# **ONLINE RESOURCES:**

- 1. http://www.softwareqatest.com/
- https://www.tutorialride.com/software-testing/software-qualityassurance.html

# **OUTCOMES:**

# Upon completion of the course, the students should be able to

- 1. Utilize the concepts in software development life cycle.(K3)
- 2. Demonstrate their capability to adopt quality standards.(K2)
- 3. Estimate the quality of software products.(K3)
- 4. Apply the concepts in preparing the quality plan & documents.(K3)
- 5. Understand standards and certifications.(K2)
- 6. Apply techniques of quality assurance for typical applications (K3)

# CO-PO, PSO MAPPING:

	P01	PO2	PO3	P04	P05	P06	P07	P08	P09	PO10	PO11	PO12	PSO1	PSO2
CO1	3	1	2	1	1	2	-	-	-	-	2	2	3	2
CO2	3	1	3	2	2	2	-	-	-	1	2	2	2	2
CO3	3	1	2	2	1	2	-	-	1	1	1	2	3	2
CO4	3	1	2	2	2	2	-	-	-	-	2	2	3	3
CO5	2	1	2	2	2	2	1	1	1	2	2	3	3	2
C06	2	1	2	2	2	2	-	-	- 1		2	2	3	3

# **PROFESSIONAL ELECTIVES - IV**

20CSEL805	SPEECH PROCESSING	L	Т	Р	C	
SDG NO. 4 & 10	SPEECH PROCESSING	3	0	0	3	

# **OBJECTIVES:**

- To understand the fundamentals of Speech Processing
- To explore the various Speech Models, Phonetics and Pronunciation
- $\bullet \ \ Toperform \, Wavelet \, analysis \, of \, Speech$
- $\bullet \ \ To \ understand \ the \ concepts \ of \ Speech \ Recognition$

# UNIT I INTRODUCTION

9

Introduction – Knowledge in Speech and Language Processing – Ambiguity – Models and Algorithms – Language – Thought – Understanding – Regular Expression And Automata – Words & Transducers – N Grams.

# UNIT II SPEECH MODELLING

Word Classes and Part of Speech Tagging – Hidden Markov Model - Computing Likelihood: The Forward Algorithm – Training Hidden Markov Model – Maximum Entropy Model – Transformation – Based Tagging – Evaluation and Error Analysis – Issues in Part of Speech Tagging – Noisy Channel Model for Spelling.

# UNIT III SPEECH PRONUNCIATION AND SIGNAL PROCESSING 9

Phonetics – Speech Sounds and Phonetic Transcription – Articulatory Phonetics – Phonological Categories and Pronunciation Variation – Acoustic Phonetics and Signals.

# UNIT IV SPEECH IDENTIFICATION

9

Speech Synthesis – Text Normalization - Phonetic Analysis – Prosodic Analysis – Diphone Waveform Synthesis – Unit Selection Waveform Synthesis – Evaluation.

# UNITY SPEECH RECOGNITION

9

Automatic Speech Recognition – Architecture – Applying Hidden Markov Model – Feature Extraction: Mfcc Vectors – Computing Acoustic Likelihoods – Search And Decoding – Embedded Training – Multipass Decoding: N-best Lists And Lattices – A\*('stack') Decoding – Context-dependent Acoustic Models: Triphones – discriminative Training – Speech Recognition By Humans.

# TOTAL:45 PERIODS

#### **TEXT BOOK:**

- Daniel Jurafsky and James H.Martin, "Speech and Language Processing: An Introduction to Natural Language Processing, Computational Linguistics and Speech Recognition", Pearson Education, 2013.
- 2. Rabiner/Yegnararayana, "Fundamentals of Speech Recognition", Pearson India, 1st Edition, 2008.

# **REFERENCES:**

- 1. Kai-Fu Lee, "Automatic Speech Recognition", The Springer International Series in Engineering and Computer Science, 1999.
- 2. Himanshu Chaurasiya, "Soft Computing Implementation of Automatic Speech Recognition", LAP Lambert Academic Publishing, 2010.
- 3. Claudio Becchetti, Klucio PrinaRicotti, "Speech Recognition: Theory and C++ implementation", Wiley publications 2008.

- 4. Ikrami Eldirawy, Wesam Ashour, "Visual Speech Recognition", Wiley publications, 2011.
- 5. Thomas F.Quatieri, "Discrete-Time Speech Signal Processing: Principles and Practice", Pearson India, 1st Edition, 2003.

#### WEB REFERENCES:

- 1. https://www.sciencedirect.com/topics/neuroscience/speech-processing
- 2. https://nptel.ac.in/courses/117105145/

# **ONLINE RESOURCES:**

- 1. https://www.cse.iitb.ac.in/~pjyothi/cs753/index.html
- 2. https://link.springer.com/chapter/10.1007/978-3-540-49127-9\_1

#### **OUTCOMES:**

# Upon completion of the course, the student should be able to

- 1. Understand the basic concepts in for Speech Processing.(K2)
- 2. Illustrate the various approaches in modeling the speech.(K3)
- 3. Describe the terms in language Phonetic. (K2)
- 4. Illustrate the wavelet approaches of Speech.(K3)
- 5. Enumerate the basics of Speech Recognition System.(K3)
- 6. Explain the decoding aspects of Speech Processing and Recognition. (K2)

# CO-PO. PSO MAPPING:

	P01	PO2	PO3	PO4	PO5	P06	P07	P08	PO9	PO10	P011	PO12	PSO1	PSO2
CO1	3	3	3	-	-	-	-	-	2	3	-	-	3	2
CO2	3	2	3	2	2	-	-	-	2	3	2	-	2	3
CO3	2	1	3	-	-	-	-	-	-	-	-	-	2	2
CO4	3	3	3	2	2	1	1	1	2	2	2	-	3	2
CO5	3	2	2	1	-	-	1	-	2	2	1	-	2	3
CO6	2	1	2	1	-	-	-	-	1	-	1	-	2	2

20CSEL806	COGNITIVE SCIENCE	L	Т	Р	С
SDG NO. 4	COGNITIVE SCIENCE	3	0	0	3

# **OBJECTIVES:**

- To learn about theories, methods and discoveries in cognitive science, the historical context and the philosophical roots that allowed the rising of this multidisciplinary field of studies.
- To help students develop general scientific thinking and study skills that will be an important requirement for all the master courses
- To help students understand cognitive science application to real world artefacts.
- To help students to develop a critical approach to scientific research and literature

# UNIT I INTRODUCTION TO COGNITIVE SCIENCE, PSYCHOLOGY, NERVOUS SYSTEM AND BRAIN

9

Introduction to the study of cognitive sciences. A brief history of cognitive science. Methodological concerns in philosophy, artificial intelligence and psychology. Structure and constituents of the brain; Brief history of neuroscience; Mathematical models; Looking at brain signals.

# UNIT II BRAIN AND SENSORY MOTOR INFORMATION, REPRESENTATION OF SENSORY INFORMATION FROM SENSATION TO COGNITION AND ROOTS OF COGNITIVE SCIENCE

9

Processing of sensory information in the brain; Neural Network Models; Processing of sensory information in the brain; motor and sensory areas; Brain Imaging, fMRI, MEG, PET, EEG, Multisensory integration in cortex; information fusion; from sensation to cognition, cybernetics; From physics to meaning; Analog vs. Digital: Code duality

#### UNIT III LANGUAGE AND EMBODIMENT

9

What is language?; Linguistic knowledge: Syntax, semantics, (and pragmatics); Generative linguistics; Brain and language; Language disorders; Lateralization; The great past tense debate. Cognitivist and emergent standpoints; Arobotic perspective

# UNIT IV AFFORDANCE IN BIOLOGICAL AND ARTIFICIAL SYSTEM AND COGNITIVE DEVELOPMENT, ATTENTION 9

Affordances, direct perception, Ecological Psychology, affordance learning in robotics, Development, child and robotic development, Attention and related concepts; Human visual attention; Computational models of attention; Applications of computational models of attention.

# UNIT V LEARNING -MEMORY AND REASONING

9

Categories and concepts; Concept learning; Logic; Machine learning, Constructing memories; Explicit vs. implicit memory; Information processing (three-boxes) model of memory; Sensory memory; Short term memory; Long term memory, Rationality; Bounded rationality; Prospect theory; Heuristics and biases; Reasoning in computers

**TOTAL: 45 PERIODS** 

# **TEXT BOOKS:**

- 1. Gardner, The Mind's New Science, Gardner, Howard E, "The mind's new science: A history of the cognitive revolution", Basic books, 2008.
- 2. José Luis Bermúdez, "Cognitive Science: An Introduction to the Science of the Mind", Cambridge University Press, New York, 2014.

# **REFERENCES:**

- 1. Michael I Posner, "The Foundations of Cognitive Science", MIT Press, Prentice October 1993
- 2. José Luis Bermúdez, "Cognitive Science: An Introduction to the Science of the Mind", Cambridge University Press, August 2010.
- 3. Gilbert Ryle, "The Concept of Mind", Cambridge University Press, 2003.
- 4. Pranjali Deshpande, Soudamini Patil, "Evolution of the Brain and Intelligence", Cambridge University Press, 2003.
- 5. Miller, Earl K., and Jonathan D. Cohen. "An Integrative Theory of Prefrontal Cortex Function." Annu Rev Neurosci 24 (2001): 167-202.
- 6. Bermudez Wallace, Mark T., and Barry E. Stein. "Sensory organization of the superior colliculus in cat and monkey." Progress in brain research 112 (1996): 301-311.

#### WEB REFERENCES:

1. https://onlinecourses.nptel.ac.in/noc21\_hs105/preview

2. https://onlinecourses.nptel.ac.in/noc20\_hs29/preview

# **ONLINE RESOURCES:**

- 1. https://en.wikipedia.org/wiki/Cognitive\_science
- 2. https://plato.stanford.edu/entries/cognitive-science/
- 3. https://cognitivesciencesociety.org/
- 4. https://www.forcepoint.com/cyber-edu/cognitive-science

#### **OUTCOMES:**

# On Successful completion of the course, students will be able to:

- 1. Compare and contrast different philosophical views on the nature of mind.(K3)
- 2. Apply basic Artificial Intelligence techniques to solve some simple problems.(K3)
- 3. Interpret findings from cognitive psychology and cognitive neuroscience.(K3)
- 4. Discuss social, evolutionary, and other ecological aspects of cognition.(K2)
- 5. Promote cognitive science.(K1)
- 6. Understand the concept of memory.(K1)

# **CO-PO, PSO MAPPING:**

	P01	PO2	PO3	P04	PO5	P06	P07	P08	PO9	PO10	PO11	PO12	PSO1	PSO2
CO1	2	1	1	1	1	2	1	1	-	2	1	2	2	2
CO2	3	1	1	2	-	1	2	-	1	-	2	2	2	1
CO3	2	1	3	1	-	2	1	2	-	2	2	2	2	1
CO4	3	1	2	2	2	1	-	1	1	-	2	1	3	2
CO5	2	1	3	1	2	2	1	-	2	3	2	2	3	2
CO6	3	1	3	1	2	2	1	-	2	3	2	2	3	2

20CSEL807	COMPUTER VISION	L	Т	Р	С
SDG NO. 4 & 9	COMPOTER VISION	3	0	0	3

# **OBJECTIVES:**

- To review image processing techniques for Computer Vision
- To understand shape and region analysis
- To understand Hough Transform and its applications to detect lines, circles, ellipses
- To understand three-dimensional Image Analysis & Motion Analysis techniques

#### UNIT I IMAGE PROCESSING FOUNDATIONS

9

Review of Image Processing Techniques – Classical Filtering Operations – Thresholding Techniques – Edge Detection Techniques – Corner and Interest Point Detection – Mathematical Morphology – Texture.

# UNIT II SHAPES AND REGIONS

9

Binary Shape Analysis – Connectedness – Object Labeling and Counting – Size Filtering – Distance Functions – Skeletons and Thinning – Deformable Shape Analysis – Boundary Tracking Procedures – Active Contours – Shape Models And Shape Recognition – Centroidal Profiles – Handling Occlusion – Boundary Length Measures – Boundary Descriptors – Chain Codes – Fourier Descriptors – Region Descriptors – Moments.

#### UNIT III HOUGH TRANSFORM

9

Line Detection – Hough Transform (HT) for Line Detection – Foot-of-normal Method – Line Localization – Line Fitting – Ransac for Straight Line Detection – HT Based Circular Object Detection – Accurate Center Location – Speed Problem – Ellipse Detection – Case Study: Human Iris Location – Hole Detection – Generalized Hough Transform (GHT) – Spatial Matched Filtering – GHT for Ellipse Detection – Object Location – GHT for Feature Collation.

# **UNIT IV 3D VISION AND MOTION**

9

Methods for 3D Vision – Projection Schemes – Shape from Shading – Photometric Stereo – Shape from Texture – Shape from Focus – Active Range Finding – Surface Representations – Point-based Representation – Volumetric Representations – 3D Object Recognition – 3D Reconstruction – Introduction to Motion – Triangulation – Bundle Adjustment – Translational Alignment – Parametric Motion – Spline-based Motion – Optical Flow – Layered Motion.

9

# UNITY APPLICATIONS

Application: Photo Album – Face Detection – Face Recognition – Eigen Faces – Active Appearance And 3D Shape Models of Faces Application: Surveillance – Foreground - Background Separation – Particle Filters – Chamfer Matching - Tracking - and Occlusion – Combining Views From Multiple Cameras – Human Gait Analysis Application - In-vehicle Vision System - Locating Roadway – Road Markings – Identifying Road Signs – Locating Pedestrians.

#### **TOTAL: 45 PERIODS**

# TEXT BOOK:

- 1. E. R. Davies, "Computer & Machine Vision", Fourth Edition, Academic Press, 2017.
- 2. R. Szeliski, "Computer Vision: Algorithms and Applications", Springer 2011.

#### REFERENCES:

- 1. D. L. Baggio et al., "Mastering OpenCV with Practical Computer Vision Projects", Packt Publishing, 2012.
- 2. Jan Erik Solem, "Programming Computer Vision with Python: Tools and algorithms for analyzing images", O'Reilly Media, 2012.
- 3. Mark Nixon and Alberto S. Aquado, "Feature Extraction & Image Processing for Computer Vision", Third Edition, Academic Press, 2012.
- 4. Simon J. D. Prince, "Computer Vision: Models, Learning and Inference", Cambridge University Press, 2012.
- 5. David Forsyth and Jean Ponce," Computer Vision: A Modern Approach", Second Edition, Pearson, 2011

#### WEB REFERENCES:

- 1. https://nptel.ac.in/courses/106105216/
- 2. https://nptel.ac.in/courses/106105032/
- 3. https://swayam.gov.in/nd1\_noc19\_cs58/preview
- 4. http://www.cse.iitd.ernet.in/~suban/vision/index.html
- 5. http://www.cse.iitm.ac.in/~vplab/courses/CV\_DIP/PDF/INTRO\_CV.pdf

# **ONLINE RESOURCES:**

- 1. https://youtu.be/715uLCHt4jE
- 2. https://www.coursera.org/lecture/deep-learning-in-computer-vision/introduction-to-video-analysis-alApg
- 3. https://www.coursera.org/lecture/introduction-computer-vision-watson-opency/applications-of-computer-vision-EEDvi
- 4. https://www.analyticsvidhya.com/blog/2020/01/computer-vision-learning-path-2020/

#### **OUTCOMES:**

# Upon completion of the course, the student should be able to

- 1. Implement fundamental image processing techniques required for computer vision.(K3)
- 2. Perform shape analysis, Implement boundary tracking techniques & Apply chain codes and other region descriptors. (K3)
- 3. Apply Hough Transform for line, circle, and ellipse detections. (K3)
- 4. Apply 3D vision techniques.(K3)
- 5. Design of a computer vision system for identification and recognition of objects.(K4)
- 6. Implement motion related techniques & Develop applications using computer vision techniques.(K3)

# CO-PO, PSO MAPPING:

	P01	P02	PO3	P04	P05	P06	P07	P08	PO9	PO10	PO11	PO12	PSO1	PSO2
CO1	3	3	3	3	3	2	1	1	1	2	2	3	3	3
CO2	3	3	3	3	3	-	-	-	-	-	-	-	2	2
CO3	3	3	3	3	3	-	-	-	-	-	-	-	2	2
CO4	3	3	3	3	3	2	2	2	2	2	1	3	2	2
CO5	3	3	3	3	3	3	3	2	2	2	2	3	3	3
CO6	3	3	3	3	3	3	3	2	2	2	2	3	3	3

# PROFESSIONAL ELECTIVES - IV

20CSEL808	SCIENTIFIC VISUALIZATION	L	Т	Р	С	
SDG NO. 4	TECHNIQUES	3	0	0	3	

# **OBJECTIVES:**

- To understand the various types of Data
- To apply and evaluate the principles of Data Visualization.
- To acquire skills to apply Visualization Techniques to a problem and its associated dataset.
- To apply structured approach to create effective visualizations thereby building visualization dashboard to support decision making.



#### UNIT I INTRODUCTION TO DATA VISUALIZATION

9

Overview of Data Visualization - Data Abstraction - Analysis: Four Levels for Validation- Task Abstraction - Analysis: Four Levels for Validation.

# UNIT II VISUALIZATION TECHNIQUES

9

Scalar and Point Techniques Color Maps Contouring Height Plots - Vector Visualization Techniques - Vector Properties - Vector Glyphs - Vector Color Coding-Stream Objects.

#### UNIT III VISUAL ANALYTICS

9

Visual Variables - Networks and Trees - Map Color and Other Channels-Manipulate View - Arrange Tables - Geo Spatial data - Reduce Items and Attributes.

# UNIT IV VISUALIZATION TOOLS AND TECHNIQUES

9

Introduction to Data Visualization Tools- Tableau - Visualization Using R-Time- Series Data Visualization - Text Data Visualization - Multivariate Data Visualization and Case Studies.

# UNIT V VISUALIZATION DASHBOARD CREATIONS

9

Dashboard Creation Using Visualization Tools for the Use Cases: Finance-Marketing-Insurance Healthcare-Service and Support- Human Resources - Management-Procurement-IT

# **TOTAL: 45 PERIODS**

#### **TEXT BOOKS:**

- 1. Tamara Munzer, "Visualization Analysis and Design" (AK Peters Visualization Series), CRC Press 2014.
- Alexandru Telea, "Data Visualization Principles and Practice", CRC Press 2014.

# **REFERENCES:**

- Brodlie, K.W., Carpenter, L.A., Earnshaw, R.A., Gallop, J.R., Hubbold, R.J., Mumford, A.M., Osland, C.D., Quarendon, P, "Scientific Visualization", Springer, 1992.
- 2. Foley, Van Dam, Feiner and Hughes, "Computer Graphics Principles & practice", second edition in C, Pearson Education, July 2013.
- Helen Wright , "Introduction to Scientific Visualization Paperback Illustrated", Springer, 29 November 2006
- 4. N.M Patrikalakis, Scientific Visualization of Physical Phenomena, Springer-Verlag.

5. Claus O. Wilke, Fundamentals of Data Visualization: A Primer on Making Informative and Compelling Figures, March 2019, Oreilly.

# WEB REFERENCES:

- 1. https://www.coursera.org/lecture/data-visualization-science-communication/introduction-to-scientific-visualization-vniPb
- 2. https://www.edx.org/course/data-science-visualization

#### ONLINE RESOURCES:

- 1. https://web.cse.ohio-state.edu/~crawfis.3/cis694L/index.html.
- https://engineering.purdue.edu/online/courses/introductionscientific-isualization
- 3. https://www.heavy.ai/technical-glossary/scientific-visualization

# **OUTCOMES:**

# Upon completion of the course, the student should be able to

- 1 Identify the different data types, attributes, identify and create various Visualizations for geospatial and table data.(K1)
- 2 Interpret the categorical, quantitative and text data. (K3)
- 3 Illustrate the integration of Visualization tools with Hadoop. (K3)
- 4 Design visualization dashboard to support the decision-making on large scale data. (K3)
- Match the knowledge gained with the industries latest technologies and ability to create and interpret plots using R/Python. (K3)
- 6 Understand the characteristics and methods that are needed for the visualization of geospatial data. (K2)

# CO-PO, PSO MAPPING:

	P01	PO2	PO3	P04	PO5	PO6	P07	PO8	PO9	PO10	P011	PO12	PSO1	PSO2
CO1	3	3	3	3	1	2	1	-	1	-	3	1	1	2
CO2	3	3	3	3	2	2	2	1	1	-	3	2	1	2
CO3	3	3	3	3	3	2	2	1	3	1	3	2	-	2
CO4	3	3	3	3	3	2	2	1	3	1	3	1	-	2
CO5	3	3	3	3	1	1	2	2	-	-	3	3	1	3
C06	3	3	3	-	2	-	-	-	-	-	-	-	1	1

20CSEL809	GAME PROGRAMMING	L	Т	Р	С
SDG NO. 4	GAME PROGRAMMING	3	0	0	3

# **OBJECTIVES:**

- To Understand the concepts of Game design and development
- To Learn the processes, mechanics and issues in Game Design
- To be exposed to the Core architectures of Game Programming
- To know about Game programming platforms, frame works and engines

# UNIT I 3D GRAPHICS FOR GAME PROGRAMMING

9

3D Transformations, Quaternions, 3D Modeling and Rendering - Ray Tracing - Shader Models - Lighting - Color - Texturing - Camera and Projections - Culling and Clipping - Character Animation - Physics - Based Simulation - Scene Graphs.

# UNIT II GAME ENGINE DESIGN

9

Game Engine Architecture - Engine Support Systems - Resources and File Systems - Game Loop and Real-time Simulation - Human Interface Devices - Collision and Rigid Body Dynamics - Game Profiling.

# UNIT III GAME PROGRAMMING APPLICATION

9

Application Layer - Game Logic - Game Views - Managing Memory - Controlling the Main Loop - Loading and Caching Game Data - User Interface Management - Game Event Management.

# UNIT IV GAMING PLATFORMS AND FRAMEWORKS

9

2D and 3D Game Development Using Flash - DirectX - Java - Python - Game Engines - Unity - DX Studio.

# UNITY GAME DEVELOPMENT

9

Developing 2D and 3D Interactive Games Using DirectX or Python – Isometric and Tile Based Games - Puzzle Games - Single Player Games - Multi-Player Games.

TOTAL: 45 PERIODS.

#### TEXT BOOKS:

- 1. Mike Mc Shaffrfy and David Graham, "Game Coding Complete", Fourth Edition, Cengage Learning, PTR, 2012.
- 2. Jason Gregory, "Game Engine Architecture", CRC Press / A K Peters, 2009.

#### REFERENCES:

- 1. Eric Lengyel, "Mathematics for 3D Game Programming and Computer Graphics", 3rd Edition, Course Technology PTR, 2011.
- 2. David H. Eberly, "3D Game Engine Design A Practical Approach to Real-Time Computer Graphics", Second Edition, Morgan Kaufmann, 2006.
- 3. Ernest Adams and Andrew Rollings, "Fundamentals of Game Design", 2nd Edition, Prentice Hall / New Riders, 2009.
- 4. Jesse Schell, "The Art of Game Design: A book of lenses", First Edition, CRC Press, 2008.
- 5. Rod Afshar, Cliff Jones, Duke Banerjee, "Advergaming Developer's Guide: Using Macromedia Flash MX 2004 and Director MX (Game Development Series)", Charles River Media, Feb, 2004.

# **ONLINE RESOURCES:**

1. https://www.youtube.com/watch?v=GfwpRU0cT10

# **OUTCOMES:**

# Upon completion of the course, the student should be able to

- 1 Understand the concepts of Game design and development (K2).
- 2 Design the processes and use mechanics for game development (K3).
- 3 Study the Core architectures of Game Programming (K1).
- 4 Implement Game programming platforms, frameworks and engines (K3).
- 5 Develop Interactive Games (K3).
- 6 Apply design and development principles in the construction of twodimensional (2D) and Three-dimensional (3D) computer and mobile games(K3).

# CO - PO, PSO MAPPING:

	P01	PO2	PO3	PO4	PO5	P06	P07	PO8	PO9	PO10	PO11	PO12	PSO1	PSO2
CO1	3	2	3	1	3	-	-	-	1	2	-	1	2	2
CO2	2	3	3	2	1	3	-	1	3	1	1	2	3	3
CO3	3	-	2	2	-	3	-	1	2	1	1	2	1	1
CO4	2	1	1	1	3	3	1	2	1	1	1	1	2	1
CO5	2	1	3	1	3	3	1	2	1	1	1	1	2	1
CO6	2	1	3	-	3	-	-	1	1	1	2	1	1	1

20ITEL802	VIRTUAL AND AUGMENTED REALITY	L	Т	Р	С
SDG NO. 4 & 9	VIRTUAL AND AUGMENTED REALITY	3	0	0	3

# **OBJECTIVES:**

- To introduce Virtual Reality, Input and Output devices
- To acquire knowledge on Computing architectures and modelling
- To explore VR programming and human factors
- To learn various application of Virtual and Augmented reality

# UNIT I INTRODUCTION TO VIRTUAL REALITY AND INPUT AND OUTPUT DEVICES

9

Introduction - The Three I's of Virtual Reality - A Short History of Early Virtual Reality - Early Commercial VR Technology - VR becomes an Industry - The Five Classic Components of a VR System. Input Devices - Three-Dimensional Position Trackers - Tracker Performance Parameters - Ultrasonic Trackers - Optical Trackers - Navigation and Manipulation Interfaces - Gesture Interfaces - Output Devices - Graphics Displays - Large - Volume Displays - Sound Displays.

# UNIT II COMPUTING ARCHITECTURES AND MODELING OF VR SYSTEM

9

Computing Architectures for VR - The Rendering Pipeline - The Graphics Rendering Pipeline - The Haptics Rendering Pipeline - PC Graphics Architecture - PC Graphics Accelerators - Graphics Benchmarks - Distributed VR Architectures - Multipipeline Synchronization - Colocated Rendering Pipelines - Modeling - Geometric Modeling - Kinematics Modeling - Physical and Behavior Modeling.

# UNIT III VR PROGRAMMING AND HUMAN FACTORS

9

Toolkits and Scene Graphs - World Tool Kit - Model Geometry and Appearance - The WTK Scene Graph - Sensors and Action Functions - WTK Networking - Java 3D - Model Geometry and Appearance - Java 3D Scene Graph - Sensors and Behaviors - Java 3D Networking - WTK and Java 3D Performance Comparison Methodology and Terminology - User Performance Studies - VR Health and Safety Issues - VR and Society.

# UNIT IV APPLICATIONS OF VR

q

Medical Applications of VR - Virtual Anatomy - Triage and Diagnostic - Surgery - VR in Education - VR and the Arts - Entertainment Applications of VR -

Military VR Applications - Army Use of VR - VR Applications in the Navy - Air Force use of VR - Applications of VR in Robotics - Robot programming - Robot Teleoperation.

# UNITY AUGMENTED REALITY

9

Augmented Reality - An overview - Introduction - History - Augmented Reality Technologies - Computer Vision Methods in AR - AR Devices - AR Interfaces - AR Systems - Visualization Techniques for Augmented Reality - Data Integration - Depth Perception - Augmenting Pictorial Depth Cues - Occlusion Handling - Image Based X-ray Visualization - Scene Manipulation - Rearranging Real World Objects - Space - Distorting Visualization - AR in Healthcare.

**TOTAL: 45 PERIODS** 

#### **TEXT BOOKS:**

- 1. Grigore C. Burdea, Philippe Coiffet, "Virtual Reality Technology", Wiley, Second Edition, 2006
- 2. BorkoFurht, "Handbook of Augmented Reality", Springer, 2011.

#### REFERENCE:

1. Sherman, William R & Craig, Alan B, "Understanding Virtual Reality", Elsevier India Private Limited, Noida, 2008.

# WEB REFERENCE:

 http://www.cs.upc.edu/~virtual/RVA/CourseSlides/03.%20VR% 20Input%20H

#### **OUTCOMES:**

# Upon completion of the course, the student should be able to

- 1. Summarize the basics of virtual reality and IO devices. (K2)
- $2. \quad Associate the computing architectures and rendering pipelines used. (K2)\\$
- 3. Demonstrate the virtual reality system using various toolkits and scene graphs. (K3)
- 4. Infer various applications of virtual reality systems. (K2)
- 5. Summarize the basics of augmented reality, IO devices and visualization techniques. (K2)
- 6. Construct augmented reality applications for various real time problems. (K3)

# CO-PO, PSO MAPPING:

	P01	PO2	PO3	P04	PO5	P06	P07	PO8	PO9	PO10	P011	PO12	PSO1	PSO2
CO1	2	1	-	-	-	-	-	-	-	-	-	1	-	1
CO2	2	1		-	-	-	-	-	-	-	-	1	-	1
CO3	3	2	1	-	1	-	-	1	-	1	1	1	2	1
CO4	2	1	-	-	-	-	-	-	-	-	-	1	-	1
CO5	2	1	-	-	-	-	-	-	-	-	-	1	-	1
CO6	3	2	1	-	1	-	-	1	-	1	1	1	2	1

# **PROFESSIONAL ELECTIVES - IV**

20HSMG801	PROFESSIONAL ETHICS AND VALUES	L	Т	Р	С
SDG NO. 3,4,5,8,10,	PROFESSIONAL ETHICS AND VALUES	3	n	n	3
13,14,15,16		3	U	U	3

# **OBJECTIVES:**

# The objectives of this course are to provide students of engineering with:

- An understanding of their duties and responsibilities as professionals through gaining knowledge of the philosophies of ethics, professional practice, and world culture.
- Basic knowledge to make informed ethical decisions when confronted with problems in the working environment.
- Improved awareness of potential ethical issues within an engineering context.
- Team skills through working in teams on assignments and in-class assignments.
- Subjective analytical skills through investigation and evaluation of ethical problems in engineering settings using accepted tests for moral problem solving.
- An understanding of how societal morals vary with culture and its influence on ethical thought and action.
- Improved communications skills with regard to ethical and professional issues in engineering.
- Know some of the classic cases as well as contemporary issues in engineering ethics.

#### UNIT I HUMAN VALUES

Morals, Values, and Ethics – Integrity –Trustworthiness – Work Ethics – Service-Learning – Civic Virtue – Respect for others – Living Peacefully – Caring – Sharing – Honesty –Courage – Value Time – Co-operation – Commitment – Empathy – Self-confidence – Spirituality- Character.

# UNIT II PRINCIPLES FOR HARMONY

Truthfulness – Customs and Traditions -Value Education – Human Dignity – Human Rights – Fundamental Duties – Aspirations and Harmony (I, We & Nature) – Gender Bias – Emotional Intelligence – Salovey – Mayer Model – Emotional Competencies – Conscientiousness.

#### UNIT III ENGINEERING ETHICS AND SOCIAL EXPERIMENTATION

History of Ethics – Need of Engineering Ethics – Senses of Engineering Ethics-Profession and Professionalism – Self Interest – Moral Autonomy – Utilitarianism – Virtue Theory – Uses of Ethical Theories – Deontology-Types of Inquiry – Kohlberg's Theory – Gilligan's Argument – Heinz's Dilemma – Comparison with Standard Experiments – Learning from the Past – Engineers as Managers – Consultants and Leaders – Balanced Outlook on Law – Role of Codes – Codes and Experimental Nature of Engineering.

#### UNIT IV ENGINEERS' RESPONSIBILITIES TOWARDS SAFETY AND RISK

The concept of Safety – Safety and Risk – Types of Risks – Voluntary v/sInvoluntary Risk – Consequences – Risk Assessment –Accountability – Liability – Reversible Effects – Threshold Levels of Risk – Delayed v/sImmediate Risk – Safety and the Engineer – Designing for Safety – Risk-Benefit Analysis-Accidents.

# UNIT V ENGINEERS' DUTIES AND RIGHTS

Concept of Duty – Professional Duties – Collegiality – Techniques for Achieving Collegiality – Senses of Loyalty – Consensus and Controversy – Professional and Individual Rights – Confidential and Proprietary Information – Conflict of Interest-Ethical egoism – Collective Bargaining – Confidentiality – Gifts and Bribes – Problem solving-Occupational Crimes- Industrial Espionage- Price Fixing-Whistle Blowing.

# UNITVI GLOBAL ISSUES

Globalization and MNCs – Cross Culture Issues – Business Ethics – Media Ethics – Environmental Ethics – Endangering Lives – Bio Ethics – Computer Ethics –

War Ethics - Research Ethics - Intellectual Property Rights.

# **TEXT BOOKS:**

- 1. M.Govindarajan, S.Natarajan and V.S.SenthilKumar, "Engineering Ethics & Human Values", PHI Learning Pvt. Ltd., 2009.
- 2. Mike W. Martin and Roland Schinzinger, "Ethics in Engineering", Tata McGraw-Hill 2003

# REFERENCE BOOKS:

- 1. Sekhar, R.C., "Ethical Choices in Business Response Books", New Delhi, Sage Publications, 1997.
- 2. Kitson, Alan and Campebell, Robert, "The Ethical Organisation", Great Britain Macmillan Press Ltd., 1996.
- 3. Pinkus, Rosa Lyun B., Larry J Shulman, Norman Phummon, Harvey Wolfe, "Engineering Ethics", New York, Cambridge Uty., Press, 1997.
- 4. R. Subramaniam, "Professional Ethics", Oxford Publications, New Delhi.
- 5. Mike W. Martin and Roland Schinzinger, "Ethics in Engineering", Tata McGraw-Hill 2003.
- 6. Prof.A.R.Aryasri, Dharanikota Suyodhana, "Professional Ethics and Morals" Maruthi Publications.
- 7. Harris, Pritchard, and Rabins, "Engineering Ethics", Cengage Learning, New Delhi.
- 8. S. B. Gogate, "Human Values & Professional Ethics", Vikas Publishing House Pvt. Ltd., Noida.
- 9. A. Alavudeen, R.Kalil Rahman and M. Jayakumaran, "Professional Ethics and Human Values", University Science Press.
- 10. Prof.D.R.Kiran, "Professional Ethics and Human Values" Tata McGraw-Hill 2013.
- 11. Jayshree Suresh and B. S. Raghavan, "Human Values and Professional Ethics", S.Chand Publications.

#### WEB RESOURCES:

- 1. Ethos Education provides a concise guide on developing a code of ethics for primary and secondary schools.
- 2. The Ethics Resource Center has a toolkit available for use. When used for commercial purposes, a nominal license fee is required.
- 3. Creating A Code Of Ethics for Your Organization, with many suggested books, by Chris MacDonald
- 4. The Deloitte Center for Corporate Governance offers a variety of resources for those who are active in governance, including a variety of

resources and a set of suggested guidelines for writing a code of ethics or a code of conduct.

#### **MOOC REFERENCES:**

- 1. https://www.udemy.com/course/worlplace-ethics-and-attitude/
- 2. https://www.udemy.com/course/business-ethics-how-to-create-an-ethical-organization/
- 3. https://nptel.ac.in/courses/110/105/110105097/Ethics in Engineering Practice
- 4. https://nptel.ac.in/courses/109/104/109104068/Human Values
- 5. https://www.coursera.org/learn/ethics-technology-engineering
- 6. https://www.classcentral.com/course/ethics-technology-engineering-10485

#### OUTCOMES:

# Upon completion of the corse, the students will be able to

- 1. Classify between ethical and non-ethical situations. (K2)
- 2. Discuss and practice moral judgment in conditions of dilemma. (K2)
- 3. Explain and relate the code of ethics to social experimentation and real world scenarios. (K2)
- 4. Describe risk and safety measures in various engineering fields. (K2)
- 5. Explain the impact of engineering solutions in a global/societal / professional context. (K2)

#### CO-PO MAPPING:

	P01	PO2	PO3	PO4	PO5	PO6	P07	PO8	PO9	PO10	PO11	PO12
CO1	2	2	3	2	2	3	3	3	3	3	1	3
CO2	2	3	2	2	2	3	3	3	3	3	2	3
CO3	3	2	3	2	2	3	3	3	3	3	1	3
CO4	3	3	3	3	3	3	3	3	3	3	3	3
CO5	2	2	2	2	2	3	3	3	3	3	1	3

# Imagine the Future and Make it happen!



































































Together let's build a better world where there is NO POVERTY and ZERO HUNGER.

We have GOOD HEALTH AND WELL BEING QUALITY EDUCATION and full GENDER EQUALITY everywhere.

There is **CLEAN WATER AND SANITATION** for everyone. **AFFORDABLE AND CLEAN ENERGY** 

which will help to create DECENT WORK AND ECONOMIC GROWTH. Our prosperity shall be fuelled

by investments in INDUSTRY, INNOVATION AND INFRASTRUCTURE that will help us to

REDUCE INEQUALITIES by all means. We will live in SUSTAINABLE CITIES AND COMMUNITIES.

RESPONSIBLE CONSUMPTION AND PRODUCTION will help in healing our planet.

CLIMATE ACTION will reduce global warming and we will have abundant,

flourishing LIFE BELOW WATER, rich and diverse LIFE ON LAND.

We will enjoy PEACE AND JUSTICE through STRONG INSTITUTIONS

and will build long term PARTNERSHIPS FOR THE GOALS.



For the goals to be reached, everyone needs to do their part: governments, the private sector, civil society and People like you. Together we can...

Chairman & CEO - Sairam Institutions

We build a Better nation through Quality education.







An Autonomous Institution
Affiliated to Anna University & Approved by AICTE, New Delhi

Accredited by NBA and NAAC "A+"
ISO 9001:2015 Certified and MHRD NIRF ranked institutions

# College Campus

Sai Leo Nagar, West Tambaram, Chennai - 600 044. Ph : 044-2251 2222

# Administrative Office

"Sai Bhavan", 31B, Madley Road, T.Nagar, Chennai - 600 017, Ph : 044-4226 7777

e-mail: sairam@sairamgroup.in

www.sairamgroup.in

